

Page numbers in italics refer to gures, and those in **bold** to tables and boxes.

ABC of resuscitation 490-2 abdomen, quadrants 31 abdominal distension, enterally-fed patients 296 abdominal examination 30-3 procedure guideline 32–3 rationale 32 techniques 31-2 abdominal paracentesis 396-401 complications 401 equipment 398, 400 indications 397 preparatory investigations 397 problem solving 401 procedure guideline 399–400 abducens nerve (VI) 656 ABO blood groups 302 haematopoietic stem cell transplantation 303 incompatibilities 302, 322 Abstral 371 accessory muscles of respiration 619-20 use of 227, 227, 625

accessory nerve (XI) 656 accommodation, suitability for discharge 42 Accuhaler 708, 709

aciclovir 714 acid/base homeostasis 286 acidosis 286

actinomycin D, extravasation 771, 775 Action for Blind People 128

Action on Hearing Loss 128 Actiq 371

activated charcoal dressings 939 active transport 255

activities of daily living, assessment 14 activity, assessment 13–14

acupuncture 373-6, 374, 375 complications 376

equipment 375 indications 374 mechanisms of e ects 373-4

procedure guideline 376 record keeping 375, 375 safety aspects 374 acute kidney injury 266

acute lung injury, transfusion-related (TRALI) 321

acute normovolaemic haemodilution (ANH) 306

acute pain 361, 362 assessment 363 epidural analgesia 380, 380 management 367, 368 need for e ective control 362-3 opioid-dependent patients 363, 363 see also post-operative pain Adapt ring convex inserts 193

ADH see antidiuretic hormone adherence, medicines 687 adhesive, tissue 955

adhesive island dressings 939

adhesive skin closure strips 955 administration of medicines see medicines administration

administration sets 750, 750–2, 751 blood see blood administration sets enteral feeding 279-80

extension sets 751, 751 gravity ow 752

needleless connectors/injection caps 751,

parenteral nutrition 300, 748, 750 peripheral arterial 925

reducing risk of infection 748 solution 750

adrenaline (epinephrine) 114 blood pressure regulation 612 CPR 497

advance care planning (ACP) 403 advance decisions to refuse treatment (ADRT) 404

advanced life support (ALS) 488, 491, 492 algorithm 496

adventitious breath sounds 24 adverse drug reactions (ADRs) 676, 686 allergic reactions 684, 684, 685 predisposing factors 686

treatment of acute **685** types A and B 686

Yellow Card Scheme 680, 686 Advisory Committee on the Safety of Blood,

Ťissue and Organs (SaBTO) 310 aerosol containers, storage 682 aerosol humidi ers 442 aerosols, methods of production 708

aesthetic evidence 2 Age Concern 323

ageing eye 342 skin 333

age-related macular degeneration 343 aggression 118-21

management 119–21, **120–1** underlying causes 118–19, *119* verbal 118

agitation, at end of life 409 airborne precautions 51 airborne transmission 57 air embolism 908-9

prevention 904, 909 air-in-line detectors 753, 766

air leaks, chest drainage systems 464, 466 airway

anatomy 21, 21, 228, 229 assessment 624 basic life support 490 mucociliary escalator 228-30 obstruction, post-operative 830-1 pre-operative assessment 794 secretions see respiratory secretions

stretch receptors 621 suctioning, CPR 495 airway management 629 CPĂP **450** 

CPR 491, 491, 494-5, 499

oxygen therapy 439 post-anaesthetic recovery 827, 828, 829-30

airways, arti cial

laryngeal mask airway (LMA) 495, 495 moving and positioning patients with 222-5 problem solving 224-5

procedure guidelines 222-3, 224

obstruction 225

oropharyngeal or Guedel 494, 494-5 see also tracheostomy; ventilated patients

Alaris GH syringe pump 754 Alaris PCA pump 755

alarm systems, community pendant 42 albumin

plasma 268, 535, 795, 811 solutions, human (HAS) 308 alcohol-based handrubs 59, 78 dispensers 59

procedure guideline 63, 63 alcohol consumption 791 alcohol solutions/swabs 741, 864

aldosterone 255, 613, 641 alginate wound dressings 939 Allen test 920, 921

modi ed 527, 528, 529 allergic reactions/allergies blood transfusions 321-2

classi cation 684 drugs 684, 684, 685 intravenous drug administration 779

pre-operative assessment 791 surgical wound site **853** allodynia 361, 369

allopurinol 685 alteplase 873

alternating pressure (AP) mattresses 952 alveolar pressure 619, 619, 620

Alzheimer's disease 123 ambulatory infusion devices 755-6, 756

American Society of Anesthesiologists (ASA) physical status classication 791, **791**Ametop (topical amethocaine) 879

amikacin 540 amino acids 299

aminoglycoside antibiotics 540

amiodarone 497 amoebic dysentery 572 amphetamines 691 ampoules 719–20, 720

powder preparation, procedure guideline

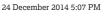
solution preparation, procedure guideline 722–3, 723

amputation 246-9 complications 248-9 levels 246, 246

positioning and management 246–9 equipment 247, *247* 

principles 246-7

The Royal Marsden Manual of Clinical Nursing Procedures: Professional Edition, Ninth Edition. Edited by Lisa Dougherty and Sara Lister © 2015 The Royal Marsden NHS Foundation Trust. Published 2015 by John Wiley & Sons, Ltd



amputation (continued) problem solving 248 procedure guideline 247-8 anabolic steroids 691, 692 anaemia 304, 624 anaerobic threshold (AT) 795 anaesthesia 813-16 care after see post-anaesthesia care unit equipment 820, *822* fasting before 804-5, 805 history of development 814 infusion pumps 755 monitoring 820, 822 pain management interventions 371 pharmacological agents 814 procedure guideline 816 see also local anaesthesia; topical anaesthesia anaesthetic history 791 anaesthetic machine 815, 820, 822 anaesthetic room 813-14 procedure guideline 816 Surgical Safety Checklist 814, *815* anaesthetist handover in PACU 827 latex allergy and 808 patient monitoring 820, 822 pre-operative assessment 794, 797 pre-operative fasting 805 anal canal 581 analgesia during anaesthesia 814 breakthrough 370, 371 buccal or sublingual 368 at end of life 409 epidural see epidural analgesia inhalation see Entonox intramuscular 368  $intrathecal\ see\ intrathecal\ analgesia$ intravenous 368 multimodal or balanced 366 oral 367-8 patient-controlled 368, 368 sputum collection 574 subcutaneous 368 transdermal 368 see also pain management analgesic ladder 366-7, 367 analgesics 368-71 adjuvant (co-analgesics) **367,** 371 mechanisms of action 361, *361* methods of delivery 367-8 non-opioid 367, 368-9 opioid see opioid analgesics anaphylactic reactions, blood transfusions 323 anger 118–21 management 119-21, 120-1 underlying causes 118-19, 119 warning signs 119 angiotensin II 613 Anglicans, care after death 410 ankle foot orthosis (AFO) 233, 234 ankle movements, active 210, 210 anorexia, management 274 antecubital fossa venous access 514, 514 vesicant drug administration 769 anthracyclines, extravasation 771, 773, 775 antibacterial eye preparations 714 antibiotic(s) appropriate use 539 -associated diarrhoea 174, 571 blood cultures prior to 536 coated urinary catheters 149 diarrhoea treatment 174 end-of-life care 407 eye preparations 714 intrathecal administration 728

sensitivity testing 511 specimen collection prior to 513 therapeutic monitoring 540-1 see also antimicrobial agents anticholinergic agents 136 anticoagulants arterial blood sampling and 528 chest drainage and 455, 457 epidural/intrathecal analgesia and 379, 387 PICC-related thrombosis 902 thromboprophylaxis 800, 854-5 see also heparin; warfarin anticonvulsants, pain management **367** antidepressants 117, **117** panic disorder/acute anxiety 115 antidiuretic hormone (ADH) 254, 613, 641 antiembolic stockings 800-4, 801 contraindications 801 measuring for 803, 804 patients with articial airway 222 post-operative use 855 procedure guideline 802–4, *804* spinal cord lesions 246 antiemetic drugs 135, **136** at end of life **409** surgical patients 814 timing of administration 275 antifungal agents 357, 714 antihistamines, antiemetic **136** anti-in ammatory drugs, ophthalmic 714 antimicrobial agents assays, blood sampling for 540–1 in hand washing preparations 59 see also antibiotic(s) antimicrobial wound dressings 939 antimotility drugs 174 antipsychotic drugs 120, **136** antipyretics 640 antiseptics handrubs 59 VAD site cleaning 864, 880 see also chlorhexidine antisiphonage valves, infusion pumps 753, 754 antispasmodics 367 antiviral eye preparations 714 anxiety 114–15 acute (panic attacks) 115, 115, 116 at end of life 408 management 114-15 peripheral cannulation 881, 885 venepuncture 517–18, **522** aortic valve 487 aperients 177 aphasia 124, 125, **125–6** apheresis, donor 306 apical heart rate, assessment 602, 603 apical impulse, inspection 27, 29 apneustic breathing 658 apnoea 626 epidural analgesia **384**Appeel adhesive remover **193**aprons, disposable 60, 79 procedure guideline 66, 66 source isolation 85 aqueous humour 341 arachis oil enema 178, 181 arachnoiditis 547 arachnoid mater 376, 377, 542 arginine 280 argyria 149 arm see upper limb arnica 890 arousal 653-5 assessment 655, 661 arrhythmias 600-1 cardiac arrest 487 complicating CVC insertion 908 complicating tracheal suctioning 479

pulse assessment 604 pulse oximetry and 626 sinus 600 arterial blood gases (ABG) 531, 626, 629 blood sampling for 527–33 arterial cannula 528, 529, 532–3, *533*, 919 arterial puncture 528-31, 529 complications 533 contraindications 527-8 equipment 529 indications 527 patient preparation 528-9 post-procedure care 533 procedure guidelines 530–3, 533 risk management 529 **CPR 500** oxygen-treated patients 437 arterial blood sampling 527-33 complications 533 contraindications 527-8 equipment 529 indications 527 patient preparation 528-9 post-procedure care 533 procedure guidelines 530–3, *533* risk management 529 arterial cannulas 918-25 blood pressure measurement 613 blood pressure measurement of 3 blood sampling from 528, 529, 919 procedure guideline 532–3, 533 choice of artery 920 complications **924**, 924–5 indications 919 arterial assessment prior to 920, 921 procedure guideline 921–2, 922 ongoing care 923 problem solving 924 removal, procedure guideline 923–4 safety issues 920, **920** arterial pressure monitoring 613, 919–20 waveforms 919, *919* arterial puncture 528-31, 529 competencies 529 inadvertent 524, 890, **908** post-procedure care 531, 533 procedure guideline 530-1 vs arterial cannulation 528, 919 arterial spasm 924 arterial blood gas sampling 532 arterial puncture 528, 531 intra-arterial drug administration 728 arteries anatomy 527, 863, 919 distinction from veins 515 pulse points 597-8, 599 selection for access 527, 920 arteriovenous stulas, blood pressure measurement 613 arthropods 55 arti cial eye *see* eye(s), arti cial art therapy 372 ascites 396-401 abdominal paracentesis 396, 398 assessment 398 causes and pathogenesis 397 management 398-401 symptoms 397 ascorbic acid (vitamin C) **644,** 937 asepsis, surgical 816–17, 819–20 aseptic non-touch technique (ANTT) 78, 78 changing wound dressings 851 aseptic technique 78-80 examples 78 procedure guideline 78-80 aspiration complicating enteral tube feeding 295

pain management 367

bind 968



during eating 277, 278	identi cation 510	biochemistry, blood 534, 535
general anaesthesia-related risks 804–5, <b>805</b>	medically signi cant 54	nutritional status 268
patients on CPAP <b>451</b> aspirin 367, <b>644, 810</b>	shapes and arrangements 53 specimen handling 514	pre-operative <b>794–5, 811</b> bio-electrical impedance analysis (BIA) 268
assessment, nursing 10–34	wound colonization 941	biofeedback 179
communication ability/needs <b>13,</b> 106	bacterial(-viral) lters	bio lms 149, 353, 869
comprehensive 12	CPAP 448, 448	biohazard labels 513, 516
de nition 10	Entonox equipment 393	biopsy, liver 583–5
documentation 18, 18–19	epidural/intrathecal 381 bacterial infections 52	Biot's breathing 626
at end of life 408 focused <b>12</b>	serology 511	bisacodyl <b>178,</b> 178–9, 184 bisphosphonates <b>367</b>
interviews 11	transfusion-transmitted 320, 321	black and minority ethnic (BME) groups 104
methods 11, 19	bacteriuria 566, 641	see also cultural beliefs/issues
mini 12	catheterized patients 566	bladder
observation 19	signi cant 641	anatomy and physiology 139
ongoing <b>12,</b> 18 physical examination 19–34	bag and mask ventilation 491, 491, 493–4, 494, 499	cancer 170 neuropathic/neurogenic 170, 853
pre-operative <i>see</i> pre-operative assessment	Baha'i faith <b>410,</b> 421	perforation, complicating paracentesis 401
principles 10, <b>10, 18</b>	Bair Hugger blankets 832	post-operative distension 831
process 13, <b>13–16</b>	balance 350	bladder irrigation 160–5
psychological well-being 106, <i>106</i>	balloon catheters see Foley catheters	equipment 160–2, 162
self- 13	barbiturates 691, 692	uid 162 indications 160
structure 10–11, <b>19</b> tools 12–13	bar codes 312 baroreceptors 613, 620, <i>621</i>	problem solving <b>164</b>
types 12	barrel chest 23	procedure guidelines 162–3, 164
Association of Anaesthetists of Great Britain	barrier nursing 51	recording chart 165, <i>165</i>
and Ireland 797	reverse 51	bleeding/haemorrhage
asthma, peak expiratory ow 630–1, 633–4	see also protective isolation; source isolation	abdominal paracentesis 401
asystole 487, 490, 497 ataxic breathing <b>658</b>	basic life support (BLS) 488, 490–2 algorithm 490	arterial blood sampling-related 533 arterial cannulation-related 925
atelectasis 440, 447	method (ABC) 490–2, 491, 492	colonoscopy 582
athletes, heart rate 600	basilic vein	CVAD-related 909, 910
athlete's foot 334	midline catheter insertion 890	uid homeostasis 255
atmospheric pressure 432	peripheral cannulation 863, 863, 876	gastroscopy 581
atrial brillation 601, 611	PICC insertion 893–4, 894	laparoscopic surgery 817
blood pressure measurement 613 atrial natriuretic peptide (ANP) 612	venepuncture <i>514</i> , 515 basins, hand wash 59	liver biopsy 585 lumbar puncture-related 547
atrioventricular (AV) block, rst degree <i>611</i>	bathing	post-operative 834–5
atrioventricular (AV) bundle (bundle of His)	patients in isolation 82	regional nerve blocks 389, 392
487, 601, 604	pre-operative 812	removal of skin-tunnelled catheters 914, 914
atrioventricular (AV) node 487, 601, 604	see also bedbathing	surgical drains 849–50
atrioventricular (AV) valves 487 atropine 497	bathrooms, cleaning 82, 83 battery-operated infusion devices 756	venepuncture site 523 see also blood loss
attitude, towards patients 103	beard care 334	blindness 127, 342
auditory ossicles 99, 350	bed	blink re ex 658, 664
augmentive or alternative communication	elevation of head of 223	blocking behaviours 107, 108
(AAC) 125, <b>126</b>	linen see linen/laundry	blogs, internet 112
auscultation 20 abdomen 31, <i>31</i> , 33	moving and positioning in 213–17 lying down to sitting up 216–17, <i>217</i>	Blom-Singer speaking valve 473 blood
blood pressure measurement 614	side-lying 215–16, <i>216</i>	accidental spillages <b>523</b>
cardiovascular examination 28, 28, 29	sitting 214–15, <i>215</i>	ow problems, venepuncture <b>523</b>
respiratory examination 24, 26, 29	supine 213–14	group and save 534, <b>794</b>
auscultatory gap 614, <b>614</b> , <b>617</b>	washing patient's hair in 334	leucodepletion 321
autologous blood transfusion 306 autolytic wound debridement 939	procedure guideline 339–40 bedbathing 336–9	spurting, venepuncture <b>523</b> blood administration sets 311, 750–1, <i>751</i>
automated external de brillators (AEDs) 490,	procedure guideline 337–9	changing 311, 748
492–3	bedpans 141, <i>141</i>	bloodborne infections
autonomic dysfunction 245	uid output monitoring 262, 263–4	blood cultures 535-6
autonomic dysre exia 187, <b>244</b> , 245	patients in isolation 80	care after death 415
autonomic nervous system (ANS) 231 AVPU scale 662	procedure guideline 142–3	inoculation injuries 88
awareness 655	bedrest 209–10, 855 see also rest	testing donated blood 304–6 transfusion-related 320–1
assessment 655, 661	behaviour, towards patients 103	blood collection tubes 517, <b>517,</b> 534
axillary block 389	beliefs, assessing patient's 16	blood components/products 307-9
axillary temperature 637	benzodiazepines	administration, procedure guideline 316–17
axillary vein 863, 864	aggressive patients 120	appropriate use 306
Aylesbury spatula 551	antiemetic e ect 136	collection and delivery, procedure guideline 314
azotaemia, parenteral nutrition 302	drug interactions 686 legal controls 691, 692	donation and testing 304–6
Babinski's response 658, 664	pain management <b>367</b>	irradiation 319–20
back pain/backache	panic disorder 115	labelling 315
positioning during surgery and 819	bereavement support 421	leucodepletion 321
post lumbar puncture <b>384</b> , 547 bacteraemia 52, 535–6	Better Blood Transfusion initiatives 310	non-medical written authorization 310
bacteria 52-4	bicarbonate ions (HCO <sub>3</sub> -) 622 bilirubin	pre-transfusion checks 312, 314 request 311
antibiotic sensitivity 511	serum <b>535, 811</b>	procedure guideline 312–13
cell walls 52, <i>53, 54</i>	urine 643	traceability 310
commensal 52	binary ssion 52–3	warming 311-12

**(** 

bind 969 24 December 2014 5:07 PM

blood cultures 535-9 collection bottles **517**, *517*, 536 competencies 536 CVAD-related infection 537 equipment 536 indications 536 methods of specimen collection 536 post-procedure care 539 procedure guidelines 537–9 risk management 536 skin preparation 537 volume of blood required 536-7 blood donation 304-6 blood glucose *see* glucose, blood blood glucose monitors 649 blood groups 302 haematopoietic stem cell transplantation 303 incompatibility 302 testing 311, 534 blood loss cardiopulmonary arrest 487–8 cell salvage for transfusion 306 massive, management 311 see also bleeding/haemorrhage; hypovolaemia blood pack labelling 315 blood pressure (BP) 610-18 across cardiovascular system 612 control 612-13 diastolic 610-11, 612 dying patients 402 factors a ecting 612 uid imbalances 257 measurement 613-18 both arms 615 cautions 613 direct 613 documentation 618 equipment 614-15 indications 613 indirect 613-14 intra-arterial monitoring 613, 919-20 methods 613-14 neurological patients 659, 663 orthostatic BP 614 patient positioning 613, 615, 615 post-operative 834 problem solving 617-18 procedure guideline 616-17 pulse oximetry and 626 at thigh 614 see also sphygmomanometers normal 611 systolic 610, 612 transfusion reactions 319 see also hypertension; hypotension blood products see blood components/products blood return, vascular access devices **770,** *771,* 866–7, *867* see also ashback Blood Safety and Quality Regulations 2005 306–10, 321 blood sampling 514–41 antimicrobial drug assay 540–1 arterial 527-33 blood collection tubes 517, 517 blood cultures 535-9 blood tests 534-5 central venous catheter 524–7 order of draw 517, 520 peripheral vein 514-24 pre-transfusion 313-14 blood tests 534-5 pre-operative **794–5**, **810–11** 

blood products used see blood components/ blood sampling prior to, procedure guideline 313-14 blood typing 534 competencies 310 complications 319–23 consent 310 equipment 311–12 errors and their prevention 303, *303*, 312 hospital policy 303 incompatible 302, 322 indications 304, **305** infusion devices **759** massive 311 non-medical written authorization 310 observations during/after 317, 319, 602, 613 patient preparation 312 pre-transfusion/bedside checks 303, 312, 322 problem solving 317–18 procedure guidelines 312–17 rationale 303–4 reactions see transfusion reactions refusal 310–11 safety and quality regulations in UK 306-10 blood urea nitrogen 795 blood-warming devices 311–12 BLS see basic life support body, care after death see death, care after body bag 415, 418 body composition 254, 267 body uids high risk 88 patients in isolation 80-2 body image assessment 16 e ect of CVADs 870 stoma patients 198 body mass index (BMI) 267–8 from mid upper arm circumference (MUAC) 269, 270 body temperature see temperature (body) bodyweight 267-8 uid status assessment 257 loss, percentage 267–8 measurement 268, 272 adults 269 equipment 269 problem solving 272 procedure guideline 269-70, 271 sick children 268 nutritional assessment 267-8 Bonanno catheter 836 bone conduction test **351** bones 208 bougies 495, 496 bovine spongiform encephalopathy (BSE) 55 anatomy and physiology 139, 139-41 measuring uid output 263-4 perforation, iatrogenic 401, 582 bowel function/habit 177 assessment 14, 177 factors a ecting 177 moving/positioning patients and 220 post-operative 853–4 see also constipation; diarrhoea bowel obstruction 175-6, 407 bowel preparation colonoscopy 581, 582 stoma surgery 192 bowel sounds 31, 33 Boyle's Law 619 BP see blood pressure brachial artery 527 blood pressure measurement 613, 615, 616-17 cannulation 920 pulse point 599

brachial plexus 655 brachial plexus block 389 brachial veins 894, 894 brachiocephalic vein 863, 863 bradycardia 600, 832 bradypnoea 625 brain 652, *653* brain herniation, lumbar puncture 546, 547 brainstem 653 brain tumours 125 breakthrough analgesia 370, 371 breath, smell of 32 breathing abnormal patterns 658, 658 agonal 489, 491 assessment 25, 624-6 basic life support 490-1 dying patients 402 ine ective post-operative 835 mechanism of 619, 619, 620 positioning to minimize work of 227-8, 228, see also respiration breathing exercises chest drain removal 463, 464 deep (DBE), post-operative patients 835 breathlessness at end of life 407, 409 patient positioning 227-8, 228, 229 see also dyspnoea; respiratory compromise breath sounds 24 Brief Pain Inventory (BPI) 364 Bristol Stool Chart 140, 173, 177, 571 British Committee for Standards in Haematology (BCSH) 303, 306, 311
British Infertility Counselling Association 587
British Oxygen Company (BOC) 393
British Society for Allergy and Clinical
Immunology (BSACI) 684
British Thoracic Society (BTS) chest drain guidelines 455, 466 oxygen saturation guidelines 597, 626 bronchial breath sounds 24 bronchial tree 228, 229 bronchoalveolar lavage (BAL) 573–4 bronchoscopy, exible breoptic 574 Broviac catheters *see* skin-tunnelled catheters bruising, after venepuncture 518, 523 abdominal 31, 31, 33 carotid 28, 29 buccal analgesia 368 buccal tablets 697, 698 Buddhism, care after death **410** Buddhist Hospice Trust **410**, 421 bundle branches *601*, 604 bundle of His (AV bundle) 487, 601, 604 bupivacaine 379-80, 389 buprenorphine 368, 370 burial within 24 hours 414 cultural and religious practices 410-12 Burial Society of the United Synagogue 412 burns, diathermy 822, 823

butter y devices see winged infusion devices
caecum 581
calcium, plasma 535, 811
calcium chloride 497
calculus, dental 353
cancer see malignant disease
cancer pain 361, 362
epidural/intrathecal analgesia 379, 381
intrathecal drug delivery 378
management 366–7, 371
see also chronic pain
Cancer Research UK 587

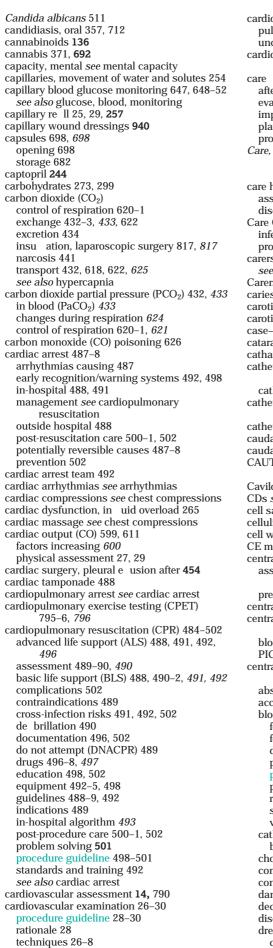
Butrans 370

blood transfusion 302–23

appropriate use 306

autologous 306





cardiovascular function pulse monitoring 602 unconscious patients 221, 224 cardiovascular instability, moving patients with 211, 220 after death see death, care after evaluating 18, 19 implementing 17-18, 19 planning 17–18, **18, 19** process of 10-18 Care, Compassion, Competence, Communication, Courage and Commitment (the 6Cs) (2013) 2 care home assessment 41 discharge to 40 Care Quality Commission (CQC) infection prevention and control 58, 60 protected mealtimes 275 carers, informal 38 see also family Carers (Equal Opportunities) Act 2004 38 caries, dental 353 carotid bruits 28, 29 carotid pulse, checking 491, 492 case-control studies 3 cataracts 342 cathartics 177 catheter-associated urinary tract infections (CAUTI) 160, 566 catheter materials and 149 catheter-related bloodstream infections (CRBSIs) 925 catheter specimen of urine (CSU) 568-9 cauda equina 542, 542 cauda equina syndrome (signs) 236, 546 CAUTI see catheter-associated urinary tract infections Cavilon barrier lm 193 CDs see controlled drugs cell salvage, for transfusion 306 cellulitis 81, 849 cell wall, bacterial 52, 53, 54 CE mark 60 central nervous system (CNS) 231, 652–3 assessment see neurological assessment/ observations pre-operative review 791 central neurogenic hyperventilation 658 central venous access device (CVAD)-related infections 902 blood culture samples 537, 538-9 PICCs vs CVCs 895 central venous access devices (CVADs) 862, 893-915 absent blood return 770, 771, 866-7, 867 accidental disconnection 865 blood sampling 524–7 for antimicrobial drug assay 540, 541 for blood cultures 537, 538–9 discard method 524, 525 problem solving 527 procedure guidelines 525-6, 538-9 push-pull (mixing) method 524 reinfusion method 524 syringe 526 vacuum systems 525 catheter tip positioning 867–8, 868 blood sampling problems **527** choice of vein 863, 864 complications 875, 908-9 consent to insertion 869 damage and repair 865 decision-making tool 772-3 discharge home with in situ 874-5, 875, 875 dressings 865, 869 changing, procedure guideline 870-1

ushing/maintaining patency 866, 869 after discharge home 874-5 prior to blood sampling 525, 526 procedure guideline 872 implanted see implanted ports occlusion 866-7 di cult blood sampling 527 intravenous drug administration 766 unblocking, procedure guideline 872-4, 874 urokinase instillation 873, 874 parenteral nutrition 300 patient education 870, 875, 875 central venous catheters (CVCs) blood sampling 524-7 dressing change, procedure guideline 870-1 maintaining patency 866-7 occlusion, management 866-7, 867 peripherally inserted see peripherally inserted central catheters skin-tunnelled see skin-tunnelled catheters tip, microbiological examination 910 see also central venous access devices central venous catheters (CVCs), short-term percutaneous (non-tunnelled) 862, 904-10 choice of vein 904 complications 907-8 design 905, 905 indications 904 insertion 904-8 assistance with 905 problem solving 908 procedure guideline 906–7 insertion site care 908 removal 908-10 procedure guideline 909-10 securing 908, *908* central venous pressure (CVP) 257 cephalic vein cannulation 863, 863, 876, 894, 894 venepuncture 514, 515 cerebellum 653, 654 cerebral embolism 924 cerebrospinal uid (CSF) 542 abnormal appearances 543 cytology 543 diagnostic tests 543 leakage, lumbar puncture 547 pressure 543, 545 protein 543 sample collection 541-7 cerebrum 652, 654 cerumen see ear wax cervical broom 551 cervical collar 237, 237, 245 cervical nerves 655 cervical paravertebral block 389 cervical plexus 655 cervical screening programme 551, 552 cervical spinal instability early mobilization in bed 243 hard collar 237, 237 log rolling 237-8 moving and turning methods 236 pelvic twist to right 240, 241 cervical uterine smear 550–7 cervical broom 551 endocervical brush 551-2, 555-6 equipment 551, 551-2 liquid-based cytology (LBC) 551, 554-5 problem solving 556 procedure guidelines 552-6 wooden spatula 551, 552–4 cervix, uterine 550, 550 chain of infection 56, 56, 56

extravasation 769



chair 972 lower limb amputees 248 patient positioning in 217-18 standing up from *218*, 218–19 challenging behaviour 118-21, 119 chaperone 551 chaplain, hospital 405 charities, disease-speci c national 112 charrière (ch) 148 chemoreceptors 613, 620, 621 chemoreceptor trigger zone (CTZ) 134 chemotherapy drugs see cytotoxic drugs auscultation 24, 26 bony structures 22 deformities 22, 23 expansion, assessment 22, 23, 25, 26, 626 inspection 22, 25 palpation 22–4, 25–6, 27, 29 percussion 24, *24*, 26 shape, assessment 626 chest compressions, CPR 491–2, *492*, 499 chest drainage systems 456, 456–7, 457 maintenance 466 problem solving 464-5 chest drains 452, 452-67 ambulatory bag 455, 460 priming, procedure guideline 461 clamping 465–6, 466–7 complications 467 contraindications 455 documentation 457, 467 equipment 456-7, 456-7 indications 455 insertion 455-7 competencies 456 consent 456 patient preparation 457 procedure guideline 458–9 triangle of safety 457, 457 insertion site dressings 466 leakage around 465 monitoring 465-6 pain control 457, 458 patient education 467 problem solving **464–5** rationale 455 removal 467 procedure guideline 463-4 securing 455, 455, 459, **465**, 466 stripping/milking 466 suction 460, 466 procedure guideline 461 tube size 456, 456 underwater seal bottle 455, 456, 456-7, changing, procedure guideline 462, 462 monitoring 457, 459, 465 problem solving 464 chest pain, pleural e usions **453** chest X-rays (CXR) after CPR 500 chest drainage 457 CVAD catheter tip position 868, 868 CVC tip position 907 nasogastric tube position 283, 284, 286 PICC tip position 899, 901 pre-operative 795 Cheyne-Stokes breathing 626, 658 children deceased relatives 415 as informal carers 38 visiting patients in protective isolation 88 see also paediatric patients chin lift manoeuvre 490, 490, 499 Chiron barrier cream 193

chlorhexidine (gluconate) denture care 354 -impregnated dressings 865, 869 oral care 356, **360** skin preparation 537 for surgical scrub 59, 70 VAD site cleaning 864 Christians, care after death 410 Christian Scientists, care after death 411 chronic obstructive pulmonary disease (COPD) 597, 623 chronic pain 361, 362 acute pain superimposed on 363, **363** assessment 363 de ned 362 epidural/intrathecal analgesia 379, 381, 387 intrathecal drug delivery (ITDD) 378 management 366–7, 369 see also cancer pain Church of England care after death 410 marriages at end of life 405 Church of Jesus Christ of the Latter Day Saints, care after death 410 chylothorax 454-5 circulation, CPR 491-2 circulatory overload *see* uid overload cirrhosis of liver 397 citalopram 117 citalopian 117 civil partnerships, at end of life 405 CJD see Creutzfeldt-Jakob disease clarifying 101–2 cleaning isolation rooms 83, 87 meatal, catheterized male patients 160 skin see skin cleaning/preparation VAD equipment 864 wounds 941, 956 clients see patient(s) clinical experience and guidelines (E) 3 clinical governance cervical smear tests 551 endoscopy 580 medicines administration 687 oxygen therapy 435 clinical supervision 102, **108,** 114 clippers, pre-operative hair removal **806** clips, skin **955** removal 960 procedure guideline 961 clonidine, epidural/intrathecal 380 Clostridium di cile faecal specimens 571 prevention and control 52, 60 spores 53–4, 83 clot formation VAD occlusion 865, 865, 866-7 wound healing 936, 937 clothing 336 protective see personal protective equipment surgical patients 806 surgical team 817 cloths, prepackaged 336 cluster breathing **658** coagulation tests 534, 794, 810 coagulopathies arterial puncture and 528, 533 chest drainage and 455, 457 epidural/intrathecal analgesia 379 lumbar puncture and 543 regional analgesia 389 co-analgesics 367, 371 cocaine **692** coccygeal nerves 655 co-codamol 369 co-danthramer 178 Code, NMC 2.

diarrhoea 174 pain management 369 paracetamol combinations 368, 369 cognitive ability, assessment 13 cognitive impairment moving and positioning 211-12 pain assessment 365 cohorting 51, 80 cohort studies 3 cold packs, for extravasation 771, 774, 775 cold storage, medicines 681 cold therapies, pain management 373 cold water bubble humidi ers 442, 442 collagen dressings **940** in wound healing 937, *937* collagen vascular diseases, pleural e usions Colledge silver laryngectomy tube 473, 474 colloid uids 259 collusion 113-14 coloni 113-14 coloni 141, 581 colonic conduit 171, 190 colonization **50**, 941 colonoscope 581 colonoscopy 581-2 indications 581 patient preparation 582 colostomy 189–90 dietary management 198 end (permanent) 189, 189, 190 loop (temporary; defunctioning) 189-90, 190 plugs 191, 197 post-operative function 197 pouches 191, 192, 197 see also stoma(s) Colostomy Association 199 comatose patients see unconscious patients Combitube 495 comfort, patient 331-421 at end of life 408 intravenous drug administration 749 measures alleviating pain 373 see also end-of-life care; pain management; personal hygiene commensal organisms 52, 54 Commission on Human Medicines (CHM) 680, 686 commode 141, 141 procedure guideline 143–4 common carotid artery, pulse point *599* communication 97-128 acquired disorders 124-8 aids 101, 125, **126** anatomy and physiology 98–9 angry/aggressive patients 118-21 assessment of ability/needs 13, 106 augmentive or alternative (AAC) 125, 126 barriers to e ective 102 competencies 105, 105 during CPAP **451** de nitions 98, 103, 108 delirious patients 123 with diagnostic laboratory 513 discharge planning and 34-45 dying patients 405-6 e ective 100-2 environmental aspects 105, 105-6 facilitative 111 informing patients 110–13 language and cultural issues 104 legal and professional issues 102–5 non-verbal 100-1 during nursing assessment 11 during oxygen therapy 440 patients with speci c psychological needs 113-24 principles 106, 107-8

codeine phosphate

chlamydia, eye swabs 559

bind 972



professional responsibility for e ective 103	blood transfusion 310-11	record keeping 691
skills 101–2	capacity to give 799	requisition 690, <b>691, 692</b>
speech-impaired patients 101, 125-7	chest drain insertion 456	return and disposal of unused 693
supportive see psychological support	epidural/intrathecal analgesia 381	safe practice guidance 694, <b>694</b>
theories of interpersonal 99–100 time issues 105, <b>107</b>	implied 104 moving and positioning 210	schedules 690, <b>692</b> stationery 693
unconscious patients 221	obtaining 103	stock checks and discrepancies 691–3
verbal 101–2	to physical examination 21	storage 691, <b>691, 692</b>
websites and useful addresses 128	PICC insertion 895, 896	supply under Patient Group Direction 690, 693
worried/distressed patients 108-9, <b>109-10</b>	refusal of 104	transport 693
community care	semen collection 549	Controlled Drugs (Supervision of Management and Use) Regulations 2006 690
discharge planning 38 at end of life 42–5	specimen collection 511 for surgery 798–9, 808	controlled-release tablets 698
personalized 38	VAD insertion 868–9	conveens see penile sheaths
voluntary sector 39	validity of 103, 799	cooling methods, hyperthermia 640
Community Care (Delayed Discharges) Act	vesicant drug administration 770	cool storage, medicines 682
2003 38	written 103, 104, 799	co-ordination, testing 658, 664
community nurses discharge planning 34, <b>35</b>	constipation 175–9 assessment 176–7	COPD see chronic obstructive pulmonary disease
end-of-life care 42–5	causes 175, <i>176</i>	coping, assessment 15–16
compartment syndrome 819	de ned 175	cornea 341, <i>341</i>
compassion 103	digital removal of faeces 187-9	corneal (blink) re ex 658, 664
Compassion in Practice (2012) 103	procedure guideline 188–9	coronary thrombosis 488
competence/competencies 2	at end of life 409	coroners
abdominal paracentesis 398 arterial puncture 529	enterally-fed patients 296 management 177–9, 184	permission for repatriation 414 referral to 414–15
blood cultures 536	opioid-induced 369	corrugated drains 836, 837
blood transfusion 310	risk factors 177	corticosteroids (steroids)
chest drain insertion 456	Rome criteria 177	antiemetic use 136
communication 105, <b>105</b>	secondary 175	epidural/intrathecal 380
CPAP 448 CPR 492	contact dermatitis, latex allergy <b>808</b> contact lenses 343	extravasation injuries 771, 771
CVC insertion 904–5	care of 343–4	eye drops 714 hyperglycaemia due to 647
epidural analgesia 380	gas permeable 343	inhaled 708, 711
infection prevention and control 58	hard 343, 348, <i>348</i>	intra-articular injection 728
in ltration/extravasation prevention 769–70	ophthalmic drug administration and 714	pain management 367
lumbar puncture 544	removal, procedure guidelines 348, 348–9,	retention enemas 181
obtaining consent 799 oxygen therapy 435	349 soft 343, 349, <i>349</i>	covert administration of medicines 698–9 CPAP <i>see</i> continuous positive airways pressure
patient education 798	contact precautions <b>51</b>	CPR see cardiopulmonary resuscitation
peripheral cannulation 878	contact transmission 57	crackles 24
regional analgesia 390	context, as source of evidence (C) 3	cranial nerves 653, <b>656</b>
respiratory secretion sampling 574	continuous intravenous infusions see	C-reactive protein (CRP) 268, <b>301, 535, 811</b>
specimen collection 511, 558 suturing 954	intravenous infusions, continuous continuous low pressure (CLP) mattresses 952	creams 702 storage 682
tracheostomy care 468	continuous peripheral nerve blocks (CPNB)	creatinine, serum <b>257, 535, 795, 811</b>
urinary catheterization 147	388, 389, 390	cremation <b>410–12</b> , 414
VAD insertion/care 868, 868	complications 391, 392	Creutzfeldt-Jakob disease (CJD) 55-6
venepuncture 516	principles of care 391	variant (vCJD) 55-6
complementary therapies 134–5, 685, <b>793</b>	continuous positive airways pressure (CPAP)	transmission in blood 304–6, 321
compliance aids 688, 700, 700 complications of treatment, assessment <b>16</b>	446–52 competencies 448	critical care outreach teams 596 critical colonization 941
compression stockings, graduated elastic <i>see</i>	complications 452	critically ill patients
antiembolic stockings	contraindications 447–8	blood pressure measurement 613
computed tomography (CT) 587, 901	equipment 446, 448, 448	CPAP 448
concertina-type drainage system <b>836</b> , <i>837</i>	indications 447	early warning systems 596
con dentiality, respect for 103	masks/helmets 446, 448	moving and positioning 209–10, 221
conformable catheters 149 confusion 661	monitoring 448–9, 451, <b>452</b> problem solving <b>450–1</b>	oral care 355, <b>355</b> pulse monitoring 602
conjunctivitis 81	procedure guideline 449–50	temperature monitoring 636
consciousness 653–7	contractures 211	tracheostomy 468, 471
assessment 655-7	amputees 247, 248-9	transferring 502
AVPU scale 662	neurological impairment 232	critical thinking 20
cardiopulmonary arrest 489, <i>490</i> Glasgow Coma Scale 659–62, <i>660</i> , <b>661</b>	Control and Restraint 122 controlled drug register (record book) 693, <i>693</i>	crockery, patients in isolation 80 cross-infection <b>50</b>
NEWS system 597	archiving 693	Cruse Bereavement Care 421
post-CPR 500	legal requirements 691, <b>691, 692</b>	cryoprecipitate <b>309</b> , 317
procedure guideline 663	procedure guideline 695–6, 696	crystalloid uids 259
basis of 653–5	receipt of drugs 690	CŠF see cerebrospinal uid
decreased	controlled drugs (CDs) 690-7	cu , blood pressure 615, <b>615</b> , 616
dying patients 402 epidural analgesia <b>384</b>	accountability and responsibility 690 administration <b>692,</b> 693	cu pressure manometer 469, 469 cultural beliefs/issues
see also unconscious patients	procedure guideline 694–5, <i>695</i>	assessment 16
de ned 221	emergency supplies <b>691</b>	care after death <b>410–12</b> , 413–14, 415
consent 103-4	key holding and access 691	communication 104
acupuncture 375	legal requirements 690, <b>691, 692</b>	pain assessment and 364
assessing capacity to give 103, 104–5, 799	prescription <b>691, 692,</b> 693 receipt 690	personal hygiene 336 culture, microbiological 510–11
100	receipt 000	culture, iniciobiological 310-11

**(** 

bind 973 24 December 2014 5:07 PM

curtains, source isolation rooms 83 infusion-related 780, 780 infection prevention and control 51, 60, 573 Cushing's re ex 659 pre-operative fasting and 805 management 174 signs and symptoms 257, 266 source isolation 80, 81 diastolic blood pressure 610-11, 612 CVAD see central venous access devices venepuncture in 518 delayed-release capsules 698 measurement 614, 614, 617 CVC see central venous catheters diathermy 821–3, *823*, 825, *826* diclofenac 369 cyanosis 624 delirium 121-3 cyclizine **136**, 739 cystoscopy 582–3, *583* cytomegalovirus (CMV) 320 documentation 122 dicrotic notch 919, 919 at end of life 122, 407 prevention and management 122, 123 diencephalon 653 cytotoxic drugs crushing tablets 297 risk factors 121 signs and symptoms 121 as cause of diarrhoea 174 extravasation 768, 775 deltoid muscle injections 740, 740, 741 in constipation management 179 intrathecal administration 728-9, 729 dementia 123-4 history 268 vesicant 768 immunocompromised patients 86 modi cation 273, **274** communication issues 104, 123, 124, 124 discharge planning 34 sodium-restricted, ascites 398 Dalton's law 432 pain assessment 124, 365 dantron 178-9 personal care 333 stoma patients 197, 198 data, collecting 11 denial 113-14, 114 see also food; nutrition daunorubicin, extravasation 775 dental decay 353 dietary supplements see nutritional Da Vinci surgical robot 817, *818* deafness 104, 127–8, 350–1 dental oss/tape 355, 355, 358, 359 dental status, pre-operative 813 supplements, oral di usion **255** dentures 354 cleaning 354, 360 facilitated 255 death 413-21 care after (last o ces) 413–21 contraindications 413 of gases 432 procedure guideline 359–60 removal 359 digestion 266 indications 413 digital rectal examination (DRE) 185-7 legal issues 413-14 deodorants, stoma 191, 193 indications 177, 185 procedure guideline 186-7 digital removal of faeces (DRF) 187-9 problem solving 419-20 depilation see hair removal procedure guideline 416-19 depression 116-17 procedure guideline 188–9 digital stimulation of defaecation 187 religious and cultural needs 410-12, co-morbid 116 diagnosis 117, 118 413–14, 415–16 management 117, **117, 118** symptoms **116,** 117 certi cation 414 digital veins, hand 876 dignity, maintaining 103, 174, 212 dimethylsulphoxide (DMSO) 771, 771, 775 con rmation or veri cation 414 education of family 421 Depression Alliance 128 'good' 403, 413 Depression UK 128 dioctyl sodium sulphosuccinate see docusate immediate care 420 Deprivation of Liberty Act 123-4 sodium infectious patients 415 dermatitis, incontinence-associated (IAD) dipstick tests, urine see urine dipstick (reagent) informing next of kin 404, **419** informing other patients 416 legal issues 404–5 142 tests dermatomes 376, *378* dermis *332*, 333, 936 direct contact, transmission via 57 discharge post-mortem requirements 414, 415 dexamethasone 136 to care or nursing home 40 radioactive patients 415, 419-20 dexrazoxane 773, 775 complex **34–5**, 36–7 dextrocardia 607 referral to coroner 414-15 continuous peripheral nerve blocks 390 repatriation after 414 diabetes mellitus (DM) 646 delays 38, 40, 45 sudden cardiac 488 at end of life 42-5, 43-4, 404 blood glucose monitoring 648 sudden or unexpected 404, 414, **419** viewing the body **420**, 421 see also dying patients; end-of-life care death rattle 407, **409** equipment facilitating 41 to intermediate care 40 against medical advice 39, **39** continuous subcutaneous insulin infusion diagnosis 646, 648 end-of-life care 407 neutropenic patients 86-7 NHS Continuing Healthcare 40, 42 from PACU 833, **833** debridement, wound 938, 938-9 foot care 334-5 foot ulcers 334, 335, 335 decannulation plug, tracheostomy 471, 472-3, hyperglycaemia 646-7, 647 patients on nutritional supplements 275 decerebrate posturing **661** decision making 17, **19** hypoglycaemia 647 patient education 652 patients with additional needs 34, 42, 42 with in situ VAD 874-5, **875**, 875 social services care on 40 from source isolation 83 specialist ongoing care after 41–2 supported 40 tight glycaemic control 648 wound infections 941 decorticate posturing 661 decubitus ulcers see pressure ulcers deep breathing exercises (DBE), post-operative diabetic ketoacidosis 646, 647 diabetic retinopathy 343 deep vein thrombosis (DVT) 800, 800 diagnosis, nursing 17, 19 discharge co-ordinators 34, 35 discharge planning 10, 34–45 complex cases **34–5**, *36–7* prophylaxis see thromboprophylaxis diagnostic tests 510-87 risk factors 800, 854 indications 510 pre-operative **794–5**, 794–6, 808, **810–11** request forms 513 dialogue, with patients 103 diamorphine 370 signs 801 de ned 34 spinal cord compression/injuries 246 see also venous thromboembolism informal carers and 38 long-term epidural/intrathecal infusions 388 defaecation 175 anatomy and physiology 141 epidural/intrathecal 379 post-operative 855 process 38-9 assisting, procedure guidelines 142-4 infusion devices 759 digital stimulation 187 routes of administration 368 single assessment process 38 spinal cord compression/injury 237 stoma patients 198–9, 199 positioning for 179, *180* de brillation 488, 490, 492–3 safer practice guidance 694, **694** supply under Patient Group Direction 693 diaphragm 227, 228, 619, 620 diarrhoea 173-5 ten steps 37 voluntary services 39 placement of self-adhesive electrodes (pads) 493, 493 problem solving 501 disorientation 663 acute 173 procedure 500 antibiotic-associated 174, 571 dispensing 681 safe practice 493 assessment 173 displacement values 722 by untrained individuals 492-3 chronic 173 distressed patients 108-9, 109-10 de brillators 492-3, 828 enterally-fed patients 295 Distress Thermometer 106, 106 dehydration 256, 265-6 faecal incontinence 174-5 diuretics, ascites 398 faecal specimens 571, 572 in diarrhoea 173-4 diversity 104

bind 974 24 December 2014 5:07 PM

documentation 18 guidelines 18-19 docusate sodium (dioctyl sodium sulphosuccinate) enema 181 laxative 178, **178** domestic sta , cleaning isolation rooms 83 domperidone 136 do not attempt cardiopulmonary resuscitation (DNACPR) 489 dopamine antagonists, antiemetic 136 dorsalis pedis artery 599, 920 dorsal venous network of hand 863, 876 dorsogluteal intramuscular injection site 740, 740 dosette boxes 688, 700, 700 double checking, medicines 686-7 double gloving 820 doxorubicin administration 769 extravasation 767, 771, 775 2-3-DPG (2,3-diphosphoglycerate) 433, 433 drainage bags, urine see urine drainage bags drains, surgical 836–50 changing dressings, procedure guideline 838-9 closed 836 changing vacuum bottle, procedure guideline 839-40 removal, procedure guideline 841-2 shortening, procedure guideline 845-6 discharge home with 42 emptying 838 leaking 265, 847 measuring uid output 262, 838 open 836 shortening, procedure guideline 843-4, problem solving 846-50 procedure guidelines 838-46 removal 838 problems 840 procedure guideline 841–2 skin care 334 types **836**, 836–7 see also chest drains; urinary catheters dressings 941-3 care after death 417 categories 939-40 changing 943, 946 CVAD site 870-1, 874 negative pressure wound therapy 964-5 nephrostomy tubes 166-8 PICC site 901 post-operative 851 procedure guidelines 78-80, 945-6 surgical drain site 838-9 tracheostomy 475-6, 476 chest drain insertion site 466 choice by type of wound 944 continuous peripheral nerve blocks 390, **391** dry and wet 941 epidural/intrathecal catheter site 381 extravasation injuries 779 gastrostomy site 289 jejunostomy site 292 nephrostomy tube site 166 occlusive 941-3 peripheral cannulas 869, 886 poor application/techniques **939** pressure ulcers 954 primary 941 principles of use 941 secondary 943 short-term CVCs 908 surgical wounds 825, 826, 851 transparent 869 VADs 864–5, 869

Dressler's syndrome 454 drinking assessment and recording tools 275 assistance with 272, 275-7 di culties 277 see also eating; uid intake drinks, disguising medication in 699 drip chambers 750, 750 drips see gravity infusion devices driving after Entonox use 393 mydriatic therapy and 716 opioids and 371 droplet precautions **51** droplet transmission 57 drug allergies 684, 684, 685 drug interactions 676, 685-6 pharmacodynamic 686 pharmacokinetic 685 drug intoxication, cardiopulmonary arrest 488 drugs see medicines dry mouth (xerostomia) 353 oxygen therapy 440 patients on CPAP 451 problem solving 360 dry powder inhalers (DPI) 708, 709, 709 duodenum 140, 579 dural puncture, inadvertent 383, 388 dura mater 376, 377, 542 Durogesic see fentanyl Duthie Report, The Safe and Secure Handling of Medicines: A Team Approach (2005) 682, 687-8 DVT see deep vein thrombosis dyes, intravenous 626 dying patients
care for *see* end-of-life care common symptoms and signs 402 discharge home 42–5, 43–4, 404 euthanasia and assisted suicide 405 last will and testament 405 marriages 405 next of kin 404 organ donation preferences 405 recognition of terminal phase 403 see also death; palliative care dysarthria 124-5, 231 principles of communication 126, 126 dyspareunia, stoma patients 198 dysphagia 231, **277,** 277–8 at-risk patient groups 278 clinical assessment 277 dietary modi cation 274 oral medications and 698, **702** principles of care 277–8 dysphasia 124, 231 neurological assessment 661-2, 665 dysphonia 125, 126 principles of communication 126-7 dyspnoea 626 pleural e usions 453 see also breathlessness dyspraxia of speech 125 dysuria, catheterized patients 161 anatomy 350, 350 assessment 351 balance function 350 drug administration 717–19 irrigation 351–2, **352** mechanism of hearing 99, 99, 350 piercings 335 swab sampling 558, *558* ear care 335, 350–2 ear drop administration 717-19

see also National Early Warning Score; track and trigger systems ear wax (cerumen) impaction 350, 350 removal (ear irrigation) 351-2, 352 softeners 351 temperature measurement and 637, 638 eating 272 assistance with 272, 275-7 di culties 277 patients on CPAP 450 documentation 275, 277 post-operative patients 854 see also food; meals ECG see electrocardiogram E entora 371 Einthoven's triangle 605 ejaculation 547 elastic compression stockings, graduated see antiembolic stockings elastomeric balloon infusion devices 756, 756 elderly see older adults electrocardiogram (ECG) 601, 604-10 3-lead 606, 606 12-lead 604-10 electrode sites 605, 605, 605-6, 607 equipment 606-7 Mason–Likar system 606, *606* problem solving **609–10** procedure guideline 608–9 abnormal tracings *611* ambulatory 606, 607 calibration 607, 607 CPR 499, 500 CVAD catheter tip position 868, 868 in dextrocardia 607 documentation 610 female patients 607 lters 607 heart rate measurement 602 indications 606 normal 604, 604-5, 610, 611 paper 607 PICC tip positioning 898, 899, 901 pre-operative 795 electroejaculation 548 electrolytes 254 body uids 254 homeostatic mechanisms 254-5 in uencing heart rate 599 membrane transport 254, **255** monitoring, parenteral nutrition **301** parenteral nutrition solutions 299 renal handling 640–1, *641* serum **257**, **795**, **811** electronic identi cation systems, for transfusion 312 electronic palliative care co-ordination systems electronic prescribing (e-prescribing) systems 677, **677** electrosurgery *see* diathermy elemental feeds 280 elimination 133-201 assessment 14 assisting patient with 141-4 procedure guidelines 142–4 dying patients 402 faecal see faecal elimination moving patients and 220normal 134-44 urinary see urinary elimination elixirs 698 embolism/embolus distal, arterial cannulation 924, 925 see also air embolism; pulmonary embolism; venous thromboembolism

early warning scoring (EWS) systems 834





procedure guideline 718–19, 719 eardrum see tympanic membrane

EMLA cream 879 indications 280 migration 388 emollients 336 patient preparation 281 removal anticoagulated patients 387 emotional support *see* psychological support empathy 102, **107, 109** empirical evidence/knowledge 2 problem solving 284 procedure guideline 383 siting 381, 381 epidural haematoma 384, 388 epidural pumps 755, 755 procedure guidelines 281–3 removal 287–8 unblocking 298–9, **299** see also nasogastric feeding tubes empyema, pleural 454 enablement packages, supported discharges enteral feeds 280 epidural space 376, 377 endocervical brush 551-2, 555-6 enteral route of drug administration 697, 697 epinephrine see adrenaline epirubicin endocrine system, assessment 791 enteral tube feeding 279-99 end-of-life care (EoLC) 402-21 administration 294-6 administration 769 advance care planning 403 problem solving 295 extravasation 767, 771, 775 arti cial hydration 405 communication issues 405–6 procedure guideline 294 administration systems 279–80, **280** Episil 357 epithelialization, wound 937 epithelializing wounds 944 de nitions 402 blood glucose monitoring 648 bolus 280 e-prescribing systems 677, 677 delirium management 122 discharge home 42-5, 43-4, 404 complications 295-6 equality 104 discharge to nursing home 404 continuous 280 Equality Act 2010 104 erectile dysfunction 198 legal and ethical issues 404-5 de nition 279 equipment 279-80 next of kin 404 erythrocytes see red blood cells NHS strategy and principles 402 non-pharmacological support 407 physical 408 home 41-2, 298 Escherichia coli 52, 82, 510 Essence of Care benchmarks 273 ethical evidence 2 indications 267, 279 intermittent **280** preferred priorities 403 ethyl chloride spray 879 monitoring 295 principles 406-7 nasal care 335 eukaryotes 52 prognostication 406 post-operative 854 eupnoea 625 psychosocial 408 psychosocial impact 281 European Medicines Agency (EMEA) 677 European Union Tissues and Cells Directives spiritual and religious 408 rationale 279 sta support 421 symptom control 407–8, **409** termination 298 enteric-coated tablets **697**, 698, 699, 700 (EUTCD) 549 eustachian tube 350 see also dying patients; palliative care End of Life Care Strategy (2008) 42, 402, 404, euthanasia 405 enteric precautions 51 Entonox (nitrous oxide and oxygen) 371, 391-6 evaluating care 18, 19 413 advantages 392 evidence endogenous infections 57, 86 cautions 393 grading 3 endoscope 580 complications 396, 396 hierarchy 3 endoscopic investigations 579-83 contraindications 392 sources 3 demand apparatus 393–4, 394 duration and frequency of use 394 equipment 393, 393 endoscopists, nurse 580 types 2 endotracheal intubation CPR 491, 495, 499 evidence-based nursing (EBN) 2-3 evidence-based practice (EBP) 2-3 equipment 495, 496 indications 392 examination see physical assessment/ post-anaesthetic recovery 828 mechanism of action 391-2 examination endotracheal suctioning patient assessment 393 exercise CPR 495, 495 prescribing 393 assessment 13-14 problem solving 395–6 specimen collection 573, 574, 574 constipation management 179 procedure guideline 394–5 environment (healthcare) pain management 373 exercise testing, cardiopulmonary 795–6, *796* via tracheostomy see tracheostomy, suctioning exhalation see expiration endotracheal tubes (ETT) 495, 496 delirium and 122 introducers 495, 496 at end of life 407 exogenous infections 57, 86 suction catheters 495, 495 in respiratory compromise 228 experience, clinical (E) 3 vacuum-assisted aspirates 573, 574 supporting communication 105, 105-6 expert opinion 3 enemas 179-83, 181, 706 venepuncture 518 expiration 227, 619, 619, 620 contraindications 179-81 epidermis 332, 332, 936 expiratory reserve volume (ERV) 622, 623 extension sets 751, 751 evacuant 181, 182 epidural abscess 384, 388 epidural analgesia 368, 376–88 assessing sensory blockade 385, 388 external acoustic canal 350, 350 indications 179 problem solving 183 temperature measurement 637, 638, 638 procedure guideline 381–2 assessment of pain 387 procedure guideline 181-3 external ear 350 retention 181, 182 external jugular vein 864, 904 bolus injections (top-up) 379 extracellular uid (ECF) 254 requirements, calculation 268, 269 complications 388 extravasation **766**, 767–79 sources, parenteral nutrition 299 continuous infusion 379 causes 769 discharge planning 388 volume of infusion 385 supplements 273-4 consequences 768, 768, 779 Enhanced Recovery Partnership Programme documentation 776, 779, **779** 796, **797** contraindications 379 drug-related side-e ects 381, 385-6, **386-7** drugs used 379-80, 381 ush-out technique 774, 779 procedure guideline 776–8 grading scale 779 enteral feeding pumps 279 alarms 295 enteral feeding tubes 279 blocked **289**, 296, **297** equipment 380-1, 755, 755 incidence 768 indications 378-9 informing patient 776, 779 monitoring **384–5**, 386 patient-controlled (PCEA) 379 care 288-93 kits 771 checking position 294 complications 293–4 cracked/split 299 management 771, 771-9 patient preparation 381 problem solving 383–5 monitoring for/early recognition 769, 770 procedure guidelines 381–3 safety checks 387, 388 displaced/buried bumper 289, 293 patients at risk 768, 769 drug administration 286, 293, 296-8 prevention **768**, 768–70, **769** problem solving 297 training/competency 380, 380 procedure guidelines 774-8 procedure guideline 296–7 epidural catheters 380 signs and symptoms 770 failure 289 bacterial lters 381 exudate, wound see wound exudate insertion 280-7 exit site dressings 381 contraindications 281 procedure guideline 382 ageing changes 342

bind 976 24 December 2014 5:07 PM



	0 4	11 50 54
anatomy and physiology 340–2, 341, 342	family	agellae 52, 54
arti cial (prosthetic) 344	bereavement support 421	ail chest, traumatic 23
insertion, procedure guideline 347	deceased patients 413–14, 415, <b>419,</b> 421	aps, surgical 961, 962
removal, procedure guideline 347	delirious patients 123	observation chart 962
assessment 343	dementia patients 123	are reaction 767, <b>770</b>
inspection 25, 29, 32	discharge planning and 38	ashback (of blood) arterial cannulation 922
opening, Glasgow Coma Scale 661, <b>661</b> , 663 systemic drug administration 713–14	dying patients 408 participation in care after death 415, 418	CVC insertion 907, <b>908</b>
topical drug administration 712–16	patients in isolation 84, 86, 87, 88	peripheral venous cannulation 878, 882,
eyebrows 341	as translators/interpreters 104	884, 885
eye care 340–9	viewing the body <b>420</b> , 421	atus (wind), stoma patients 198
during CPAP <b>451</b>	see also visitors	oor cleaning, source isolation rooms 83
uids 343	family history 790	ossing, dental 355, 358, <i>359</i>
indications 342-3	fasting	owmeters, oxygen 436, 439
light source 344	pre-operative 804–5, <b>805</b>	Flowtron machine/boots 800, 801, 822, 822
patient position 344	prior to gastroscopy 580	uid(s)
principles 343	fat	compartments 254
eye drops	body 267	composition of body 254
containers and droppers 713	measurement 268	gastrointestinal tract 267
instillation 713, 713, 715–16	dietary supplements 274	requirements, calculation 269, <b>269</b>
storage 682	emulsions 299	see also body uids; infusion uids; water
eye irrigation 343	enteral feeds 280	uid administration sets 750, 750–1
procedure guideline 345–6, <i>346</i>	parenteral nutrition solutions 299	uid balance 254–66
eyelashes 341	fatigue 211	abnormalities 265–6
eyelids 341	febrile non-haemolytic transfusion reactions	assessment 256, <b>257,</b> <i>258</i> chart <i>260</i>
eye medications, topical 712–14	<b>318,</b> 323 feeding, assisted 272, 275–7	charting 256–66
instillation techniques 713, 713 procedure guideline 715–16	procedure guideline 276	acute kidney injury 266
types 714	see also eating	bladder irrigation 162, 164, 165, <i>165</i>
eye ointments	feet see foot	indications 259
instillation 713, 713, 715–16	female patients	nephrostomy tubes 167
storage 682	cervical uterine smear 550–7	problem solving <b>265</b>
eye patches 716	cystoscopy 583	procedure guidelines 259–64
eye protection (goggles) 60, <b>89</b>	ECG electrode placement 607	physiology 254–6
procedure guideline 68–9, 69	intermittent self-catheterization, procedure	post-operative management 835, 835-6
source isolation 85	guideline 157	uid de cit <i>see</i> dehydration
eye swabbing 343	midstream specimen of urine 567-8, 642	uid intake (input)
procedure guidelines 344–5, 559	pre-operative care 806–7, 812	constipation 179
eye swabs 343	respiratory volumes and capacities 623	monitoring/measuring 259
	urinary catheterization 150–1, <b>158</b>	problem solving 265
facemasks see masks	procedure guideline 153–4	procedure guideline 259–60
face shields 60, <b>89</b>	urinary catheters 148, 149	pre-operative 805, <b>805</b>
procedure guideline 68–9, 69	X-ray precautions 585	routes and sources 256
facial artery, pulse point 599	female urethra 583	stoma patients 198
facial nerve (VII) <b>656</b> faecal elicip715–16	femoral artery	uid output (losses) insensible <b>265</b>
altered 173–201	bleeding 533 blood sampling 527	monitoring/measuring 259, 261–5
anatomy and physiology - 93, -93–41	cannulation 529, 920	bowels 263–4
assisting normal 141–2	pulse point 599	catheterized patients 261
equipment 141, -41	femoral nerve block 389	gastric outlets, nasogastric tubes,
procedure guidelines 142–4	femoral vein 863–4, <i>864</i> , 904	gastrostomy 263
see also defaecation	fentanyl (Durogesic) 370	non-catheterized patients 261–2
faecal incontinence 174-5	buccal tablet 371	problem solving <b>265</b>
skin care 142	epidural/intrathecal 379, 381	procedure guidelines 261-4
specimen collection 572	intravenous 368	stoma sites 264
faecal-oral transmission 57	oral transmucosal (OTFC) 371	surgical drains 262, 838
faecal (stool) softeners <b>177</b> , 178, <b>178</b>	transdermal 368, 370, <b>370</b>	routes 256
faecal specimens 571–3	fetor 32	third space 265–6
containers 512	fever 636, 640	uid (circulatory) overload 265
indications 571	see also pyrexia	bladder irrigation 162, <b>164</b>
procedure guideline 572	bre, dietary 179	intravenous infusions 779–80, <b>780</b> parenteral nutrition 300
storage and transportation 572 faeces (stools) 141	breoptic endoscopic evaluation of swallowing (FEES) 278	post-operative <b>831</b>
assessment - 40, 173, 177, 571	brillation, heart 601	signs and symptoms <b>257</b> , 265, <b>780</b>
collection devices, in diarrhoea 174, 175	brin	transfusion-associated 304, 323
digital removal 187–9	infusion device occlusion <b>766</b>	see also overinfusion
procedure guideline 188–9	VAD occlusion <i>865</i> , 866–7	uid replacement
measuring uid output 263-4	brinolytic agents see thrombolytic agents	colloids vs crystalloids 259
patients in isolation 80	broblasts 937, <i>937</i>	diarrhoea 17 $ ilde{4}$
specimen containers 512	lters	excessive see uid overload
see also defaecation	bacterial see bacterial(-viral) lters	hypovolaemia 488
fainting (syncope)	stoma appliances 191	infusion devices <b>759</b>
acupuncture-associated 376	nger pricking, blood glucose monitoring 648,	NICE algorithm 258, 259
cardiac 245	650	post-operative 835–6
during positional changes 220	re hazards, oxygen therapy 435, 436, 440	subcutaneous infusion 733, 734–6
urinary catheterization 158	rst impression 20	see also intravenous uids; intravenous
venepuncture-associated 524	rst-pass metabolism 704	infusions
falls 212–13, <b>220</b>	stulas, catheterized patients 161	umazenil <b>694,</b> 697

**(** 

bind 977 24 December 2014 5:07 PM

978

uoride 356
ushing
CVADs see under central venous access
devices
CVCs 905, 907
enteral feeding tubes 294, 296, 297, 298
implanted ports 916, 917, 918, 918
peripheral cannulas 882, 884, 886
di culties 886
PICCs 901
VADs see under vascular access devices
ush-out technique, extravasation injury 774, 779
procedure guideline 776–8
foam sticks, oral care 354, 355, 360
foam wound dressings 940
Foley (balloon) catheters 147, 147, 147
balloon de ation problems 161

balloon de ation problems 161
balloon lling 147
balloon size 147
see also urinary catheterization
food
benchmarks 273
charts 268, 275, 277
direction and absorption 266-7

charts 268, 275, 277
digestion and absorption 266–7
disguising medication in 698–9
drug interactions 685–6
hygiene 58, 86, 87
ingestion 266
oral medication and 697
provision in hospital setting 272–3, 273, 274
stoma patients 198
see also diet; meals; nutrition

diabetic 334–5 examination 27 splints/orthoses 233, 234 venous access 514 foot ulcers, diabetic 334, 335, 335 footwear preventing sharps injuries 89

care 334-5

supportive 219
surgical team 817
forced expired volume in 1 second (FEV<sub>1</sub>) 630
forced vital capacity (FVC) 630
fractures, moving and positioning patients
with 211

frail patients, discharge 42 Francis Report (2013) 103, 854, Free Church, care after death fremitus, tactile 24, 24, 26 FreshAire 191, fresh frozen plasma (FFP)

administration, procedure guideline 317 solvent detergent treated (SD-FFP) **309** frontal lobe 652, *654* frontotemporal dementia 123 full blood count (FBC) 534, **534**, **794**, **810** 

Functional Health Patterns, Gordon's 10, 11, 11, 12 functional residual capacity (FRC) 622, 623 bene ts of CPAP 447 funeral arrangements 404 funeral directors 420

fungaemia 535–6 fungal infections 54–5 feet 334 oral 357 skin scrapings 562 fungi 54–5, 510–11 funnel chest 23 Fybogel 178

gag re ex 658, 664 gargling medication **697** gas and air *see* Entonox gaseous exchange 432–3, *433*, 622 gastric distension, during CPR 502 gastric outlets, measuring uid output 263 gastrocolic re ex 141 gastroconteritis 173

gastrointestinal assessment 14, 790 gastrointestinal (GI) disorders

dysphagia **278** pleural e usions **454** gastrointestinal (GI) endoscopy 579–82

gastrointestinal infections 173 faecal sampling 571–3

faecal sampling 571–3 infection control precautions **51** modes of transmission 57 symptoms 57

gastrointestinal (GI) tract

anatomy and physiology 30, 30, 139, 139–41 lower 579, 581

passage of food 266–7 perforation, iatrogenic 581, 582 post-operative function 853–4 astro-resistant capsules 698

gastro-resistant capsules 698 gastroscopy 579, 579–81 complications 581 indications 580 gastrostomy 279, 288–94 accidental tube removal 294

balloon, checking volume, procedure guideline 291–2

buttons 279
complications 293–4
measuring uid output 263
post-operative care 293
tube care 288–93
problem solving 289
procedure guidelines 288–91

see also percutaneous endoscopically placed gastrostomy (PEG) tubes; radiologically inserted gastrostomy (RIG) tubes gauges, needle 720, 878

GelClair 357
Gel-X capsules **193**general anaesthesia *see* anaesthesia
generalized anxiety disorder 115
general practitioner (GP), end-of-life care 42,
404
general sales list (GSL) medicines 677

gene therapy, specimens 513 genitourinary assessment **14** genitourinary tract *139* gentamicin 540 gingivitis 353

GCS see Glasgow Coma Scale

Glasgow Coma Scale (GCS) 659–62, 660 post-CPR 500

prior to lumbar puncture 544 problem solving **665** procedure guideline 663 scoring **661**, 661–2

glasses see spectacles glaucoma 341, **343** globe (of eye) 341 glomerular ltration 640 glomerular ltration rate

dispensers 60

glomerular Itration rate (GFR) 644 glossopharyngeal nerve (IX) **656** gloves, disposable 60

disposal of used 64, 65, 72, 74 intravenous drug administration 749 latex 60, 807 non-sterile 60

aseptic technique 78, 79 procedure guideline 64–5, 64–5 operating theatre sta 820

source isolation 85 sterile 60 aseptic technique 79

aseptic technique 79 procedure guidelines 71–7 venepuncture 516 gloving, double 820 glucagon 646 glucose

administration, in hypoglycaemia 647 parenteral nutrition solutions 299 in uring 643, 647

in urine 643, 647 glucose, blood 646–52

diagnosis of diabetes 646, 648

monitoring 647–52

conditions a ecting accuracy 648 equipment 649

general principles 648 indications 648 methods 648

parenteral nutrition **301**, 648 problem solving **652** 

procedure guideline 649–51, 651 self- (SMBG) 648

training and quality control 648–9 normal target ranges 646, **646** regulation 646

regulation 646 see also hyperglycaemia; hypoglycaemia glucose meters, blood 649

glucose meters, blood 649 glucose polymers 273 glutamine 280

gluteus muscle injections 740, 740, 741 glycerine and lemon swabs, dry mouth 356 glycerol (glycerine) suppositories 178, 184 glyceryl trinitrate (GTN)

glyceryl trinitrate (GTN)
to aid venous access 516, 877
autonomic dysre exia **244**transdermal delivery 704
glycopeptide antibiotics 540
glycosylated haemoglobin (HbA1c) **794** 

goggles see eye protection Gordon's Functional Health Patterns 10, 11,

11, 12 governance, clinical see clinical governance

gowns 60 donning, procedure guideline 73–7 operating theatre sta 820

surgical patients 806 graduated elastic compression stockings *see* antiembolic stockings

antiembolic stockings
graft-versus-host disease (GVHD), transfusionassociated (TA-GVHD) 319–20

Gram-negative bacteria 52, *53*, 510 Gram-positive bacteria 52, *53*, 510 Gram staining 510

granulating wounds **944** granulation tissue 937 granulocyte macrophage

granulocyte macrophage-colony stimulating factor (GM-CSF) 773

grapefruit juice **685**Graseby syringe drivers 734
gravity drip rate controllers 753
gravity infusion devices 752–3
advantages and disadvantages 753
factors a ecting ow rates 752–3
ow rate calculations 752

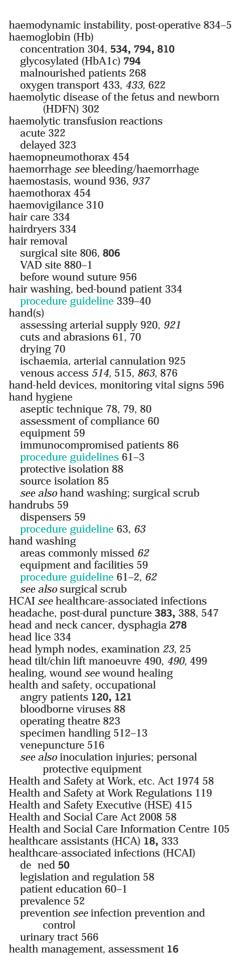
groin swabs 562 Groshong catheter 912, 912 growth hormones **691** Guedel airway 494, 494–5 guidelines, clinical 3 gum elastic bougie 495

haematocrit **794**haematology blood tests 534, **534**pre-operative **794**, 808, **810**haematomas
arterial puncture-related 533
epidural **384**, 388
peripheral cannulation-related 889–90
surgical site **852**venepuncture-related 524

haematopoietic stem cell transplantation 303 haemodilution, acute normovolaemic (ANH) 306







health perception, assessment 16
hearing
listening vs 100
mechanism 99, 99, 350
testing <b>351</b> , 664
hearing aids 127
cleaning 338, 351
surgical patients 813
hearing impairment 104, 127–8, 350–1
heart 484-7
anatomy 26, 27, 484-7
conduction system 487, <i>601</i> , 604
electrical activity 604, 604-5
heart murmurs
auscultation 28, 29
palpation 27
heart rate (HR) 598–600
neart rate (11K) 556-000
factors a ecting 599, 600
uid imbalances 257
methods of measuring 602
normal ranges <b>599</b>
see also pulse(s)
heart rhythm 600-1
see also arrhythmias
heart sounds 28, 29
heat, gains and losses 634
heat and moisture exchanger (HME) 442, 442
tracheostomy patients 474
heat therapies
aiding venous access 516, 518, 520, 877
for extravasation 774, 775
pain management 373
heaves, chest 27
height measurement 272
adults 269
equipment 269
problem solving <b>272</b>
procedure guideline 269–70, 271
sick children 268
helminths 55
hemi-aesthesia 231
hemi-aesthesia 231 hemiparesis 231
hemi-aesthesia 231 hemiparesis 231 HEPA (high-e ciency particulate air) lters 86
hemi-aesthesia 231 hemiparesis 231 HEPA (high-e ciency particulate air) lters 86 heparin
hemi-aesthesia 231 hemiparesis 231 HEPA (high-e ciency particulate air) lters 86
hemi-aesthesia 231 hemiparesis 231 HEPA (high-e ciency particulate air) lters 86 heparin epidural/intrathecal catheter removal 387
hemi-aesthesia 231 hemiparesis 231 HEPA (high-e ciency particulate air) lters 86 heparin epidural/intrathecal catheter removal 387 ushing implanted ports 916
hemi-aesthesia 231 hemiparesis 231 HEPA (high-e ciency particulate air) lters 86 heparin epidural/intrathecal catheter removal 387 ushing implanted ports 916 'lock' 866
hemi-aesthesia 231 hemiparesis 231 HEPA (high-e ciency particulate air) lters 86 heparin epidural/intrathecal catheter removal 387 ushing implanted ports 916 'lock' 866
hemi-aesthesia 231 hemiparesis 231 HEPA (high-e ciency particulate air) lters 86 heparin epidural/intrathecal catheter removal 387 ushing implanted ports 916 'lock' 866 low molecular weight (LMWH) 387
hemi-aesthesia 231 hemiparesis 231 HEPA (high-e ciency particulate air) lters 86 heparin epidural/intrathecal catheter removal 387 ushing implanted ports 916 'lock' 866 low molecular weight (LMWH) 387 maintaining VAD patency 866, 869
hemi-aesthesia 231 hemiparesis 231 HEPA (high-e ciency particulate air) lters 86 heparin epidural/intrathecal catheter removal 387 ushing implanted ports 916 'lock' 866 low molecular weight (LMWH) 387 maintaining VAD patency 866, 869 hepatitis B, transfusion-related 320
hemi-aesthesia 231 hemiparesis 231 HEPA (high-e ciency particulate air) lters 86 heparin epidural/intrathecal catheter removal 387 ushing implanted ports 916 'lock' 866 low molecular weight (LMWH) 387 maintaining VAD patency 866, 869
hemi-aesthesia 231 hemiparesis 231 HEPA (high-e ciency particulate air) lters 86 heparin epidural/intrathecal catheter removal 387 ushing implanted ports 916 'lock' 866 low molecular weight (LMWH) 387 maintaining VAD patency 866, 869 hepatitis B, transfusion-related 320 hepatitis C, transfusion-related 320
hemi-aesthesia 231 hemiparesis 231 HEPA (high-e ciency particulate air) lters 86 heparin epidural/intrathecal catheter removal 387 ushing implanted ports 916 'lock' 866 low molecular weight (LMWH) 387 maintaining VAD patency 866, 869 hepatitis B, transfusion-related 320 hepatitis C, transfusion-related 320 herbal medicines 680, 685
hemi-aesthesia 231 hemiparesis 231 HEPA (high-e ciency particulate air) lters 86 heparin epidural/intrathecal catheter removal 387 ushing implanted ports 916 'lock' 866 low molecular weight (LMWH) 387 maintaining VAD patency 866, 869 hepatitis B, transfusion-related 320 hepatitis C, transfusion-related 320 herbal medicines 680, 685 herpes zoster 82
hemi-aesthesia 231 hemiparesis 231 HEPA (high-e ciency particulate air) lters 86 heparin epidural/intrathecal catheter removal 387 ushing implanted ports 916 'lock' 866 low molecular weight (LMWH) 387 maintaining VAD patency 866, 869 hepatitis B, transfusion-related 320 hepatitis C, transfusion-related 320 herbal medicines 680, 685
hemi-aesthesia 231 hemiparesis 231 HEPA (high-e ciency particulate air) lters 86 heparin epidural/intrathecal catheter removal 387 ushing implanted ports 916 'lock' 866 low molecular weight (LMWH) 387 maintaining VAD patency 866, 869 hepatitis B, transfusion-related 320 hepatitis C, transfusion-related 320 hepatitis C, transfusion-related 320 herbal medicines 680, 685 herpes zoster 82 Hickman lines see skin-tunnelled catheters
hemi-aesthesia 231 hemiparesis 231 HEPA (high-e ciency particulate air) Iters 86 heparin epidural/intrathecal catheter removal 387 ushing implanted ports 916 'lock' 866 low molecular weight (LMWH) 387 maintaining VAD patency 866, 869 hepatitis B, transfusion-related 320 hepatitis C, transfusion-related 320 hepatitis C, transfusion-related 320 herbal medicines 680, 685 herpes zoster 82 Hickman lines see skin-tunnelled catheters high dependency unit (HDU), CPAP 448, 452
hemi-aesthesia 231 hemiparesis 231 HEPA (high-e ciency particulate air) lters 86 heparin epidural/intrathecal catheter removal 387 ushing implanted ports 916 'lock' 866 low molecular weight (LMWH) 387 maintaining VAD patency 866, 869 hepatitis B, transfusion-related 320 hepatitis C, transfusion-related 320 hepatitis C, transfusion-related 320 herbal medicines 680, 685 herpes zoster 82 Hickman lines see skin-tunnelled catheters high dependency unit (HDU), CPAP 448, 452 high-e ciency particulate air (HEPA) lters 86
hemi-aesthesia 231 hemiparesis 231 HEPA (high-e ciency particulate air) lters 86 heparin epidural/intrathecal catheter removal 387 ushing implanted ports 916 'lock' 866 low molecular weight (LMWH) 387 maintaining VAD patency 866, 869 hepatitis B, transfusion-related 320 hepatitis C, transfusion-related 320 hepatitis C, transfusion-related 320 herbal medicines 680, 685 herpes zoster 82 Hickman lines see skin-tunnelled catheters high dependency unit (HDU), CPAP 448, 452 high-e ciency particulate air (HEPA) lters 86 high- ow oxygen therapy (HFOT) 444, 444-6
hemi-aesthesia 231 hemiparesis 231 HEPA (high-e ciency particulate air) lters 86 heparin epidural/intrathecal catheter removal 387 ushing implanted ports 916 'lock' 866 low molecular weight (LMWH) 387 maintaining VAD patency 866, 869 hepatitis B, transfusion-related 320 hepatitis C, transfusion-related 320 hepatitis C, transfusion-related 320 herbal medicines 680, 685 herpes zoster 82 Hickman lines see skin-tunnelled catheters high dependency unit (HDU), CPAP 448, 452 high-e ciency particulate air (HEPA) lters 86 high- ow oxygen therapy (HFOT) 444, 444-6
hemi-aesthesia 231 hemiparesis 231 HEPA (high-e ciency particulate air) Iters 86 heparin epidural/intrathecal catheter removal 387 ushing implanted ports 916 'lock' 866 low molecular weight (LMWH) 387 maintaining VAD patency 866, 869 hepatitis B, transfusion-related 320 hepatitis C, transfusion-related 320 hepatitis C, transfusion-related 320 herbal medicines 680, 685 herpes zoster 82 Hickman lines see skin-tunnelled catheters high dependency unit (HDU), CPAP 448, 452 high-e ciency particulate air (HEPA) Iters 86 high- ow oxygen therapy (HFOT) 444, 444-6 High Quality Care for All (Darzi 2008) 110
hemi-aesthesia 231 hemiparesis 231 HEPA (high-e ciency particulate air) lters 86 heparin epidural/intrathecal catheter removal 387 ushing implanted ports 916 'lock' 866 low molecular weight (LMWH) 387 maintaining VAD patency 866, 869 hepatitis B, transfusion-related 320 hepatitis C, transfusion-related 320 hepatitis C, transfusion-related 320 herbal medicines 680, 685 herpes zoster 82 Hickman lines see skin-tunnelled catheters high dependency unit (HDU), CPAP 448, 452 high-e ciency particulate air (HEPA) lters 86 high- ow oxygen therapy (HFOT) 444, 444-6 High Quality Care for All (Darzi 2008) 110 Hindu Council UK 421
hemi-aesthesia 231 hemiparesis 231 HEPA (high-e ciency particulate air) Iters 86 heparin epidural/intrathecal catheter removal 387 ushing implanted ports 916 'lock' 866 low molecular weight (LMWH) 387 maintaining VAD patency 866, 869 hepatitis B, transfusion-related 320 hepatitis C, transfusion-related 320 hepatitis C, transfusion-related 320 herbal medicines 680, 685 herpes zoster 82 Hickman lines see skin-tunnelled catheters high dependency unit (HDU), CPAP 448, 452 high-e ciency particulate air (HEPA) Iters 86 high- ow oxygen therapy (HFOT) 444, 444-6 High Quality Care for All (Darzi 2008) 110
hemi-aesthesia 231 hemiparesis 231 HEPA (high-e ciency particulate air) Iters 86 heparin epidural/intrathecal catheter removal 387 ushing implanted ports 916 'lock' 866 low molecular weight (LMWH) 387 maintaining VAD patency 866, 869 hepatitis B, transfusion-related 320 hepatitis C, transfusion-related 320 hepatitis C, transfusion-related 320 herbal medicines 680, 685 herpes zoster 82 Hickman lines see skin-tunnelled catheters high dependency unit (HDU), CPAP 448, 452 high-e ciency particulate air (HEPA) Iters 86 high- ow oxygen therapy (HFOT) 444, 444-6 High Quality Care for All (Darzi 2008) 110 Hindu Council UK 421 Hindus
hemi-aesthesia 231 hemiparesis 231 HEPA (high-e ciency particulate air) lters 86 heparin epidural/intrathecal catheter removal 387 ushing implanted ports 916 'lock' 866 low molecular weight (LMWH) 387 maintaining VAD patency 866, 869 hepatitis B, transfusion-related 320 hepatitis C, transfusion-related 320 herbal medicines 680, 685 herpes zoster 82 Hickman lines see skin-tunnelled catheters high dependency unit (HDU), CPAP 448, 452 high-e ciency particulate air (HEPA) lters 86 high- ow oxygen therapy (HFOT) 444, 444-6 High Quality Care for All (Darzi 2008) 110 Hindus care after death 411
hemi-aesthesia 231 hemiparesis 231 HEPA (high-e ciency particulate air) lters 86 heparin epidural/intrathecal catheter removal 387 ushing implanted ports 916 'lock' 866 low molecular weight (LMWH) 387 maintaining VAD patency 866, 869 hepatitis B, transfusion-related 320 hepatitis C, transfusion-related 320 herbal medicines 680, 685 herpes zoster 82 Hickman lines see skin-tunnelled catheters high dependency unit (HDU), CPAP 448, 452 high-e ciency particulate air (HEPA) lters 86 high- ow oxygen therapy (HFOT) 444, 444-6 High Quality Care for All (Darzi 2008) 110 Hindu Council UK 421 Hindus care after death 411 washing and personal hygiene 336
hemi-aesthesia 231 hemiparesis 231 HEPA (high-e ciency particulate air) Iters 86 heparin epidural/intrathecal catheter removal 387 ushing implanted ports 916 'lock' 866 low molecular weight (LMWH) 387 maintaining VAD patency 866, 869 hepatitis B, transfusion-related 320 hepatitis C, transfusion-related 320 hepatitis C, transfusion-related 320 herbal medicines 680, 685 herpes zoster 82 Hickman lines see skin-tunnelled catheters high dependency unit (HDU), CPAP 448, 452 high-e ciency particulate air (HEPA) Iters 86 high- ow oxygen therapy (HFOT) 444, 444-6 High Quality Care for All (Darzi 2008) 110 Hindu Council UK 421 Hindus care after death 411 washing and personal hygiene 336 hirudoid 890
hemi-aesthesia 231 hemiparesis 231 HEPA (high-e ciency particulate air) lters 86 heparin epidural/intrathecal catheter removal 387 ushing implanted ports 916 'lock' 866 low molecular weight (LMWH) 387 maintaining VAD patency 866, 869 hepatitis B, transfusion-related 320 hepatitis C, transfusion-related 320 herbal medicines 680, 685 herpes zoster 82 Hickman lines see skin-tunnelled catheters high dependency unit (HDU), CPAP 448, 452 high-e ciency particulate air (HEPA) lters 86 high- ow oxygen therapy (HFOT) 444, 444-6 High Quality Care for All (Darzi 2008) 110 Hindu Council UK 421 Hindus care after death 411 washing and personal hygiene 336
hemi-aesthesia 231 hemiparesis 231 HEPA (high-e ciency particulate air) Iters 86 heparin epidural/intrathecal catheter removal 387 ushing implanted ports 916 'lock' 866 low molecular weight (LMWH) 387 maintaining VAD patency 866, 869 hepatitis B, transfusion-related 320 hepatitis C, transfusion-related 320 hepatitis C, transfusion-related 320 herbal medicines 680, 685 herpes zoster 82 Hickman lines see skin-tunnelled catheters high dependency unit (HDU), CPAP 448, 452 high-e ciency particulate air (HEPA) Iters 86 high- ow oxygen therapy (HFOT) 444, 444-6 High Quality Care for All (Darzi 2008) 110 Hindu Council UK 421 Hindus care after death 411 washing and personal hygiene 336 hirudoid 890 histamine 936
hemi-aesthesia 231 hemiparesis 231 HEPA (high-e ciency particulate air) Iters 86 heparin epidural/intrathecal catheter removal 387 ushing implanted ports 916 'lock' 866 low molecular weight (LMWH) 387 maintaining VAD patency 866, 869 hepatitis B, transfusion-related 320 hepatitis C, transfusion-related 320 hepatitis C, transfusion-related 320 herbal medicines 680, 685 herpes zoster 82 Hickman lines see skin-tunnelled catheters high dependency unit (HDU), CPAP 448, 452 high-e ciency particulate air (HEPA) Iters 86 high- ow oxygen therapy (HFOT) 444, 444-6 High Quality Care for All (Darzi 2008) 110 Hindus care after death 411 washing and personal hygiene 336 hirudoid 890 histamine 936 histology 511
hemi-aesthesia 231 hemiparesis 231 HEPA (high-e ciency particulate air) Iters 86 heparin epidural/intrathecal catheter removal 387 ushing implanted ports 916 'lock' 866 low molecular weight (LMWH) 387 maintaining VAD patency 866, 869 hepatitis B, transfusion-related 320 hepatitis C, transfusion-related 320 hepatitis C, transfusion-related 320 herbal medicines 680, 685 herpes zoster 82 Hickman lines see skin-tunnelled catheters high dependency unit (HDU), CPAP 448, 452 high-e ciency particulate air (HEPA) Iters 86 high- ow oxygen therapy (HFOT) 444, 444-6 High Quality Care for All (Darzi 2008) 110 Hindu Council UK 421 Hindus care after death 411 washing and personal hygiene 336 hirudoid 890 histamine 936 histology 511 history taking, pre-operative 790-1
hemi-aesthesia 231 hemiparesis 231 HEPA (high-e ciency particulate air) Iters 86 heparin epidural/intrathecal catheter removal 387 ushing implanted ports 916 'lock' 866 low molecular weight (LMWH) 387 maintaining VAD patency 866, 869 hepatitis B, transfusion-related 320 hepatitis C, transfusion-related 320 hepatitis C, transfusion-related 320 herbal medicines 680, 685 herpes zoster 82 Hickman lines see skin-tunnelled catheters high dependency unit (HDU), CPAP 448, 452 high-e ciency particulate air (HEPA) Iters 86 high- ow oxygen therapy (HFOT) 444, 444-6 High Quality Care for All (Darzi 2008) 110 Hindu Council UK 421 Hindus care after death 411 washing and personal hygiene 336 hirudoid 890 histamine 936 histology 511 history taking, pre-operative 790-1
hemi-aesthesia 231 hemiparesis 231 HEPA (high-e ciency particulate air) Iters 86 heparin epidural/intrathecal catheter removal 387 ushing implanted ports 916 'lock' 866 low molecular weight (LMWH) 387 maintaining VAD patency 866, 869 hepatitis B, transfusion-related 320 hepatitis C, transfusion-related 320 hepatitis C, transfusion-related 320 herbal medicines 680, 685 herpes zoster 82 Hickman lines see skin-tunnelled catheters high dependency unit (HDU), CPAP 448, 452 high-e ciency particulate air (HEPA) Iters 86 high- ow oxygen therapy (HFOT) 444, 444-6 High Quality Care for All (Darzi 2008) 110 Hindu Council UK 421 Hindus care after death 411 washing and personal hygiene 336 hirudoid 890 histamine 936 histology 511 history taking, pre-operative 790-1 HIV see human immunode ciency virus
hemi-aesthesia 231 hemiparesis 231 HEPA (high-e ciency particulate air) Iters 86 heparin epidural/intrathecal catheter removal 387 ushing implanted ports 916 'lock' 866 low molecular weight (LMWH) 387 maintaining VAD patency 866, 869 hepatitis B, transfusion-related 320 hepatitis C, transfusion-related 320 hepatitis C, transfusion-related 320 herbal medicines 680, 685 herpes zoster 82 Hickman lines see skin-tunnelled catheters high dependency unit (HDU), CPAP 448, 452 high-e ciency particulate air (HEPA) Iters 86 high- ow oxygen therapy (HFOT) 444, 444-6 High Quality Care for All (Darzi 2008) 110 Hindu Council UK 421 Hindus care after death 411 washing and personal hygiene 336 hirudoid 890 histamine 936 histology 511 history taking, pre-operative 790-1 HIV see human immunode ciency virus HLA (human leucocyte antigens) 303
hemi-aesthesia 231 hemiparesis 231 HEPA (high-e ciency particulate air) Iters 86 heparin epidural/intrathecal catheter removal 387 ushing implanted ports 916 'lock' 866 low molecular weight (LMWH) 387 maintaining VAD patency 866, 869 hepatitis B, transfusion-related 320 hepatitis C, transfusion-related 320 hepatitis C, transfusion-related 320 herbal medicines 680, 685 herpes zoster 82 Hickman lines see skin-tunnelled catheters high dependency unit (HDU), CPAP 448, 452 high-e ciency particulate air (HEPA) Iters 86 high- ow oxygen therapy (HFOT) 444, 444-6 High Quality Care for All (Darzi 2008) 110 Hindu Council UK 421 Hindus care after death 411 washing and personal hygiene 336 hirudoid 890 histamine 936 histology 511 history taking, pre-operative 790–1 HIV see human immunode ciency virus HLA (human leucocyte antigens) 303 Hollister barrier rings 193
hemi-aesthesia 231 hemiparesis 231 HEPA (high-e ciency particulate air) Iters 86 heparin epidural/intrathecal catheter removal 387 ushing implanted ports 916 'lock' 866 low molecular weight (LMWH) 387 maintaining VAD patency 866, 869 hepatitis B, transfusion-related 320 hepatitis C, transfusion-related 320 hepatitis C, transfusion-related 320 herbal medicines 680, 685 herpes zoster 82 Hickman lines see skin-tunnelled catheters high dependency unit (HDU), CPAP 448, 452 high-e ciency particulate air (HEPA) Iters 86 high- ow oxygen therapy (HFOT) 444, 444-6 High Quality Care for All (Darzi 2008) 110 Hindu Council UK 421 Hindus care after death 411 washing and personal hygiene 336 hirudoid 890 histamine 936 histology 511 history taking, pre-operative 790-1 HIV see human immunode ciency virus HLA (human leucocyte antigens) 303
hemi-aesthesia 231 hemiparesis 231 HEPA (high-e ciency particulate air) Iters 86 heparin epidural/intrathecal catheter removal 387 ushing implanted ports 916 'lock' 866 low molecular weight (LMWH) 387 maintaining VAD patency 866, 869 hepatitis B, transfusion-related 320 hepatitis C, transfusion-related 320 herbal medicines 680, 685 herpes zoster 82 Hickman lines see skin-tunnelled catheters high dependency unit (HDU), CPAP 448, 452 high-e ciency particulate air (HEPA) Iters 86 high- ow oxygen therapy (HFOT) 444, 444-6 High Quality Care for All (Darzi 2008) 110 Hindus care after death 411 washing and personal hygiene 336 hirudoid 890 histamine 936 histology 511 history taking, pre-operative 790-1 HIV see human immunode ciency virus HLA (human leucocyte antigens) 303 Hollister barrier rings 193 home
hemi-aesthesia 231 hemiparesis 231 HEPA (high-e ciency particulate air) Iters 86 heparin epidural/intrathecal catheter removal 387 ushing implanted ports 916 'lock' 866 low molecular weight (LMWH) 387 maintaining VAD patency 866, 869 hepatitis B, transfusion-related 320 hepatitis C, transfusion-related 320 hepatitis C, transfusion-related 320 herbal medicines 680, 685 herpes zoster 82 Hickman lines see skin-tunnelled catheters high dependency unit (HDU), CPAP 448, 452 high-e ciency particulate air (HEPA) Iters 86 high- ow oxygen therapy (HFOT) 444, 444-6 High Quality Care for All (Darzi 2008) 110 Hindu Council UK 421 Hindus care after death 411 washing and personal hygiene 336 hirudoid 890 histamine 936 histology 511 history taking, pre-operative 790-1 HIV see human immunode ciency virus HLA (human leucocyte antigens) 303 Hollister barrier rings 193 home assessment 16, 42
hemi-aesthesia 231 hemiparesis 231 HEPA (high-e ciency particulate air) Iters 86 heparin epidural/intrathecal catheter removal 387 ushing implanted ports 916 'lock' 866 low molecular weight (LMWH) 387 maintaining VAD patency 866, 869 hepatitis B, transfusion-related 320 hepatitis C, transfusion-related 320 hepatitis C, transfusion-related 320 herbal medicines 680, 685 herpes zoster 82 Hickman lines see skin-tunnelled catheters high dependency unit (HDU), CPAP 448, 452 high-e ciency particulate air (HEPA) Iters 86 high- ow oxygen therapy (HFOT) 444, 444-6 High Quality Care for All (Darzi 2008) 110 Hindu Council UK 421 Hindus care after death 411 washing and personal hygiene 336 hirudoid 890 histamine 936 histology 511 history taking, pre-operative 790-1 HIV see human immunode ciency virus HLA (human leucocyte antigens) 303 Hollister barrier rings 193 home assessment 16, 42 end-of-life care 42-5, 43-4, 404
hemi-aesthesia 231 hemiparesis 231 HEPA (high-e ciency particulate air) Iters 86 heparin epidural/intrathecal catheter removal 387 ushing implanted ports 916 'lock' 866 low molecular weight (LMWH) 387 maintaining VAD patency 866, 869 hepatitis B, transfusion-related 320 hepatitis C, transfusion-related 320 hepatitis C, transfusion-related 320 herbal medicines 680, 685 herpes zoster 82 Hickman lines see skin-tunnelled catheters high dependency unit (HDU), CPAP 448, 452 high-e ciency particulate air (HEPA) Iters 86 high- ow oxygen therapy (HFOT) 444, 444-6 High Quality Care for All (Darzi 2008) 110 Hindus care after death 411 washing and personal hygiene 336 hirudoid 890 histamine 936 histology 511 history taking, pre-operative 790-1 HIV see human immunode ciency virus HLA (human leucocyte antigens) 303 Hollister barrier rings 193 home assessment 16, 42 end-of-life care 42-5, 43-4, 404 enteral feeding 41-2, 298
hemi-aesthesia 231 hemiparesis 231 HEPA (high-e ciency particulate air) Iters 86 heparin epidural/intrathecal catheter removal 387 ushing implanted ports 916 'lock' 866 low molecular weight (LMWH) 387 maintaining VAD patency 866, 869 hepatitis B, transfusion-related 320 hepatitis C, transfusion-related 320 hepatitis C, transfusion-related 320 herbal medicines 680, 685 herpes zoster 82 Hickman lines see skin-tunnelled catheters high dependency unit (HDU), CPAP 448, 452 high-e ciency particulate air (HEPA) Iters 86 high- ow oxygen therapy (HFOT) 444, 444-6 High Quality Care for All (Darzi 2008) 110 Hindus care after death 411 washing and personal hygiene 336 hirudoid 890 histamine 936 histology 511 history taking, pre-operative 790-1 HIV see human immunode ciency virus HLA (human leucocyte antigens) 303 Hollister barrier rings 193 home assessment 16, 42 end-of-life care 42-5, 43-4, 404 enteral feeding 41-2, 298
hemi-aesthesia 231 hemiparesis 231 HEPA (high-e ciency particulate air) Iters 86 heparin epidural/intrathecal catheter removal 387 ushing implanted ports 916 'lock' 866 low molecular weight (LMWH) 387 maintaining VAD patency 866, 869 hepatitis B, transfusion-related 320 hepatitis C, transfusion-related 320 hepatitis C, transfusion-related 320 herbal medicines 680, 685 herpes zoster 82 Hickman lines see skin-tunnelled catheters high dependency unit (HDU), CPAP 448, 452 high-e ciency particulate air (HEPA) Iters 86 high- ow oxygen therapy (HFOT) 444, 444-6 High Quality Care for All (Darzi 2008) 110 Hindu Council UK 421 Hindus care after death 411 washing and personal hygiene 336 hirudoid 890 histamine 936 histology 511 history taking, pre-operative 790-1 HIV see human immunode ciency virus HLA (human leucocyte antigens) 303 Hollister barrier rings 193 home assessment 16, 42 end-of-life care 42-5, 43-4, 404 enteral feeding 41-2, 298 oxygen therapy 437-8, 440
hemi-aesthesia 231 hemiparesis 231 HEPA (high-e ciency particulate air) Iters 86 heparin epidural/intrathecal catheter removal 387 ushing implanted ports 916 'lock' 866 low molecular weight (LMWH) 387 maintaining VAD patency 866, 869 hepatitis B, transfusion-related 320 hepatitis C, transfusion-related 320 hepatitis C, transfusion-related 320 herbal medicines 680, 685 herpes zoster 82 Hickman lines see skin-tunnelled catheters high dependency unit (HDU), CPAP 448, 452 high-e ciency particulate air (HEPA) Iters 86 high- ow oxygen therapy (HFOT) 444, 444-6 High Quality Care for All (Darzi 2008) 110 Hindu Council UK 421 Hindus care after death 411 washing and personal hygiene 336 hirudoid 890 histamine 936 histology 511 history taking, pre-operative 790-1 HIV see human immunode ciency virus HLA (human leucocyte antigens) 303 Hollister barrier rings 193 home assessment 16, 42 end-of-life care 42-5, 43-4, 404 enteral feeding 41-2, 298 oxygen therapy 437-8, 440 parenteral nutrition 300
hemi-aesthesia 231 hemiparesis 231 HEPA (high-e ciency particulate air) Iters 86 heparin epidural/intrathecal catheter removal 387 ushing implanted ports 916 'lock' 866 low molecular weight (LMWH) 387 maintaining VAD patency 866, 869 hepatitis B, transfusion-related 320 hepatitis C, transfusion-related 320 hepatitis C, transfusion-related 320 herbal medicines 680, 685 herpes zoster 82 Hickman lines see skin-tunnelled catheters high dependency unit (HDU), CPAP 448, 452 high-e ciency particulate air (HEPA) Iters 86 high- ow oxygen therapy (HFOT) 444, 444-6 High Quality Care for All (Darzi 2008) 110 Hindu Council UK 421 Hindus care after death 411 washing and personal hygiene 336 hirudoid 890 histamine 936 histology 511 history taking, pre-operative 790-1 HIV see human immunode ciency virus HLA (human leucocyte antigens) 303 Hollister barrier rings 193 home assessment 16, 42 end-of-life care 42-5, 43-4, 404 enteral feeding 41-2, 298 oxygen therapy 437-8, 440 parenteral nutrition 300 specialist ongoing care at 41-2
hemi-aesthesia 231 hemiparesis 231 HEPA (high-e ciency particulate air) Iters 86 heparin epidural/intrathecal catheter removal 387 ushing implanted ports 916 'lock' 866 low molecular weight (LMWH) 387 maintaining VAD patency 866, 869 hepatitis B, transfusion-related 320 hepatitis C, transfusion-related 320 hepatitis C, transfusion-related 320 herbal medicines 680, 685 herpes zoster 82 Hickman lines see skin-tunnelled catheters high dependency unit (HDU), CPAP 448, 452 high-e ciency particulate air (HEPA) Iters 86 high- ow oxygen therapy (HFOT) 444, 444-6 High Quality Care for All (Darzi 2008) 110 Hindu Council UK 421 Hindus care after death 411 washing and personal hygiene 336 hirudoid 890 histamine 936 histology 511 history taking, pre-operative 790-1 HIV see human immunode ciency virus HLA (human leucocyte antigens) 303 Hollister barrier rings 193 home assessment 16, 42 end-of-life care 42-5, 43-4, 404 enteral feeding 41-2, 298 oxygen therapy 437-8, 440 parenteral nutrition 300
hemi-aesthesia 231 hemiparesis 231 HEPA (high-e ciency particulate air) Iters 86 heparin epidural/intrathecal catheter removal 387 ushing implanted ports 916 'lock' 866 low molecular weight (LMWH) 387 maintaining VAD patency 866, 869 hepatitis B, transfusion-related 320 hepatitis C, transfusion-related 320 hepatitis C, transfusion-related 320 herbal medicines 680, 685 herpes zoster 82 Hickman lines see skin-tunnelled catheters high dependency unit (HDU), CPAP 448, 452 high-e ciency particulate air (HEPA) Iters 86 high- ow oxygen therapy (HFOT) 444, 444-6 High Quality Care for All (Darzi 2008) 110 Hindu Council UK 421 Hindus care after death 411 washing and personal hygiene 336 hirudoid 890 histamine 936 histology 511 history taking, pre-operative 790-1 HIV see human immunode ciency virus HLA (human leucocyte antigens) 303 Hollister barrier rings 193 home assessment 16, 42 end-of-life care 42-5, 43-4, 404 enteral feeding 41-2, 298 oxygen therapy 437-8, 440 parenteral nutrition 300 specialist ongoing care at 41-2

Home Oxygen Order forms 35, 41
honesty 111
honey 940
hospital-acquired infections <i>see</i> healthcare- associated infections
Hospital Chaplaincies Council <b>410</b> , 421
hospital readmission rates 39
host, susceptible 56
hot packs see heat therapies
housing, suitability for discharge 42
5-HT3 antagonists <b>136</b> 5-HT4 receptor agonists <b>178</b> , 179
Human Fertilisation and Embryology Acts
548–9
Human Fertilisation and Embryology Authority
(HFEA) 548, 549, 587
human immunode ciency virus (HIV) 88, 89
post-exposure prophylaxis 89
transmission in blood products 320 human leucocyte antigens (HLA) 303
human papillomavirus (HPV) testing 551
human T cell leukaemia/lymphoma virus type
1 (HTLV-1) 320
humidi cation 230, 441-4
complications 444
CPAP 448
equipment 442, 442
oxygen therapy 440 problem solving <b>443</b>
procedure guideline 443
rationale 441
tracheostomy/laryngectomy patients 474
humidi ers 442
aerosol 442
blockage 443
cold water bubble 442, <i>442</i> water chamber <i>438</i> , 442, 448
humidity 441
humour, using 372
hyaluronidase
extravasation injuries 771, 771, 775, 777
subcutaneous infusions 733, 734
hydration
arti cial, at end of life 405 assessment <b>14–15</b> , 333
see also uid intake
hydrocolloid wound dressings 940
hydrocortisone cream 771, 775
hydro bre wound dressings 940
Hydroframe 193
hydrogel-coated catheters 148–9
hydrogel wound dressings <b>940</b> hydromorphone 371
hydrostatic pressure 254
hygiene
bedbathing see bedbathing
food 58, 86, 87
managed as a managed browless
personal see personal hygiene
see also cleaning
see also cleaning Hygiene Code of Practice (2010) 58, <b>59</b>
see also cleaning Hygiene Code of Practice (2010) 58, <b>59</b> hyperalgesia 361
see also cleaning Hygiene Code of Practice (2010) 58, <b>59</b> hyperalgesia 361 hyperbaric respiratory therapy 447
see also cleaning Hygiene Code of Practice (2010) 58, <b>59</b> hyperalgesia 361
see also cleaning Hygiene Code of Practice (2010) 58, <b>59</b> hyperalgesia 361 hyperbaric respiratory therapy 447 hypercalcaemia <b>535, 811</b> hypercapnia 434, 441, 622–3 hyperglycaemia 646–7, <i>647</i>
see also cleaning Hygiene Code of Practice (2010) 58, <b>59</b> hyperalgesia 361 hyperbaric respiratory therapy 447 hypercalcaemia <b>535</b> , <b>811</b> hypercapnia 434, 441, 622–3 hyperglycaemia 646–7, <i>647</i> parenteral nutrition 302, 647
see also cleaning Hygiene Code of Practice (2010) 58, <b>59</b> hyperalgesia 361 hyperbaric respiratory therapy 447 hypercalcaemia <b>535</b> , <b>811</b> hypercapnia 434, 441, 622–3 hyperglycaemia 646–7, <i>647</i> parenteral nutrition 302, 647 hypergranulation, gastrostomy/jejunostomy
see also cleaning Hygiene Code of Practice (2010) 58, <b>59</b> hyperalgesia 361 hyperbaric respiratory therapy 447 hypercalcaemia <b>535</b> , <b>811</b> hypercapnia 434, 441, 622–3 hyperglycaemia 646–7, <i>647</i> parenteral nutrition 302, 647 hypergranulation, gastrostomy/jejunostomy stoma site 293
see also cleaning Hygiene Code of Practice (2010) 58, 59 hyperalgesia 361 hyperbaric respiratory therapy 447 hypercalcaemia 535, 811 hypercapnia 434, 441, 622–3 hyperglycaemia 646–7, 647 parenteral nutrition 302, 647 hypergranulation, gastrostomy/jejunostomy stoma site 293 hyperkalaemia 488, 535, 811
see also cleaning Hygiene Code of Practice (2010) 58, <b>59</b> hyperalgesia 361 hyperbaric respiratory therapy 447 hypercalcaemia <b>535, 811</b> hypercapnia 434, 441, 622–3 hyperglycaemia 646–7, 647 parenteral nutrition 302, 647 hypergranulation, gastrostomy/jejunostomy stoma site 293 hyperkalaemia 488, <b>535, 811</b> transfusion-associated 323
see also cleaning Hygiene Code of Practice (2010) 58, 59 hyperalgesia 361 hyperbaric respiratory therapy 447 hypercalcaemia 535, 811 hypercapnia 434, 441, 622–3 hyperglycaemia 646–7, 647 parenteral nutrition 302, 647 hypergranulation, gastrostomy/jejunostomy stoma site 293 hyperkalaemia 488, 535, 811 transfusion-associated 323 hyperlipidaemia, blood glucose monitoring and 648
see also cleaning Hygiene Code of Practice (2010) 58, 59 hyperalgesia 361 hyperbaric respiratory therapy 447 hypercalcaemia 535, 811 hypercapnia 434, 441, 622–3 hyperglycaemia 646–7, 647 parenteral nutrition 302, 647 hypergranulation, gastrostomy/jejunostomy stoma site 293 hyperkalaemia 488, 535, 811 transfusion-associated 323 hyperlipidaemia, blood glucose monitoring and 648 hypernatraemia 535, 811
see also cleaning Hygiene Code of Practice (2010) 58, 59 hyperalgesia 361 hyperbaric respiratory therapy 447 hypercalcaemia 535, 811 hypercapnia 434, 441, 622–3 hyperglycaemia 646–7, 647 parenteral nutrition 302, 647 hypergranulation, gastrostomy/jejunostomy stoma site 293 hyperkalaemia 488, 535, 811 transfusion-associated 323 hyperlipidaemia, blood glucose monitoring and 648 hypernatraemia 535, 811 hyperpyrexia 636
see also cleaning Hygiene Code of Practice (2010) 58, 59 hyperalgesia 361 hyperbaric respiratory therapy 447 hypercalcaemia 535, 811 hypercapnia 434, 441, 622–3 hyperglycaemia 646–7, 647 parenteral nutrition 302, 647 hypergranulation, gastrostomy/jejunostomy stoma site 293 hyperkalaemia 488, 535, 811 transfusion-associated 323 hyperlipidaemia, blood glucose monitoring and 648 hypernatraemia 535, 811 hyperpyrexia 636 hypertension 611–12
see also cleaning Hygiene Code of Practice (2010) 58, 59 hyperalgesia 361 hyperbaric respiratory therapy 447 hypercalcaemia 535, 811 hypercapnia 434, 441, 622–3 hyperglycaemia 646–7, 647 parenteral nutrition 302, 647 hypergranulation, gastrostomy/jejunostomy stoma site 293 hyperkalaemia 488, 535, 811 transfusion-associated 323 hyperlipidaemia, blood glucose monitoring and 648 hypernatraemia 535, 811 hyperpyrexia 636



hypertension (continued) primary 611 secondary 611 hyperthermia 636, 636, 640 post-operative **832** see also pyrexia hyperthyroidism 636 hypertonia 232 hypertonic contraction 780, 780 hyperventilation 115, 626 central neurogenic 658 hypervolaemia 265 see also uid overload hyphae, fungal 54 hypocalcaemia 535, 811 hypodermis 936 hypodermoclysis (subcutaneous uid administration) 733 procedure guideline 734-6 hypoglossal nerve (XII) 656 hypoglycaemia 302, 647 hypokalaemia 488, **535**, **811** hyponatraemia **535**, **811** hypophosphataemia 302 hypotension 611 epidural/intrathecal analgesia-related 384, 385, 386 management 618 orthostatic *see* orthostatic hypotension post-operative **831**, 834–5 hypothalamus, thermoregulation 634 hypothermia 634-6 cardiopulmonary arrest 488 management 640 transfusion-associated 323 unplanned perioperative 635–6, 829, **832** hypothyroidism 636 hypotonic contraction 780, **780** hypoventilation 626, **831** hypovolaemia 221, 265-6 arterial cannulation-related 925 cardiopulmonary arrest 487-8 uid therapy algorithm 258 post-operative 831 see also blood loss; dehydration hypovolaemic shock post-operative 834-5 pulse monitoring 602 hypoxia 432, 622 anaemic 622 cardiopulmonary arrest 487 histotoxic 622 hypoxaemic 622 ischaemic 622 spinal cord compression/injuries 245 tracheal suctioning 479 hypoxic drive 441, 831 IBCT error see incorrect blood component transfused error ibuprofen 369 idarubicin, extravasation 771, 775 identi cation, patient administration of medicines 683-4

IBCT error see incorrect blood componer transfused error ibuprofen 369 idarubicin, extravasation 771, 775 identi cation, patient administration of medicines 683–4 after death 418 blood transfusions 312, 317–18 surgery 799, 800, 813 ileal conduit 171, 190 post-operative function 197–8 urine sampling from 569–70 see also urinary diversion; urostomy ileostomy 190 dietary restrictions 198 permanent (end) 190, 190 post-operative function 197 pouches 191, 192, 197 temporary (loop) 190 see also stoma(s)

bind 980

Ileostomy and internal pouch support group ileum 140 ileus, paralytic 175-6, 853-4 illness memoirs 112  $imaging \ see \ radiological \ investigations$ immobility complications 209-10, 221 post-operative patients 854-5 unconscious patients 221 see also moving and positioning immune-modulating enteral feeds 280 immune modulation, transfusion-related 321 immunocompromised patients blood transfusion 319-20 diet 86 discharge advice 86-7 fungal infections 55 intramuscular injections 741 protective isolation 81, 86-8 scabies 55 temperature monitoring 636-7 wound infections 941 implanted devices deceased patients 414 magnetic resonance imaging and 586 implanted ports **862**, *915*, 915–18 accessing 915–18 problem solving **918** procedure guideline 916–18, *918* complications 918 ushing 866, 916, 917, 918, 918 indications 915 insertion methods 915 non-coring needles 916, 916 ongoing care 918 removal 918 types and designs 916, 916 urokinase instillation 874 inattention, sensory/motor 235 incidents medication 687 reporting 687 incongruence 100 incontinence falls risk 212 skin care 142, 333 see also faecal incontinence; urinary incontinence incontinence-associated dermatitis (IAD) incorrect blood component transfused (IBCT) error 319, 321, 322 prevention 312, 316, *322* Independent Mental Capacity Advocacy Service 34, 123 independent prescribing 679, 680 indirect contact, transmission via 57 induction anaesthetics 814 infection(s) 52-7 abdominal paracentesis-related 401 arterial cannulas 924-5 bloodborne see bloodborne infections causes 52-6 chain of 56, 56, 56 continuous peripheral nerve blocks 392 CPR-related risks 491, 492, 502 CVAD-related see central venous access device (CVAD)-related infections endogenous 57, 86 exogenous 57, 86 gastrostomy/jejunostomy site 293

mechanisms 56 modes of transmission 57 noti able 415 pulse monitoring 602 pyrexia 636 source isolation see source isolation sources 57 symptoms 57 temperature monitoring 637 tracheostomy patients 484 transfusion-transmitted 320-1 venepuncture site 524 wound see wound infections see also sepsis infection prevention and control 49-92 aseptic technique 78-80 assessment and recording tools 60 blood components for transfusion 304-6 competencies 58 contraindications 58 CPR 491 deceased patients 414, 415 de nitions 50, **50–1** diarrhoea 173 equipment 58-60 evidence-based approaches 57-8 high-impact interventions 60 indications 58 inoculation injuries 88–9 intravenous drug administration 748 legislation and regulation 58, **59** operating theatre 816–17, 819–20 patient education 60-1 procedure guidelines 61–77, 78–80, 83–6, 87-8, 92 protective isolation 86-8 rationale 57–8 source isolation 80–6 specimen handling 512–13 tracheal suctioning 476-7 vascular access devices 864-5 waste management 89-92 infection prevention and control team (IPCT) 58 infectious agents 52–6, **56** de ned **50** identi cation 510-11 mechanisms of infection 56 modes of transmission 57 see also bacteria; fungi; parasites; prions; viruses infectious diseases deceased patients with 415 isolation of patients with see source isolation pleural e usions 454 . see also speci c diseases inferior vena cava (IVC) 864 infertility, male factor 548 Infertility Network UK 587 in Itration (drugs/solutions into tissues) **766**, 767 management 774 prevention 768-9 in ammation, wound 938, 941 in ammatory phase, wound healing 936-7, in uenza, pandemic 85 information assessing ability to comprehend 13 con dentiality 103 giving 110-13

at end of life 406

education

sharing

pre-operative 797-8, 798

see also communication; patient

principles 111, **111–12** 

healthcare-associated see healthcare-

associated infections

lumbar puncture-related 547

indicators and e ects 57

lumbar puncture site 543

discharge planning 38	multidose preparations 722, 724-6	intracytoplasmic sperm injection (ICSI) 549
sources 112	reducing pain of 722, <b>722</b>	intradermal injections 729–31
written, producing 112 infraclavicular block <b>389</b>	routes <b>719,</b> 728 single-dose preparations 722, 723–4	needle size 720, 729 procedure guideline 729–31, <i>731</i>
infusion(s) 719–67	subcutaneous 731–3	intramuscular (IM) injections 739–42
de ned 719	inner ear 350, <i>350</i>	needles 720–1, 741
parenteral 722	innominate (brachiocephalic) veins 863, 863	opioid analgesics 368
routes <b>719</b> , 728	inoculation injuries 57, 88–9	procedure guideline 741–2
see also intravenous infusions;	complications 89	sites 739–41, 740
subcutaneous infusions infusion containers/bags	management <b>89</b> prevention <b>89,</b> 749	technique 741 volume 739–40
changing 748, 758–9	safety needles for preventing 721, 721	Z-track technique 741
height 752	during venepuncture 516, <b>523</b>	intraoperative care 813–33
infusion devices 752-6	INR see International Normalized Ratio	anaesthesia 813-16
ambulatory 755–6	insects	de ned 813-14
blood transfusion 311	infestations 55	infection control and asepsis 816–17,
gravity 752–3 improving safety 750	vector transmission 57 inspection, visual 20	819–20 moving and positioning 817–19, <i>819</i> , 820
MHRA classi cation 757, <b>759</b>	abdomen 31, 32–3	objectives 814
occlusion by brin <b>766</b>	cardiovascular examination 26–7, 29	operating theatre 816–26
paediatric patients 757	pressure areas 952	post-anaesthetic care unit 826–33
problem solving <b>766–7</b>	respiratory examination 22, 25	Surgical Safety Checklist 814, <b>815,</b> 816
selection criteria <b>750</b> , 756–7, 760	VAD insertion sites 864	intraoperative cell salvage (ICS) 306
specialist 755–6	veins 515	intraosseous drug administration 743–7
subcutaneous infusions 734	inspiratory capacity (IC) 622, 623	complications 747
user errors and safe use <b>749</b> , 749–50 winged <i>see</i> winged infusion devices	inspiratory capacity (IC) 622, <b>623</b> inspiratory reserve volume (IRV) 622, <b>623</b>	needle insertion, procedure guideline 743–6, 745
see also infusion pumps	Institute for Healthcare Improvement 781	needle removal, procedure guideline 746
infusion uids	insulin	needle selection 743, <b>743</b> , <i>745</i>
e ects on ow rate 752	continuous subcutaneous infusion 733	intraperitoneal drug administration, ascites
visual inspection 748, 758	de ciency 646, <i>647</i>	398
see also intravenous uids	glucose regulation 646	intrapleural drains see chest drains
infusion pumps 753–5 accuracy of delivery 753	intensive treatment 648 subcutaneous injection 731, 733	intrapleural pressure 453, 619, <i>619</i> intrathecal analgesia 376–88
air-in-line detectors 753, <b>766</b>	syringes 720	assessing sensory blockade 385, 388
antisiphonage 753	integrity, personal 970	procedure guideline 381-2
discharge home with 42	Intensive Care Society (ICS)	bolus injections (top-up) 379
epidural analgesia 755, <i>755</i>	tracheostomy guidelines 471, 481	complications 388
improving safety 750	transferring critically ill patients 502	continuous infusion 379, 388
MHRA categories 757, <b>759</b>	intercostal muscles 619, 620	contraindications 379
occlusion response and pressure 753	intercostal nerves 655	drug-related side-e ects 381, 385–6, <b>386–7</b>
parenteral nutrition 300 problem solving <b>766–7</b>	interdental cleaning 355, <i>355</i> , 358, <i>359</i> intermediate care 40	drugs used 379–80, 381 equipment 380–1
safety software 753–4	intermittent pneumatic compression devices	indications 378–9
specialist 755-6	800, 819	monitoring <b>384–5</b> , 386
syringe see syringe pumps	intraoperative use 820, 822, <i>822</i>	patient preparation 381
user errors and safe use 749–50	intermittent self-catheterization (ISC) 155–7	problem solving <b>383–5</b>
volumetric 754, 754	continent urinary stoma 171, 171–2 procedure guideline 172	procedure guidelines 381–3 safety checks 387, <b>388</b>
inhalation <i>see</i> inspiration inhalational anaesthetics 814, 820	equipment 155-6	training/competency 380
inhalational analgesia <i>see</i> Entonox	indications 155	intrathecal catheters 380
inhalation route of drug administration	procedure guidelines 156-7	bacterial lters see bacterial lters, epidural/
708–12	internal jugular vein 27, <i>27</i> , 863, <i>864</i>	intrathecal
complications 712	catheterization 904	exit site dressings 381
equipment 708–9	procedure guideline 906–7	procedure guideline 382
methods of aerosol production 708 patient education 709–10	ultrasound localization 894 International Association for the Study of Pain	granuloma 385 removal
patient education 700 To	(IASP) 360, 362	anticoagulated patients 387
	International Liaison Committee on	procedure guideline 383
	Resuscitation (ILCOR) 489	siting 381, <b>381</b>
	International Normalized Ratio (INR) 534,	intrathecal central nerve blocks see spinal
	810	blocks
	internet blogs 112	intrathecal drug administration 543, 728–9
	interpreters 104 interscalene block <b>389</b>	chronic pain 378, 388 indications 728
	interstitial space 254	safety 544, 728–9, <b>729</b>
	interviews, assessment 11	intrathecal (subarachnoid) space 376, 377, 377
	intestinal failure 300	intravascular space 254
	intestinal obstruction see bowel obstruction	intravenous access see venous access
	intoxications, cardiopulmonary arrest 488	intravenous bolus injections 748
	intra-arterial drug administration 728 accidental 925	extravasation management 773–4
	intra-articular drug administration 728	procedure guideline 763–5 intravenous cannulation <i>see under</i> peripheral
	intracellular uid (ICF) 254	cannulas
	intracranial pressure (ICP), raised	intravenous drug administration 747–81
	risks of lumbar puncture 543, <b>546,</b> 547	asepsis/prevention of infection 748
	tracheal suctioning 479	complications 767–81
	vital signs 659	drug compatibilities 748

bind 981 24 December 2014 5:07 PM

intravenous drug administration (continued) equipment 750-6 errors 749 methods 747-8 nurse's responsibilities 747 pain management 368 with parenteral nutrition 300 patient comfort 749 problem solving 765-7 procedure guidelines 757-9, 760-5 safe practice 748-9, 749 see also intravenous infusions; intravenous injections intravenous uids administration sets 750, 750 colloids vs crystalloids 259 ow rates and factors in uencing 752-3 infusion devices 752-4 osmolarity 256 post-operative 836 reducing risk of infection 748 visual inspection 748, 758 see also uid replacement; infusion uids intravenous infusions 747-81 blood pressure measurement and 616 competencies 868, 868 complications 767-81 continuous 747 changing administration sets 748 ow rate calculations 752 to keep vein open (KVO) 866 pain management 368 procedure guideline 757-9 drug compatibilities 748 drug injections into 748 equipment 750-6 errors and safe practice **749**, 749–50 ow control complications 749–50, **750** groups at risk **749** ow rates calculations 752 factors a ecting 752-3 slowing/stopping 765-6 intermittent 747 changing administration sets 748 ow rate calculations 752 procedure guideline 760-2 maintaining VAD patency 865-6 monitoring 767 opioid analgesics 368 post-anaesthesia care 830 problem solving **765–7** reducing risk of infection 748 vesicant drug administration 769 intravenous injections 747–67 complications 767-81 direct intermittent 747-8 procedure guideline 763-5 intravenous push 748 procedure guideline 763-5 intraventricular drug administration 728, 728 introducers 495, 496 investigations see diagnostic tests iron overload 323 irritant contact dermatitis, latex allergy 808 irritation, surgical drain exit site 849 ischaemia, arterial catheter-related 925 care after death 411 washing and personal hygiene 336 Isogel 177 isolation 51 see also protective isolation; source isolation isothermic point 441 isotonic uid expansion 779-80, 780

see also uid overload ispaghula husk 177–8

Jackson silver tracheostomy tube 471-2, Jainism 421 jargon 104, 111, 112 jaw thrust 493 Jehovah's Witnesses 421 blood transfusion 310-11 care after death 412 jejunostomy 279, 288-94 accidental tube removal 294 complications 293-4 post-operative care 293 tube care 288, 293 procedure guideline 292 jejunum 140 jewellery deceased patients 418 hand hygiene and 61, 69 removal for X-rays 586 surgical patients 812 joints 208, *209* protection, neurological patients 231-2 restricted range of movement 211, 232 surgical replacement 78 trauma, moving unconscious patients 224 Judaism, care after death 412 jugular venous pressure (JVP), measurement 27, 27, 29 Kapitex Tracheotwist fenestrated tracheostomy tube 471, 471 keep vein open (KVO) 866 alerts 766 kidneys 138-9 blood pressure regulation 613 uid balance regulation 254-5 physical examination 33 urine formation 640-1, 641 knee-jerk re ex 664 knee joint 209 knowledge propositional and non-propositional 3 Knowledge and Skills Framework, communication 105, 105 Korotko sounds 614, **614**, *614* auscultatory gap 614, **614**, **617** in children 613 inaudible or weak 618 Kussmaul breathing 626 kyphoscoliosis, thoracic 23 labelling blood pack 315 blood samples for grouping 311, 314 semen specimens 549 specimens 513-14 laboratory specimen collection see specimen collection laboratory tests, pre-operative **794–5** labour, epidural analgesia 379 lacrimal apparatus 341, 342 lactation, Entonox use 392 lactulose 178, 178 lancets 649 language anatomy and physiology 125 disorders 124 technical 104, 111 written information 112 language barriers/di culties 104 blood transfusion **318**  $neurological\ assessment\ 662,\ \textbf{665}$ laparoscopic surgery 817, 817 equipment 823, 823-4, 824 large intestine 139, 141 laryngeal mask airway (LMA) 495, 495 laryngeal spasm, post-operative **831** laryngectomy 467–84

de ned 467 dysphagia 278 emergencies 484, 486 equipment 469, 473 humidi cation 474 stoma 468 stoma button 473, 474 tubes 471, 473, 474 see also tracheostomy laryngectomy box 469 laryngoscope 495, 496 light not working **501** larynx 467, 468 Lasting Power of Attorney 122 last o ces see death, care after lateral position, surgical patients 825 lateral surface transfer, unstable spinal cord compression 236 latex 807 allergy 749, 808 pre-operative actions 807-8, 808 risk factors 807–8 gloves 60, 807 urinary catheters 148 laundry see linen/laundry laxatives 177, 177-9, 178 abuse 177 bulking agents 177, 177-8, 178 opioid-treated patients 369 osmotic agents 177, 178, 178 stimulant 177, 178, 178 stool softeners 177, 178, 178 laying out 413 see also death, care after L-dopa **644** lean body mass 267 learning disabilities communication issues 104 discharge planning 34 hearing problems 350–1 information giving 112 pain assessment 364, 365 Leeds Assessment of Neuropathic Symptoms and Signs (LANSS) 365 left ventricular movements, palpation 27 leg see lower limb lemon and glycerine swabs, dry mouth 356 leucoagglutination 321 leucocyte esterase reagent strips 644 leucocytes see white blood cells leucopheresis 306 levomepromazine 136, 739 Lewy body dementia 123 lice 55, 334 lidocaine 150–1, 879–80 lifts, chest 27 ligaments 208, *209* lighting eye care 344 operating theatre 823, 823 pulse oximetry and 626 light microscopy see microscopy limbs assessment, neurological 657-8, 663-4 elevation, extravasation injuries 774 during surgery 819, 819 unconscious patients 223, 223 see also lower limb; upper limb Limone 191, 193 linctuses 698 linear model of communication 99 linen/laundry foul, infected or infested 91 procedure guideline 92 infected patients 82-3 soiled, management 91–2 lipidaemia, in diabetes 646, *647* 



 $\bigoplus$ 



lips 352, 352 method 544 Entonox 393 liquid-based cytology (LBC), cervical smears needles 544, 721, 721 operating theatre sta 817 551, 554-5 problem solving 546 oxygen see oxygen masks pocket, with oxygen port 493, 493 ventilation, CPR 491, 491 liquid medications procedure guideline 544-6, 546 for injection 721 lung(s) preparation, procedure guideline 722–3 oral administration **697**, 698, 700 anatomy *21*, 21–2 auscultation 26, 29 mass peristalsis 141 masturbation, semen collection 548, 550 liquid para n 178, 178 collapse 453, 455 mattresses, pressure-relieving see pressurelistening 100, 100, 107 compliance (elasticity) 447 relieving devices/mattresses lithotomy position 819, 819 expansion therapy, CPAP 447, 448 maturation phase, wound healing 937, 938 liver 583-4 gaseous exchange 432-3, 433, 622 maxillofacial injuries 392 dysfunction, parenteral nutrition 300–2 examination 31–2, 33 liver biopsy 583–5 complications 585 irritant receptors 621 McGill forceps 495, 495 McGill Pain Questionnaire (MPQ) 364 ventilation 432, 618-19, 619 McKinley T34 syringe pump 734 ventilation/perfusion matching 225 procedure guideline 736–9 meals 272 volumes and capacities 622, 622, 623 equipment 584, 584 lying down methods 584 to sitting up, procedure guideline 216-17, oral drug administration and 697 liver function tests **301**, 534, **795** patients in isolation 80 Liverpool Care Pathway (LCP) 406 see also side-lying position; supine position see also eating; feeding; food Lloyd Davies position 819, 819 lymph nodes mealtimes, protected 275 local anaesthesia 371 mean arterial pressure (MAP) 612 head and neck, examination 22, 23, 25 abdominal paracentesis 398 arterial cannulation 922 supraclavicular, inspection 32 measles 82 meatus, urinary see urethral meatus lymphocytes mechanical ventilation 221, 447 arterial puncture 529, 531 in CSF 543 chest drain insertion 459 total count 268 tracheostomy 467, 468 CVC insertion 906 see also ventilated patients extravasation injury management 777 Macmillan Cancer Support 587 median cubital vein liver biopsy 585 macrogols 178 cannulation 894, 894 peripheral cannulation 879-80 macrophages 936-7, 937 venepuncture 514, 514 Medical Certi cate of Cause of Death (MCCD) PICC insertion 895, 898, 900 macula lutea 341 removal of skin-tunnelled catheters 913 macular degeneration, age-related 343 404, 414 medical devices suturing 956 magnesium salts, laxative 178 see also topical anaesthesia magnesium sulphate 497 deceased patients 414, 415, 417 local anaesthetic nerve blocks 388-91 magnetic resonance imaging (MRI) 586-7 de ned 676 local anaesthetics 371 major incidents, blood transfusions 317 incorporating or for administering medicines epidural/intrathecal 368, 379-80, 381 malaria 320 moving and positioning aspects 211 see also implanted devices side-e ects 384, 385-6, 386-7 male patients history of introduction 814 hyaluronidase interaction 771 catheterized, meatal cleaning 160 Medical Devices Agency (MDA) see Medicines cystoscopy 583 mechanism of action 389 facial shaving 339 and Healthcare products Regulatory ophthalmic use 714 intermittent self-catheterization, procedure peripheral nerve/spinal blocks 389 guideline 156 medical emergency team (MET) scoring 596 systemic toxicity 390, 391 midstream specimen of urine 566-7 Medic-Alert Foundation 199 topical use *see* topical anaesthesia local authorities 40, 404 respiratory volumes and capacities 623 medical examiners (ME) 414-15 semen collection 547–50 medical history 790 medication 684–5 log rolling 236, 239 urinary catheterization 150–1, **158** cervical spinal instability 237–8 discharge considerations 42 procedure guideline 151-3 thoracolumbar spinal instability 242-3 urinary incontinence 144-6 at end of life 407 London Holistic Needs Assessment tool 106 male urethra 582-3 history, pre-operative 791 long-chain triglycerides (LCT) 274 malignant disease see also medicines; medicines long lines (midclavicular catheters) 893 ascites 397 administration medication errors 682, 685 controlled drugs 694 loop of Henle 641, 641 hypercalcaemia 535 loperamide 174, 197 pleural e usions **454**, 454–5 dose calculations 687 lotions 702 malignant hyperpyrexia 832 intrathecal chemotherapy 728-9 lower limb malnutrition assessment 267-8 amputation 246, 247, 248 intravenous drugs 749 see also amputation biochemical investigations 268 key actions for preventing 687 blood pressure measurement 614 clinical features 268 reporting 687 examination 27, 29 screening tools 268-72 types 683 Malnutrition Universal Screening Tool (MUST) medication incidents 687 see also foot lower motor neurons (LMNs) 235 medicinal products, de ned 676 medicine pots 699, *699* 272 low molecular weight heparin (LMWH) 387, malodour see odour Management of Health and Safety at Work medicines 675-781 lozenges 698 Regulations (MHSWR) 119 adherence 687 LSD (lysergic acid diethylamide) **692** Luer-Lok ttings *497*, 865 manual handling adverse reactions see adverse drug reactions de ned 208 a ecting urinalysis results 644 Luer-Lok syringes 720, 720 devices, pressure area care 954 containers 682 operating theatre 820 subcutaneous infusions 734, 737 contraindications 676 risk assessment 210, 210 controlled see controlled drugs Luer-Slip syringes 720, 720 lumbar nerves 655 sources of guidance 210-11 de ned 676 lumbar plexus 655 see also moving and positioning; transfers dispensing 681 manuka honey 940 lumbar plexus block 389 disposal of unwanted 91 lumbar puncture 541-7 marriages, at end of life 405 dose calculations 685, 686 anatomy 542, 542 indications 676 masks in Itration (into tissues) 766, 767 complications 547 CPAP 446, 448 contraindications 543 legal categories 677 disposable drug administration 543, 728 infection prevention and control 60 o label 680, 681 indications 543 procedure guideline 67, 68 patient's own 681

bind 983 24 December 2014 5:07 PM

medicines (continued) perioperative guidelines 792-3 prescribing see prescribing reconciliation 680–1, 688 safe and secure handling 682, 682 security 681 side-e ects see adverse drug reactions stability 681-2 stock control 682 storage 681-2 supply 680–2 trail, activities in **682** unlicensed 680, 681 Medicines Act 1968 677, 690 medicines administration 682-781 accountability for 682 con rming allergy status 684 controlled drugs **692**, 693, 694–5 covert 698-9 delegation 687 errors see medication errors intraosseous 743–7 intravenous *see* intravenous drug administration key actions to improve safety 687 nasal 716-17 ophthalmic 712-16 oral 697-702 otic 717-19 parenteral 697, **697,** 719 patient denti cation 683–4 pulmonary 708–12 record of 686 rectal 705-6 in relation to meals 275 'rights' 682, 683 routes 697, **697** self-administration 687–90, **688, 689** single or double checking 686–7 topical 702-4 transdermal 704-5 vaginal 706-8 verbal orders 680 via enteral feeding tubes 286, 293, 296-8 see also medication medicines administration record (MAR) 42 Medicines administration record (MAR) 42
Medicines and Healthcare products Regulatory
Agency (MHRA) 677, 781
blood glucose testing 648–9 blood transfusion safety 310 chest drain insertion 455, 456 classi cation of infusion devices 757, 759 de nition of medicines management 676 heat patches or packs 373 intrathecal chemotherapy guidance 729 safe use of infusion devices 749, 749 sphygmomanometers 614-15 thermometers 637, 638 unlicensed and o -label medicines 680, Yellow Card Scheme 680, 686 medicines management 675–781 de ned 676 legislation and regulation 676-80 medium-chain triglycerides (MCT) 274, 280 medulla oblongata 653, 654 respiratory centres 620 Meigs' syndrome **454** membranes, cellular structure 256 transport and movement across 254, 255 men see male patients Menghini needle 584 meninges, spinal 376, 377, 542 meningitis complicating spinal analgesia **385**, 388 intrathecal antibiotics 728 source isolation *82*, 85

meningococcal disease 82 menstruation, surgical patients 807 mental capacity 34, 103, 104-5 delirium 122 dementia 123-4 to give consent 799 Mental Capacity Act 2005 34, 103, 104–5, 404, 799 mercaptopurine 685 mercury sphygmomanometers 614 thermometers 638 metabolic disorders, cardiopulmonary arrest 488 metabolism, assessment 12 metacarpal veins cannulation 863, 863, 876 venepuncture 514, 515 metered dose inhalers (MDIs) 708, 708-9 procedure guideline 710–11 methadone 370 methaemoglobinaemia 626 methicillin-resistant Staphylococcus aureus see meticillin-resistant Staphylococcus methylnaltrexone bromide 178, 179 meticillin-resistant Staphylococcus aureus (MRSA) carrier screening 557 infection prevention and control 52, 57–8 source isolation 82 vancomycin therapy 540 metoclopramide 136 MHRA see Medicines and Healthcare products Regulatory Agency microbiological culture 510-11 microbiological specimen collection 513-14 antimicrobial drug assays 540–1 blood 535–9 competencies 511 CVC tips 910 equipment 511, 512 faeces 571-3 pleural uid 578-9 respiratory secretions 573–8 swabs 557–65 urine 565-71 see also specimen collection microbiological tests 510-11, 534 microbore infusion sets 752 microepididymal sperm aspiration (MESA) 548 Microlax enema 178 micro-organisms 52-6 storage and transportation 514, **514** see also bacteria; fungi; parasites; viruses microscopy 510, 511 urine 643-4 midazolam endoscopic investigations 580 safety guidance 694, **694** midclavicular catheters 893 middle ear 350, 350 midline catheters 862,890-3care in situ 893 choice of vein 890 complications 893 indications 890-1 insertion 891-2 problem solving 892 procedure guideline 891–2 materials 891 removal 893 midstream specimen of urine (MSU) 566, 642 female patients 567-8, 642 male patients 566-7 procedure guidelines 566-8 mid upper arm circumference (MUAC) 269,

minerals dietary requirements 269 parenteral nutrition 299, 301 serum levels 268 supplements 275 mini-jets 497, 497 minimally invasive surgery 817, 817 Mini Mental State Examination 365 mini-Wright peak ow meter 631 minute volume (MV) 623 miotics 714, 714 Misuse of Drugs Act 1971 690 Misuse of Drugs and Misuse of Drugs (Safe Custody) (Amendment) Regulations 2007 690 Misuse of Drugs (Safe Custody) Regulations 1973 690 Misuse of Drugs Regulations 2001 690 mitomycin C, extravasation 771, 775 Mitrofano pouch 171, 171 mixtures of medicines 682, 698 mobility assessment 14 nutritional status and 268 restricted, chest drains 465 see also immobility; movement(s) mobilization patients on bedrest 210 post-operative 855 spinal cord compression/injuries 243 see also moving and positioning; transfers modi ed-release tablets 297, 698, 699 monitored dosage systems 700, 700 monoamine oxidase inhibitors (MAOI) 117, **117,** 685–6 monocytes, in CSF 543 monoparesis 231 mood low 116-17, 118 in undernutrition 268 moral obligations, nurses 2 More Care, Less Pathway; A Review of the Liverpool Care Pathway (2013) 406 Morgan lens 343 Mormon Church, care after death **410** morphine 369-70 conversion to fentanyl patch 370 routes of delivery 367, 368 safer practice guidance 694, 694 side-e ects 369 supply under Patient Group Direction 693 Morton, William 814 mortuary transfer to 418-19, 420 viewing body after removal to 420 motor blockade, epidural/intrathecal analgesia 386, **387** motor co-ordination, testing 658, 664 motor function assessment 657 motor inattention 235 motor response, Glasgow Coma Scale 661, 662, 663 mouth anatomy 352, 352-3 assessment see oral assessment dry see dry mouth inspection 25, 29, 32, 354 irrigation 355 temperature measurement 637 mouth care 352–60 contraindicated agents 356 CPAP patients 451, 451 deceased patients 418 equipment 355, 355 indications 353, 354-5 pharmacological agents 356–7 principles **353**, 353–4

Milpar 178



. 270, *271* 

National Early Warning Score (NEWS) 596, 597

AVPU scale 662
cardiac arrest prevention 492, 498
CPAP therapy 450
oxygen therapy 437, 440
National End of Life Care Programme 402
National Framework for NHS Continuing
Healthcare 40
National Institute for Health and Care
Excellence (NICE)
cervical smears 551, 552
depression management 117, 118
diabetes care 652
diabetic foot care 334–5
end-of-life care 403
intravenous

bind 985 24 December 2014 5:07 PM

985

needles (continued) sizes (gauges) 720, 878 spinal 544, 721, 721 venepuncture 516-17, 518 needlestick injuries see inoculation injuries needs, patient 17 negative pressure rooms, source isolation 80 negative pressure technique, unblocking occluded catheter 873, 874 negative pressure ventilators 447 negative pressure wound therapy (NPWT) 941, 962-5, *963* contraindications 963 indications 963 procedure guideline 964-5 Negus silver tracheostomy tube 472, 472 Nelaton catheters 147, 147, 155-6 intravenous infusions 757, 759 oxygen toxicity 441 platelet transfusion **305** thermoregulation 634 nephrostomy tubes 166, 166-70 dressing and bag change 166-8 procedure guideline 167-8 problem solving 168 removal 166 procedure guideline 169-70 nerve injuries complicating venous access 524, 890 continuous peripheral nerve blocks 392 nerve stimulators 828 nervous system 231, 652-3 neurokinin-1 antagonists 136 neurological assessment/observations 13, 652-65 assessment and recording tools 659–62 charts 665 equipment 659 frequency 659, **659** functions assessed 653-8 indications 659 pre-operative 791 problem solving 665 procedure guideline 662–5 spinal cord compression/injuries 237 vital signs 658–9, 663 see also Glasgow Coma Scale neurological disorders clinical presentation 231 dysphagia 278 moving and positioning 230-46, 232 abnormal tone and movement patterns 231-5, 234 environmental aspects 233 equipment 232-3 joint protection 231-2 principles 232 problem solving **235, 244–5** procedure guidelines 233–4, 237–8, 240, 242 - 3rehabilitation role 233 soft tissue changes and contractures spinal cord compression/injury 235-46 spinal analgesia 379 neuromuscular blockade, persistent 831 neuropathic pain 361 assessment 365 management 369, 371 Neuro tips 659, 664 neutropenia 86 neutrophils see polymorphonuclear leucocytes never events, medication related 682, 683 NEWS see National Early Warning Score NEX measurement nasogastric drainage tube 137

nasogastric feeding tube 281, 282, 282

bind 986

next of kin (NOK) 404, 419 see also family NHS Cancer Screening Programme 587 NHS Commissioning Board Special Health
Authority 687 NHS Connected programme 105 NHS Constitution 103 NHS Continuing Healthcare 40, 42 NHS Information Centre 587 NHS patient information toolkit 128 NICE see National Institute for Health and Care Excellence Nightingale, Florence 333, 407 nitrites, urinary 644 nitrofurazone-impregnated urinary catheters 149 dietary requirements, calculation 269 partial pressure 432 sources, parenteral nutrition solutions 299 nitrous oxide and oxygen see Entonox nociceptive pain 361 nociceptors 361 Nodor S drops 191, 193 Non-conformists, care after death 410 non-invasive ventilation (NIV) 446-7, 448, 449 non-steroidal anti-in ammatory drugs (NSAIDs) 367, 369 COX-2-speci c 369 non-verbal communication 100–1 noradrenaline 612 Norgine Risk Assessment Tool (NRAT) 177 Normacol 177 normal saline see sodium chloride, 0.9% solution norovirus 57, 82, 173 Norwegian scabies 55 arti cial (Swedish) 442, 442 care 335 drug administration 716-17 inspection 25, 32 MRSA screening 557 swab sampling 559-60, 560 nosocomial infections see healthcare-associated infections noti able infections 415 NPSA see National Patient Safety Agency NSAIDs see non-steroidal anti-in ammatory drugs numerical rating scales (NRS), pain assessment 364 nurse endoscopists 580 nurse-patient relationship e ective communication 100-2 nursing assessment 11 pain management 372 personal hygiene care 333 nurse prescribing 677–80, **680** independent 679, 680 supplementary 679–80 see also prescribing Nursing and Midwifery (NMC) Code 2 nursing assessment see assessment, nursing nursing care see care nursing diagnosis 17, 19 nursing home assessment 41 discharge to 40, 404 nursing interventions, formulation 17–18 nursing models 10–11 nutrients, digestion and absorption 266–7 nutrition 254, 266–302 anatomy and physiology 266-7 benchmarks 273 Francis Report (2013) 103, 854, 855 post-operative 854 provision in hospital setting 272–3, 273, 274

requirements, calculation 268-9, 269 see also diet; eating; food; malnutrition nutritional care, characteristics of good 274 nutritional de ciencies, speci c 268 nutritional status 266–72 assessment **15**, 267–72 biochemical investigations 268 clinical examination 268 equipment 269 methods 267-8 tools 269-72 body composition and 267 de ned 266 nutritional supplements, oral 273–5 discharge from hospital on 275 record keeping 275 nutritional support 266, 272-302 discharge home with 41–2 indications 267 oral 272-7 post-operative 854 see also enteral tube feeding; parenteral nutrition obesity 268, 817-19 surgical wound complications 852, 853 observation 19 observations 595-665 12-lead electrocardiogram 604–10 blood glucose 646–52 blood pressure 610–18 de nitions 596 equipment 597 neurological 652-65 peak ow 630-4 post-anaesthetic care 828–9, **829**, 829–30 post-anaesthetic care 828-post-operative 834, **834** professional issues 596–7 pulse (heart rate) 597–604 recording and documenting 596 respiration and pulse oximetry 618-30 temperature 634–40 urinalysis 640-6 occipital lobe 652, 654 occupational health and safety *see* health and safety, occupational occupational history 791 Octaplas 309 oculocephalic re ex 658 oculomotor nerve (III) 656 odour stomas 191, 198 urine 641, 643 oedema in uid overload 265 nutritional assessment 268 patient positioning and 211 physiological basis 254 oesophagogastroduodenoscopy (OGD) see gastroscopy

gastroscopy oesophagus 579 oestradiol, transdermal 704

o ce of the Chief Rabbi **412**o -label medicines 680, **681**ointments 702
older adults

def adults
communication di culties 104
delirium 122
dementia 123
discharge planning 38, 40
eye changes 342, **342**, **343**falls prevention 212–13
mouth care 355
oral assessment 356

pain assessment 363–4, 365 peripheral venous cannulation 876, 878 skin changes 333

subcutaneous uid administration 733



temperature regulation 634	oral health	oxygen saturation and 433–4
transfusion thresholds 304 venepuncture 518	de ned 353 factors maintaining <b>353</b>	oxygen saturation (SaO <sub>2</sub> ) 433, 626 documentation 629
olfactory nerve (I) <b>656</b>	Oral Health Assessment Tool (OHAT) 356	oxygen therapy and <b>452</b>
oliguria, post-operative 833, 853	oral hygiene see mouth care	$PaO_2$ and $433-4$
olive oil, ear wax softening 351	oral infections 357	pulse oximetry (SpO <sub>2</sub> ) 449, 626, 627
omega-3 fatty acids 280	oral irrigation 355	reduced, after moving patients <b>224</b> , <b>227</b> , <b>230</b>
Ommaya reservoir 728, 728 one-handed technique, peripheral cannulation	oral mucosa coating agents 356–7 oral mucositis	oxygen therapy 434–41, 629 competencies 435
878	assessment 356	complications 441
one-step technique, peripheral cannulation 878	management 357, 360	CPR 493-4
onychomycosis 334	oral syringes 700, 700	delivery systems 436–7
operating department practitioners (ODPs) 816, 825	oral temperature 637 orbit (eye socket) 340–1	discharge planning <b>35,</b> 41 documentation 440, 629
handover in PACU, procedure guideline 827	Orem's model of nursing 10	domiciliary 437–8, 440
operating lights 823, 823	organ donation 415, <b>420</b>	endoscopic procedures 580, 581–2
operating room (OR) see operating theatre	cultural and religious beliefs <b>410–12</b>	equipment 436, 436–7, 437
operating table 820, <i>822</i> patient positioning 817–19, <i>819</i> , 820, 824,	discussion with patient 405 organ of Corti <i>99</i> , 350	governance 435 high- ow (HFOT) <i>444</i> , 444–6
825	orientation, evaluation of 661, 663	hyperbaric 447
transfers to/from 820, <i>821</i> , 824	oropharyngeal airway 494, 494–5	indications 434–5
operating theatre 816–26	orthopnoea 626	monitoring 437, <b>438,</b> 440
control of infection and asepsis 816–17,	orthoses 232–3	moving and positioning 226, 228
819–20 equipment 822–4	orthostatic blood pressure, measurement 614 orthostatic hypotension 611, 614	nasal care 335 nebulizer therapy with 712
pre-operative checklist 808, 809–10	management 618	patient education 438, 440
pre-surgery (skin incision) actions 816	spinal cord lesions <b>244</b> , 245	peak ow measurements and 633
procedure guideline 824–6, <i>825–6</i>	oscillometric sphygmomanometers, automated	post-anaesthetic recovery 827, 830
team 816, <i>816</i> , 817 transfer to PACU from 827	613, 614–15 osmolarity 254–6, <b>257</b>	post-operative 835 precautions 435
WHO Surgical Safety Checklist 814, <b>815</b> ,	enteral feeds 280	prescription <b>435</b> , 435–6
816	osmosis 254, <b>255</b>	problem solving <b>439–40</b> , <b>446</b>
see also intraoperative care; post-anaesthesia	osmotic pressure 254	procedure guidelines 438–9, 444–5
care unit ophthalmic drug administration 712–16	ossicles, auditory 99, 350	risk management 435 safe use <b>452</b>
opioid analgesics 367, 369–72	osteoporosis 211 Ostobon deodorant powder 191	T-piece circuit 437, 438
acute pain in patients dependent on 363,	Ostoseal protective powder 193	tracheostomy patients 474
363	Ostosorb gel 193	weaning from 440
buccal or sublingual 368, 370	otic drug administration 717–19	oxygen uptake, maximum (VO <sub>2max</sub> ) 795
chronic non-cancer pain 369 driving and 371	Our Health, Our Care, Our Say (2006) 110 outcomes, patient 17, 17, 17–18	oxyhaemoglobin dissociation curve 433, 433
drug interactions <b>686</b>	overinfusion 749–50, 779–80	pacing, in respiratory compromise 228
at end of life 407	complications 750	paclitaxel, extravasation 767
epidural/intrathecal 368, 379, 381	monitoring <b>780</b>	PACU see post-anaesthesia care unit
side-e ects <b>384,</b> 385, <b>386–7</b> intramuscular injections 368	prevention 780 see also uid overload	paediatric patients blood glucose ranges <b>646</b>
intravenous 368	oxycodone 370	blood pressure measurement 613
legal aspects 691, 692	naloxone combination 370	enteral feeds 280
mild to moderate pain 367, 369	routes of delivery 367-8	infusion devices 757
moderate to severe pain 367, 369–71 oral 367–8	oxygen consumption 434	intrathecal chemotherapy <b>729</b> nutritional assessment 268
oral transmucosal 368, 370–1	control of respiration 621	nutritional requirements 269
in renal failure 370, 371–2	exchange 432–3, 433, 622	oral drug administration <b>697</b>
safer practice guidance 694, <b>694</b>	toxicity 441	platelet transfusion 305
side-e ects 369, 696–7 subcutaneous 368	transport 432, 433, 618, 622, <i>625</i>	semen collection 549
transdermal patches 368, 370	uptake 432–3, 622 utilization 433–4	tracheal suctioning <b>574</b> urinary catheters 148
opioid receptor antagonists, peripheral 178,	wound healing and 937	venepuncture 518
179	see also hypoxia	see also children; neonates
opportunistic infections 52, 54	oxygen analyser 438	pain 360–96
optic nerve (II) 341–2, <i>342</i> , <b>656</b> Opti ow circuit, high- ow <i>444</i>	oxygenation cellular 432	acupuncture-associated 376 acute <i>see</i> acute pain
OR see operating theatre	inadequate, oxygen therapy <b>439</b>	anatomy and physiology 360–1, 361
Orabase paste 193	tissue 432–4	cancer see cancer pain
oral assessment 353–4, <b>354,</b> 356	oxygen condensers (concentrators) 438	categories 361–2
nursing assessment <b>14</b> procedure guidelines 357, <i>358</i> , 359	oxygen cylinders 436, 437, 438, <b>452</b> oxygen masks 436–7	chest drains 457, <b>465</b> chronic <i>see</i> chronic pain
Oral Assessment Guide (OAG) 356	application 439	de ned 360
oral cavity see mouth	xed performance/high- ow (Venturi-type)	at end of life <b>409</b>
oral drug administration <b>697</b> , 697–702	<b>436,</b> 437, 437	extravasation 770
covert 698–9 de ned 697–8	non-rebreathing 437, <i>437</i> problem solving <b>440</b>	factors a ecting sensitivity to <b>363</b> gastrostomy/jejunostomy tube-related 293
drug formulations 698	simple semi-rigid plastic <i>436</i> , 436–7, <b>437</b>	injection-related, reducing 722, <b>722</b>
equipment 699–700	tracheostomy 437, 474, 474	intensity, assessment 363
pre-operative <b>805</b>	oxygen partial pressure (PO <sub>2</sub> ) 432–3	liver biopsy 585
problem solving <b>702</b> procedure guideline 701–2	in blood (PaO <sub>2</sub> ) 433, 433–4 changes during respiration <i>624</i>	location 363 lumbar puncture <b>546</b>
swallowing di culties 698, <b>702</b>	control of respiration 621	modulation 361
~	•	

**(** 

bind 987 24 December 2014 5:07 PM

pain (continued) moving/positioning patients in 211, 220 neuropathic 361, 365, 369 nociceptive 361 perception 361 peripheral cannulation 889 phantom limb 247, 249 post-operative see post-operative pain sensation, testing 664 spinal cord compression/injuries 237, 244 stump **248** transduction 361 transmission 361 venepuncture **522** pain assessment **13,** 363–6 acute pain 363 chronic/cancer pain 363 cultural factors 364 dementia 124 epidural analgesia 387 pre-existing pain 363 procedure guideline 365–6, *366* tools **364**, 364–5 vulnerable and older adults 363-4, 365 painful stimuli application of 657, 663 response to, Glasgow Coma Scale 661, 662 pain management 366-96 acute pain 367, 368 anaesthetic interventions 371 chest drainage 457, 458 chronic and cancer pain 366–7 drug delivery methods 367–8 methods 367–8 need for e ective 362-3 non-pharmacological methods 372–6 opioid-dependent patients 363, **363** pharmacological methods 368–72 post-anaesthesia care unit 829, **832** post-operative 368, 854 spinal cord compression/injury 237 see also analgesia; analgesics palate 352, 353 palliative care de ned 402 discharge home 42–5, 43–4, 404 electronic co-ordination systems 404 evidence-based approaches 402-3 subcutaneous infusions 733 see also dying patients; end-of-life care palpation 20 abdomen 31-2, 33 cardiovascular system 27, 29 chest 22–4, 23, 25–6, 27, 29 head and neck lymph nodes 22, 23, 25 veins 515, 521 panic attacks 115 principles of support 116 rebreathing technique 115, 116, 116 paper towels 59, 62, 70 dispensers 59 disposal of used 59, 62, 70 pap smear *see* cervical uterine smear paracentesis, abdominal *see* abdominal paracentesis paracetamol 368-9 paraphimosis, catheterized patients 158 paraphrasing 101 parasites 55, 320 parasympathetic nervous system 599 paravertebral block 389 parenteral drug administration 697, 697, 719 parenteral infusions 722 parenteral nutrition (PN) 299–302 administration of medicines 300 administration sets 750 blood glucose monitoring 648 changing administration sets 300, 748

choice of regimen 300 complications 300-2, 647 contraindications 299 de ned 299 home 300 indications 267, 299 infusion devices 759 methods of administration 300 monitoring 300, 301 post-operative 854 termination 300 parenteral transmission 57 parietal lobe 652, 654 partially sighted patients, communication with partial withdrawal occlusion (PWO) 527, 866-7, 867 Passy Muir speaking valve 472, 473 pastes 702 pastilles 698 patella hammer 659 paternalistic model 111 pathogen **50** pathogenicity 52, 56 patient(s) comfort 331-421 identi cation see identi cation, patient information giving see information, giving involvement in discharge planning 38 own medications 681 problems/needs 17 relationships, assessment 16 relationship with see nurse-patient relationship self-administration of medicines 687-90, 688, 689 self-assessment 13 as source of evidence (P) 3 tampering with infusion devices 752–3 patient-at-risk team (PART) score 596 patient-controlled analgesia (PCA) 368 patients not suitable for 368 pumps 755, 755 patient-controlled epidural analgesia (PCEA) patient education abdominal paracentesis 398 assisted feeding 277 cardiac arrest prevention 502 chest drainage 467 continuous peripheral nerve blocks 390, 391 CPAP 449, 451 diabetes mellitus 652 enteral tube feeding 293, 298 extravasation injuries 779 uid balance monitoring 265 immunocompromised patients 86 infection prevention and control 60-1 inhalational drug administration 709-10 methods 798 moving and positioning 212 nasogastric tube feeding 287 opioids and driving 371 oxygen therapy 438, 440 pain management 372 peak ow measurement 631, 634 pressure ulcers 954 protective isolation 87 semen collection 549 source isolation 84 stomas 194-5 subcutaneous injections 733 surgical patients 797-8, 798, 855 tracheostomy care 474-5 VADs 869-70, 875, 875 see also information, giving

Patient Group Directions (PGDs) 677-80, 678 controlled drugs 690, 693 owchart 678-9 patient hygiene see personal hygiene patient safety incidents controlled drugs 694 reporting 687 see also risk management Patients on Intravenous and Nasogastric Nutrition Therapy (PINNT) 323 peak ow (peak expiratory ow, PEF) 630-4 cautions 631 factors a ecting 630 indications 630–1 normal values 630 problem solving 633 procedure guideline 632–3, *633* timing of readings 631 peak ow meters 631 PEEP see positive end expiratory pressure peer support groups 112 PEG tubes see percutaneous endoscopically placed gastrostomy (PEG) tubes pelvic twist cervical spinal instability 240, 241 contraindications 236 penicillin 685 penile sheaths 144-6, 145 problem solving 146 procedure guideline 145–6 sizing and tting 145 penis pain on erection, catheterized patients 161 swab sampling 560-1 Penrose drains 836, 837 pen torch 659 peptide feeds 280 perception, assessing patient's self **16** perceptual ability, assessment **13** percussion 20, 21 abdomen 31, 33 chest 24, 26 percutaneous dilational tracheostomy (PDT) 468 percutaneous endoscopically placed gastrostomy (PEG) tubes 279 blockage **289** care 288 problem solving 289 procedure guideline 288-9 failure 289 percutaneous epididymal sperm aspiration (PESA) 548 perianal care/hygiene 334 pericardial friction rub 29 perineal care/hygiene 334 perioperative care 789-855 see also intraoperative care; post-operative care; pre-operative care peripheral cannulas 862, 875-90 assessment tools 879 choice of vein 863, *863*, 875–6 complications 889–90 decision-making tool 772–3 discharge home with in situ 874-5 displaced, intravenous infusions 766 documentation 887-9, 889 dressings 869, 886 extravasation of vesicants 768, **769** management *771*, 771–4 prevention 769 procedure guidelines 774–8 ow rates 878, 878 ushing 882, 884, 886 di culties 886 improving venous access 876-7 indications 876 insertion (cannulation) 877-8 competencies 878



complications 889-90	equipment 335–6	collection tubes 517
infection prevention and control 78	eye care 340–9	fresh frozen (FFP) see fresh frozen plasma
local anaesthesia 879–80	hair care 334	osmolarity 254, <b>257</b>
methods 877–8	mouth care 352-60	oxygen transport 433
problem solving <b>885–6</b>	nails and feet 334–5	plasma proteins 268
procedure guideline 881–4, 883–4	nose care 335	Plasmodium falciparum 320
psychological preparation 881	nurse's role 333	plastic surgery 961–2, 962
materials 878–9 occlusion <b>766</b>	oxygen therapy and <b>440</b> perineal/perianal care 334	extravasation injuries 774 platelet count 304, <b>534, 794, 810</b>
over the needle 879	privacy 333	platelets
parenteral nutrition 300	personal protective equipment (PPE)	for transfusion 308
ported 879, <i>879</i>	care after death 416	wound healing 936, 937
removal and dwell times 886-9	cleaning isolation rooms 83	platelet transfusions
safety non-ported 879, 879	infection prevention and control 59-60	administration sets 311, 750-1
siting 769, 876	intravenous drug administration 749	indications 304, 305
sizing 878, <b>878</b>	procedure guidelines 64-77	procedure guideline 317
subcutaneous infusions 734	protective isolation 87	pleura 22, 452–3, <i>453</i>
taping/securing 882, 884, 886, 886	source isolation 80, 84, 85	pleural e usions 454
types 879	specimen collection/handling 513	chest drains 453, 465–6, 467
winged see winged infusion devices	see also aprons, disposable; eye protection;	exudative 454, <b>454</b>
peripherally inserted central catheters (PICCs)	gloves	malignant <b>454</b> , 454–5
<b>862,</b> 893–904	pessaries, procedure guideline 706–7	signs and symptoms 453
care in situ 901	pets, neutropenic patients 87	specimen collection 578
choice of vein 893–4, <i>894</i> complications 902	PGD see Patient Group Directions pH	transudative 454, <b>454</b> pleural uid sampling 578–9
consent 895, <i>896</i>	blood, control of respiration 620–1, <i>621</i>	pleural space (cavity) 453, 453
contraindications 895	nasogastric drainage tube position 138	PleurX drain 398
discharge home with <i>in situ</i> 874–5, <b>875</b>	nasogastric feeding tube position 283, 284,	plugholes, hand basin 59, 61, 70
documentation 901–2, 904	<b>284,</b> <i>285,</i> 287, <i>287</i>	pneumatic compression devices, intermittent
dressings 901	scale <b>286</b>	see intermittent pneumatic compression
indications 895	phantom limb pain 247, 249	devices
insertion 895	pharmacists	Pneumocystis jirovecii 55
complications 902	covert drug administration and 699	pneumonia
local anaesthesia 895	responsibilities for controlled drugs 691, 691	pleural e usion associated with 453
problem solving <b>901</b>	responsibility for dispensing 681	pleural uid sampling 578
procedure guideline 897–900, 900	pharmacodynamics 676	ventilator-associated (VAP) 355
insertion site care 901	pharmacokinetics 676	see also respiratory tract infections
length measurement 895, <b>895,</b> 898	pharmacology 676	pneumoperitoneum 293–4
parenteral nutrition 300	pharmacovigilance 686	laparoscopic surgery 817, 817
pros and cons 895 removal 902–4	pharmacy-only medicines (P) 677	pneumothorax 454
procedure guideline 902–3, 903	phenazopyridine (pyridium) <b>644</b> phlebitis 890	chest drains 453, 455, 465–6, 466–7 complicating acupuncture 376
securing 899, <i>900</i> , 901, <i>901</i>	infusion ow rate and 752	complicating CVC insertion <b>908</b> , 909
tip positioning 867, 899, 901	VIP scale 879, 880	complicating liver biopsy 585
types 895, 897	phosphate enemas <b>178</b> , 181	signs and symptoms <b>453</b>
urokinase instillation <b>874</b>	physical abilities, assessment 14	spontaneous 454
peripheral motor/sensory neuropathies 231	physical activity see exercise	tension <b>453,</b> 454, 488
peripheral nerve blocks 388-91	physical assessment/examination 19-34	poikilothermia 245
continuous see continuous peripheral nerve	abdominal 29–33	poisoning, cardiopulmonary arrest 488
blocks	cardiovascular system 26-30	polydipsia 646
single shot 389	de nition 19–20	polyethylene glycol 178
peripheral nerves 653	documentation 34	polymorphonuclear leucocytes (neutrophils)
injuries see nerve injuries	equipment 21	CSF 543
peripheral nervous system (PNS) 231, 653 peripheral perfusion, pulse oximetry and 626	methods 20	wound healing 936–7, <i>937</i> polypectomy syndrome 582
peripheral resistance 612	patient consent 21 patient preparation 21	polytetra uoroethylene (PTFE)-coated
peripheral vascular access devices <b>862</b> ,	pre-operative 794	catheters 148
875–93	procedure guidelines 25–6, 28–9, 32–3	polyurethane enteral feeding tubes 279
see also midline catheters; peripheral	respiratory system 21–6	polyuria 646
cannulas	physiotherapy	polyvinyl chloride (PVC)
peristalsis 140-1	immobile patients 210, 855	enteral feeding tubes 279
peritoneal cavity 396	soft tissue and joint restrictions 211	urinary catheters 148
peritoneal port-catheter 398	sputum collection 574	pons 620, <i>653</i>
peritoneovenous shunts 398	unconscious patients 221	popliteal artery, pulse point 599
peritoneum 396, <i>396</i> , <b>397</b>	pia mater 376, 377, 542	popliteal nerve block 389
peritonitis 293, 401	PICC see peripherally inserted central catheters	portal of entry 56
liver biopsy 585	Picker Report (2008) 38	portal of exit <b>56</b>
personal care 333 after death see death, care after	pigeon chest 23	ported cannulas 879, <i>879</i> Portex tracheostomy tubes
provision after discharge 40	pili 52, <i>54</i> pinch-o syndrome <b>527,</b> 865	Blue-Line Suctionaid 471, 472
see also personal hygiene	pinna 350	cu ed 470, 470
personal evidence 2	Plain English Campaign 112, 128	Tracheotwist 306: 471
personal hygiene 332–40	planning	ports see implanted ports
assessment 14	care 17–18, <b>18, 19</b>	positioning see moving and positioning
bedbathing see bedbathing	discharge see discharge planning	positive end expiratory pressure (PEEP) 448,
cultural and religious factors 336, <b>336</b>	plantar re exes 658	452
de ned 332	plaque, dental 353	positive pressure ventilation, protective
ear care 335, 350-2	plasma (and serum) 254	isolation rooms 86

**(** 

**(** 

bind 989 24 December 2014 5:07 PM

**(** 

	positive pressure ventilators 447	pre-operative autologous (blood) donation	entering room, procedure guideline 88
M O T O T A W	post-anaesthesia care unit (PACU) 826–33	(PAD) 306	preparing room, procedure guideline 87
	complications 829	pre-operative care 790–813	room requirements 86
	discharge from 833, <b>833</b>	consent to surgery 798–9, 808	protein
	equipment 827–8	fasting 804–5, <b>805</b>	CSF 543
	handover, procedure guideline 827	latex sensitivity and allergy 807–8, <b>808</b>	dietary
	problem solving 830–3	marking skin 806	in enteral feeds 280
	procedure guideline 829–30	namebands 799, <b>800</b>	requirements, calculation 269, 269
	sta 828-9		* .
		patient information and education 797–8, <b>798</b>	supplements 274–5
	transfer to 827	patient safety measures <b>799</b>	plasma 268
	post-anaesthetic care 827	physical preparation 799–808	protozoa 55
	•		*
	post-anaesthetic recovery room 826, 828	pregnancy testing 806–7	prucalopride 178, 179
	post-dural puncture headache (PDPH) <b>383</b> ,	procedure guideline 811-13	pruritus, opioid-induced 385, <b>387</b>
	388, 547	skin preparation 805–6	pseudomembranous colitis 174
	post-mortem examination 414, 415, <b>419</b>	stoma surgery 192–5	psychological interventions, pain management
	cultural and religious issues 410–12	tampon users 807	372
	post-operative care 833–55	test results 808, <b>810–11</b>	psychological support 97-128
	bowel function 853–4	theatre checklist 808, 809–10	anxiety 114–15
	discharge planning 855	thromboembolism prophylaxis 800–4	assessment of needs 106, 106
	uid balance 835–6	see also pre-operative assessment	communication issues 100-2
			_
	haemodynamic instability 834–5	presbyopia <b>342</b>	depression 116–18
	immobility 854–5	prescribing 677–80	environmental aspects 105, 105–6
	ine ective breathing pattern 835	electronic (e-prescribing) systems 677, <b>677</b>	legal and professional issues 102-5
	0.1		
	nutrition 854	independent 679, 680	panic attacks 115, <b>116</b>
	observations 602, 834, <b>834</b>	nurse <i>see</i> nurse prescribing	patients in denial 113–14, <b>114</b>
	pain management 854	supplementary 679–80	peripheral cannulation 881
	1 0		* * _
	prevention of complications 833–4	unlicensed and o -label medicines 680, <b>681</b>	principles 106, <b>107–8</b>
	stoma patients 197–8	verbal orders 680	sta providing end-of-life care 421
	surgical drains 836–50	prescription-only medicines (POM) 677	stoma patients 194
	0 _		
	surgical wounds 851–3	prescriptions 677	time available 105
	temperature monitoring 636	controlled drugs <b>691, 692,</b> 693	worried/distressed patients 108–9,
	urinary output and catheters 853	dispensing 681	109–10
	see also post-anaesthesia care unit; wound	oxygen therapy <b>435,</b> 435–6	psychological well-being, assessment 106,
	management	verbal orders without 680	106
	post-operative cell salvage 306	pressure area care 952-4	psychosocial aspects
	post-operative complications 833	moving and positioning 211, 952–4	end-of-life care 408
	post-operative nausea and vomiting (PONV)	spinal cord lesions 245	nasogastric feeding tubes 281
	134, 829, <b>832</b>	unconscious patients <b>225</b>	pain assessment 365
	post-operative pain	<i>see also</i> skin care	pulmonary drug administration 708–12
	epidural analgesia 379, 387	pressure cushions 217	pulmonary embolism (PE) 800, 800
	management 368, 854	pressure necrosis, gastrostomy/jejunostomy	cardiopulmonary arrest 488
	post-anaesthesia care unit 829, <b>831, 832</b>	stoma site 293	prophylaxis <i>see</i> thromboprophylaxis
	see also acute pain	pressure-relieving devices/mattresses 952	signs <b>801</b>
	postural hypotension <i>see</i> orthostatic	care after death 416	pulmonary oedema 265, 467
	hypotension	end-of-life care 408, <b>409</b>	pulse(s) 597–604
	posture 208	pressure ulcers 946-54	amplitude 601
	defaecation 179, 180	antiembolic stockings and 801	bounding 27
	in neurological impairment 232	_	de ned 597-8
		classi cation 946, 947–8	
	pulse rate and 599	de ned 946	documentation 604
	potassium	management 952, 954	uid imbalances 257
	in bodily uids 254	patient/carer education 954	gross irregularity 601–2
		•	
	membrane transport 254	prevention <i>951</i> , 952–4	indications for monitoring 602
	serum <b>257, 535, 811</b>	risk assessment 211, 946–52, 949–50	methods of measuring 602
	povidone-iodine, hand hygiene 59	undernourished patients 268	neurological patients 659, 663
	powders, reconstitution for injection 721–2	primary health care team (PHCT), discharge	palpation 27, 29
	procedure guidelines 723-6	planning 38, 42	paradoxical 601–2
	Power of Attorney, Lasting 122	prion diseases 55–6, <b>320,</b> 320–1	points 597–8, <i>599</i>
	PPE see personal protective equipment	prions 55–6	post-operative patients 834
			^^
	prealbumin 268	privacy 212, 333	problem solving <b>603–4</b>
	precordial thump 490, 498	probenecid <b>685</b>	procedure guideline 602–3, 603
	precordium, inspection 27, 29	probiotics 174	rate 598–600, <b>599</b>
	prednisolone enema 181	problems	rhythm 600–1
	Preferred Priorities for Care (PPC) 403	patient 17	see also heart rate
	pregnancy	prognosis, at end of life 406	pulseless electrical activity (PEA) 487-8,
		1 0	1
	computed tomography 587	prokaryotes 52	490
	Entonox use 392	prokinetic agents <b>178,</b> 179	drug therapy 497
	testing, pre-operative <b>795</b> , 806–7	proliferative phase, wound healing 937, 937	pulse assessment 602
			2
	X-ray precautions 585	prone position	pulse oximeter 627
	premature babies, oxygen toxicity 441	amputees 249, <i>249</i>	pulse oximetry 626–30
	pre-medication 813	surgery 825	cautions 626
		0 0	_
	pre-operative assessment (POA) 790-7	proprioception, testing 664	complications 630
	ASA physical status classi cation 791, <b>791</b>	prostatic surgery, bladder irrigation after 160	during CPAP 449
	clinics 796	prostheses	indications 623
			murcunding vad
		*	
	further referrals 796	eye see eye(s), arti cial	post-operative 834, 835
		*	
	further referrals 796 history taking 790–1	eye see eye(s), arti cial surgical patients 813	post-operative 834, 835 post-procedure actions 629
	further referrals 796 history taking 790–1 investigations <b>794–5</b> , 794–6	eye see eye(s), articial surgical patients 813 protected mealtimes 275	post-operative 834, 835 post-procedure actions 629 problem solving <b>629</b>
	further referrals 796 history taking 790–1	eye see eye(s), arti cial surgical patients 813	post-operative 834, 835 post-procedure actions 629

bind 990 24 December 2014 5:07 PM **(** 





991



	J. L. L J II + C +	
pulse pressure 612	red blood cell transfusion	maximizing ventilation/perfusion
oupils, examination 657, <b>657,</b> 663	administration rate 316	matching 225–7
oure tone audiometry (PTA) <b>351</b>	indications 304	minimizing work of breathing 227-8, 228,
ourgatives 177	Redivac drainage system 836, 837	229
	0	
Purkinje bres 601, 604	re ecting back 101	problem solving 227, 230
ourulent discharge, surgical drain exit site 849	re exes 658	procedure guidelines 226–7, 230
ous, specimen collection 557, 565	testing 664	signs 624–6
P wave 604, 604–5	refrigerators, storage of medicines 681	respiratory depression
yelonephritis 167	refusal of treatment/care 104	after gastroscopy 581
pyrexia 636	advance decisions 404	epidural/intrathecal analgesia 384, 385, 386
blood cultures 536	blood transfusion 310-11	post-operative <b>831</b> , 835
_		
grades 636	by person lacking capacity 105, 123	respiratory disease, chronic
management 640	respect for 110–11	domiciliary oxygen therapy 437–8
transfusion reactions <b>318</b> , <b>319</b> , 321–2, 637	regional analgesia nerve blocks 388-91	dysphagia 278
ambiabion reactions <b>220, 220,</b> 321 2, 337		
	complications 390	inhalational drug administration 709
QRS complex <i>604</i> , 605	drugs used 389	non-invasive ventilation 446–7
questioning 101	equipment 390	respiratory distress
questions	examples 389	signs of 625, 626
closed 101, <b>101, 107</b>	methods of administration 389	see also respiratory compromise
nursing assessment 11, 13–16	monitoring 390	respiratory examination 21–6
open 11, 101, <b>101, 107</b>	patient education 390	procedure guideline 25–6
	•	
Quincke lumbar puncture needles 544, 721	rationale 389	rationale 24
	training/competencies 390	techniques 22–4
adial artery	Regulan 177	respiratory failure 434
Allen test see Allen test	relatives see family	causes 435
blood pressure monitoring 613	relaxation techniques, pain management 372,	type 1 (hypoxaemic) 434, 444
cannulation 528, 920	372	type 2 (hypercapnic) 434
complications 925	religious beliefs/practices	respiratory function
pulse 597–8, <i>599</i>	assessment 16	post-operative 835
pulse assessment 603, 603	blood transfusion and 310-11	spinal cord compression 245
puncture for blood sampling 527, 528–31	care after death 410-12, 413-14, 415-16	unconscious patients 221, <b>224</b>
procedure guideline 530-1	end-of-life care and 408	respiratory muscles 227, 618, 619–20, <i>620</i>
adiation protection 586	marriages at end of life 405	accessory see accessory muscles of
adicular pain, spinal cord compression 236,	personal hygiene 336, <b>336</b>	respiration
237		* .
_	renal clearance 644	respiratory observations <i>see</i> respiratory
adioactive contamination	renal failure	assessment
deceased patients 415, 419-20	biochemical tests 535, 811	respiratory rate 625–6
waste disposal 90	opioid analgesia 370, 371-2	assessment 628
adiofrequency identi cation tags (RFIDs) 312	renin-angiotensin system 613	uid imbalance 257
adiological investigations 585–7	repatriation, deceased patients 414	transfusion reactions 319
pre-operative 795	reproductive health, assessment 16	respiratory secretions
see also chest X-rays; ultrasound	request forms, diagnostic test 513	e ects of low humidity 441
adiologically inserted gastrostomy (RIG) tubes	research evidence (R) 2, 3	at end of life 407, <b>409</b>
279	reservoir of infection <b>56</b>	infection control precautions <b>51</b>
care 288-93	residential care home, discharge to 40	positioning to maximize drainage 228–30,
procedure guideline 290	residual volume (RV) 622, <b>623</b>	230
T-fastener removal, procedure guideline	respiration 618–30	sampling 573–8
290-1, 291	control 620–1, <i>621</i>	equipment 574, <b>574,</b> <i>574</i>
adiotherapy, tracheostomy patients 471	de ned 618	indications 573
andomized controlled trials (RCTs) 3	depth 625–6	invasive techniques 573–4
apport, establishing <b>107</b>	external 432, 618, 622, <i>624</i>	methods 573-4
		procedure guidelines 574–8
Rastafarianism 421	internal (cellular) 432, 618, 622, <i>624</i>	1 0
eablement packages, supported discharges 40	rhythm 625–6	tracheostomy patients
reagent sticks, urine <i>see</i> urine dipstick	see also breathing	excessive 483
(reagent) tests	respirators 60	suctioning 476–99
	•	9
rebreathing technique, panic attacks 115, <i>116</i>	t testing 60	transmission of infection 57
reconstructive surgery 961–2	procedure guideline 67, 68	see also sputum
records see documentation	respiratory assessment 434, 618–30	respiratory syncytial virus (RSV) 82
	1 0	
ecovery position 491, 491	equipment 627	respiratory system
ectal bleeding, after colonoscopy 582	indications 623	anatomy <i>21</i> , 21–2, <i>22</i> , 432
rectal drug administration 705–6	methods 624-6	conducting zone 618
see also enemas; suppositories	neurological patients <b>658</b> , 658–9, 663	humidi cation function 441
ectal examination <i>see</i> digital rectal	nursing assessment 13-14	physiology 432–4, 618–20
examination	physical <i>see</i> respiratory examination	pre-operative review 790
ectal irrigation 179	post-operative 835	respiratory zone 618
	* * .	* 9
rectal swabs, procedure guideline 561–2	post-procedure actions 629	respiratory therapy 432–84
rectal temperature 637	pre-operative 790	chest drains 452–67
rectal tube, measuring uid output 264	prior to moving unconscious patients	CPAP 446-52
rectum 581	221	humidi cation 441–4
rectus femoris injections 740, 740–1	problem solving <b>629</b>	hyperbaric 447
red blood cells	procedure guideline 627–8	oxygen therapy see oxygen therapy
count (RBC) <b>534, 810</b>	respiratory care 431–502	tracheostomy see tracheostomy
in CSF 543	respiratory centres 620	respiratory tract infections
frozen 307	respiratory compromise 225–30	infection prevention and control 51
in optimal additive solutions (SAGM) <b>307</b>	management 629	sputum/secretion sampling 573–8
•		
oxygen transport 433	positioning 225–30, 627	tracheostomy patients 484
salvage 306	maximizing drainage of secretions	respiratory volumes and capacities 622, 622,
washed 307	228–30, <b>230</b>	623
	* **	

•

**(** 

bind 991 24 December 2014 5:07 PM •







992

rest assessment 15 pain management 373 see also bedrest restlessness, terminal 122, 409 restraint, physical 121, 122 resuscitation committee 492 Resuscitation Council UK (RCUK) 488, 489, resuscitation training o cer (RTO) 492 reticular activating system (RAS) 653-5, 657 retina 341 retinol binding protein 268 retrolental broplasia 441 reverse barrier nursing 51 rewarming methods, hypothermia 640 rhesus (Rh) blood group system 302 rhesus (Rh) incompatibility 302 rhonchi 24 ribcage 22 rifampicin 644 right atrium (RA), CVAD tip position 867–8 rigor mortis 416 rigors 319, 636 RIG tubes see radiologically inserted gastrostomy tubes risk assessment falls prevention 212-13 infection prevention and control 58 manual handling 210, 210 post-operative nausea and vomiting 134 pressure ulcers 211, 946–52, *949–50* risk management 2 arterial blood sampling 529 blood cultures 536 colonoscopy 581 endoscopy 580 lumbar puncture 544 medicines administration 687 oxygen therapy 435 specimen collection 511 tracheostomy care 468 venepuncture 516 X-rays 586 RNIB Šee It Right 128 Roberts catheters 148, 148 Robinson's drain 836, 837 robotic surgery 817, 818 rofecoxib 369 role, patient's, assessment 16 roller clamps 750, 751, 752 Roman Catholics, care after death 410 Rome Criteria, constipation 177 Roper's Activities of Daily Living 10 rotavirus 82 routes of drug administration 697, 697 Royal College of Psychiatrists 128 Royal College of Speech and Language Therapists 128 rubella 82 Rusch speaking valve 472, 473 Ryle's tube **836** SABRE reporting system 310, 321 sacral nerves 655 sacral plexus 655 The Safe and Secure Handling of Medicines: A Team Approach (Duthie Report, 2005) 682, 687–8 SAGE and THYME model 109, 109-10 St John's wort, drug interactions 685 salicylates 644 saline, normal see sodium chloride, 0.9% solution saliva 353 antimicrobial drug monitoring 540

Salmonella infections 82, 174 Saltair No-roma 191 Saltair solution 193 satiety, early 274 Savene see dexrazoxane Saving Lives toolkit 60 SBAR (Situation-Background-Assessment-Recommendation) tool 596, 598 scabies 55, 82 scales, weighing 269-70 scar formation 937 scarlet fever 82 scavenging system, anaesthetic gases 820 sciatica, positioning during surgery and 819 sciatic nerve block 389 sclera 341, 341 scooping method, resheathing needles 723, scotoma 342 Scotts catheter 147  $scrubbing \ up \ see \ surgical \ scrub$ scrub nurse 816, 825 handover in PACU, procedure guideline 827 in neurological impairment 233 see also chair; sitting position seating cushion, lower limb amputees 247 SecurAcath 865, 869, 901 removal 903, 903 sedation aggressive patients 120, 121 chest drain insertion 457, 458 complicating epidural/intrathecal analgesia **384,** 385, **386** conscious, for endoscopy 580, 581 critically ill patients 221 in delirium 122 segmentation, intestinal 140-1 Seldinger chest drain 456 Seldinger technique, modi ed, PICC insertion procedure guideline 897-900, 900 selective serotonin reuptake inhibitors (SSRIs) 117, 117 self-administration of medicines 687-90, 688 patient assessment form 689 procedure guideline 688-9 self-assessment, patient 13 self concept, assessment 16 self-esteem, assessment 16 self-in ating resuscitation bag 493-4, 494 self-monitoring of blood glucose (SMBG) 648 semen 547 collection 547-50 methods 548 patient preparation 549 rationale 547-8 cryopreservation 548 semi-circular canals 350, 350 semi-lunar valves 487 semi-permeable lms, wound management 940 senna **178,** 178–9 sensory function, assessment 658, 664 sensory inattention 235 sensory loss, patient positioning 211, 231 sepsis blood cultures 536 contraindicating spinal analgesia 379 CVAD-related see central venous access device (CVAD)-related infections pulse monitoring 602 transfusion-associated 321 see also infection(s) septicaemia 902 Serious Adverse Blood Reactions and Events (SABRE) reporting system 310, 321

serious adverse event, transfusion-related 310 serious adverse reaction, transfusion-related Serious Hazards of Transfusion (SHOT) scheme 303, 303, 321 serological testing 511 seromas, surgical site 853 serotonin-norepinephrine reuptake inhibitors (SNRI) 117, 117 sertraline 117 serum see plasma severe acute respiratory syndrome (SARS) 82, Sexual Dysfunction Association 199 sexual function, stoma patients 198 sexuality, assessment 16 shampooing, hair 334, 339-40 sharps bins (containers) 59, 89, 89 sharps disposal 89, 90, 91, 516 sharps injuries see inoculation injuries shaving deceased patients 417 facial, male patients 339 peripheral cannulation site 880-1 Shaw silver laryngectomy tube 473, 474 Shigella infections 82 Shiley laryngectomy tube 473, 474 Shiley tracheostomy tubes cu ed 470, 470-1 cu ess 470, 471 fenestrated cu ed 470, 471 fenestrated cu ess 470, 471 shingles 82 shivering 636 post-operative 829, 832 shock blood pressure measurement 613 complicating paracentesis 401 venepuncture in 518 shoes see footwear shopping, prior to discharge 42 SHOT (Serious Hazards of Transfusion) scheme 303, 303, 321 showering, pre-operative 812 side-e ects drug see adverse drug reactions treatment, assessment 16 side-lying position 215-16, 216 lumbar puncture 545, 546 minimizing work of breathing 228, 229 neurological patients 234, 234 patient with articial airway 224 procedure guideline 215–16 sitting up from, procedure guideline 216–17, unconscious patients 224 unilateral lung disease 226 ventilation/perfusion matching 225, 226, 226 sight 342 Sikh Educational and Cultural Association 412 care after death 412, 415 washing and personal hygiene 336 silastic laryngectomy tube 473, 474 silicone catheters 148 silicone elastomer-coated catheters 148 silicone enteral feeding tubes 279 silver alloy-coated catheters 149 silver laryngectomy tubes 473, 474 silver toxicity 149 silver tracheostomy tubes 471-2, 472 Simpson, James 814 Single Assessment Process (SAP) 38 single checking, medicines 686-7 single-occupancy rooms dying patients 403

protective isolation 86, 87-8

source isolation 80, 83–5

arti cial 353, 356



		1114011
1 1 (CA) 1 407 000 001 004	11	
sinoatrial (SA) node 487, 600, 601, 604	types and design 912, 912	competencies 511
sinus arrhythmia 600 sinus rhythm 600	urokinase instillation 874	consent 511
sip feeds 273	skin turgor 257	CSF 541-7
siphonage 753	sleep, assessment 15 sliding sheets 213	documentation 511 equipment 511, <i>512</i>
sitting position	slipper bedpan 141	faeces 571–3
lower limb amputees 247, 248	procedure guideline 142–3	good practice <b>510,</b> 513
lumbar puncture 545	sloughy wounds 944	pleural uid 578–9
minimizing work of breathing <b>228</b> , <i>229</i>	small intestine 139, 140–1	respiratory secretions 573–8
problem solving 220	absorption of nutrients 266–7	risk management 511
in respiratory compromise 227	smell see odour	semen 547–50
respiratory examination 25	smoking	swabs 557-65
on side of bed, from lying down 216–17, <i>217</i>	assessment 14, 791	timing 513
standing from <i>218</i> , 218–19	cessation advice 434, 629, 791	urine 565–71
ventilation/perfusion matching 225, 226, 226	oxygen therapy and 440	specimens
sitting up in bed 214–15, <i>215</i>	Snellen chart 659	containers 511, <i>512</i> , 513
procedure guideline 214–15	soap 335-6	hazardous 513
Situation-Background-Assessment-	dispensers 59	labelling 513–14
Recommendation (SBAR) tool 596,	for hand washing 59, 61	methods of examination 510–11
598	for surgical scrub 70	request forms 513
situs invs 607	social history 791	safe handling 512–13
skin 332–3	social services 38, 40, 42	selection 513
ageing 333	SOCRATES pain assessment framework 364	storage 514
anatomy <i>332</i> , 332–3, 719, 936 assessment <b>15,</b> 333	sodium	transportation 511, 514, <b>514</b>
damaged, hand hygiene and 61, 70	in bodily uids 254	spectacles cleaning 338, 343
frail and papery <b>334</b>	dietary restriction, ascites 398 membrane transport 254	eye protection for sta wearing 60
functions 332	serum <b>257</b> , <b>535</b> , <b>811</b>	surgical patients 813
inspection 25, 29, 31, 32, 33, 952	tubular reabsorption 640–1, <i>641</i>	speculum, vaginal 551, 553
marking for surgery 806	sodium bicarbonate	speech 125
redness 334	CPR 497	communication using 101
scrapings 562	mouthrinse 356	evaluation, Glasgow Coma Scale <b>661</b> , 661–2
swab sampling 562	sodium chloride, 0.9% solution (normal saline)	production 98, 98
temperature 634, 634	bladder irrigation 162	speech and language therapists (SLT) 125,
skin barrier products	extravasation injury management 777-8	126, 278
incontinence 142	ush, intravenous injections 748	speech impairments 124-5
stoma care 193	humidi cation 474	communicating with people with 101, 126-7
wound management 940	maintaining VAD patency 866	speech perception test 351
skin care 333	mouthrinses 356	speed shock 780-1
assessment 211	nasopharyngeal sampling 576	spermatozoa 547
diarrhoea 174	subcutaneous infusion 733	sphygmomanometers 613, 614-15
incontinence 142, 333	tracheostomy suctioning 477, 478	aneroid 614
soap/emollients 335–6	wound cleaning 941, 956	automated oscillometric 613, 614–15
speci c considerations 334	sodium/potassium pump 254, <b>255</b>	cu s 615, <b>615</b> , 616
stoma site 191, <b>193</b>	soft tissue changes	manual 614, 615
when using splints 235  see also pressure area care	limiting movement 211	procedure guideline 616–17
skin cleaning/preparation	neurological patients 232 SOLER acronym 100	mercury 614
blood cultures 537	solutes	post-anaesthetic recovery 828 spillages
intramuscular injections 741, 742	in bodily uids 254	blood <b>523</b>
lumbar puncture 544	transport and movement 254, <b>255</b>	source isolation rooms 82
peripheral cannulation <i>880</i> , 880–1, 882	solution administration sets 750	spinal anaesthesia/analgesia 376, 543
pre-operative 805–6, <b>806</b>	changing 748	see also epidural analgesia; intrathecal
stoma site 191	sore mouth, dietary modi cation 274	analgesia
subcutaneous injections 731, 732	source isolation 80–6	spinal blocks (intrathecal central nerve blocks)
surgical site 820	attending to patient in 80–3	377-8, 388-91, <b>389</b>
VAD insertion site 864	cleaning room 83	spinal brace 237
venepuncture 516, 520, <i>521</i>	de ned <b>51</b>	spinal cord 235
skin clips see clips, skin	discharge from 83	anatomy 376, 377, 653, 655
skin closure strips, adhesive 955	entering room, procedure guideline 84–5	lumbar puncture 542, <i>542</i>
skin colour, assessment 624	facilities required 80	pain processing 361
skinfold thickness 268	leaving room, procedure guideline 85	spinal cord compression (SCC) 235–46
skin grafts 961–2	prioritization tool 81–2	clinical presentation 236
skin preparation <i>see</i> skin cleaning/preparation skin reactions	procedure guidelines 83–6	metastatic (MSCC) 236
subcutaneous drug infusions 739	rationale 80	moving and positioning 235–46
topical medications 704	room preparation, procedure guideline 83–4 transporting patients, procedure guideline	complications 245–6 equipment 237
skin-tunnelled (central venous) catheters <b>862</b> ,	86	problem solving <b>244–5</b>
911, 911–15	spacer devices 708–9, <i>709</i>	procedure guidelines 237–43
discharge home with <i>in situ</i> 874–5, <b>875</b>	procedure guideline 710	pain management 237, <b>244</b>
dressings 914	spasticity 231, 232	primary/benign 236
indications 911	Speakability 128	principles of care 236–7
insertion methods 911	speaking valves 472, 473	stable 236
removal	special medicines 680	unstable 236
methods 911-12	specimen collection 510–79	spinal cord injuries (SCI) 235-46
problem solving <b>914</b>	blood <i>see</i> blood sampling	assessment and recording tools 237
procedure guideline 912–14	cervical uterine smear 550–7	bowel management 187, 188
tip position 911, 911	communication 513	complete 236

**(** 

bind 993 24 December 2014 5:07 PM

spinal cord injuries (SCI) (continued) incomplete 236 moving and positioning 235-46 complications 245–6 equipment 237 problem solving 244-5 procedure guidelines 237-43 traumatic 235-6 spinal cord tumours 236 spinal instability 236 braces and hard collars 237, 237 moving and positioning 214, 236-46, 239 complications 245-6 equipment 237 problem solving 244-5 procedure guidelines 237–43 spinal cord compression with 236 spinal needles 544, 721, 721 spinal nerves 376, 377, 378, 653 anterior (ventral) root 376, 378 dermatomes 378 external anatomy 655posterior (dorsaľ) root 376, 378 spinal shock 235, 245 degenerative conditions 236 stable 211, 236 unstable *see* spinal instability spiritual beliefs, assessment **16** spiritual care 408, 415-16 spirogram 622 spirometers 631 spironolactone 398 spleen, examination 33 splints neurological patients 232–3, *234* skin care 235 unconscious patients 223, 223 bacterial 52-4 fungal 54 spring coil piston infusion devices 756 Sprotte needle 721 sputum 573 aspiration via endotracheal tube 573, 574sampling 573, 574, 629 procedure guideline 574-5 sputum pot 512 stadiometer 269, 270 Standard Operating Procedures (SOPs) 682 standard precautions 50, **50**, 58 handling specimens 512–13 see also universal precautions Standards for Medicines Management (NMC) 676, 682, 686 standard wire gauge (swg) 878 standing position assistance with moving to 218, 218-19 minimizing work of breathing **228**, *229*Staphylococcus aureus 57–8 meticillin-resistant see meticillin-resistant Staphylococcus aureus vancomycin-resistant 540 Starling's law of the heart 613 Statlocks 864-5, 908, 908 stem cell transplantation, haemopoietic 303 sterculia 177-8 sterile eld, operating theatre 819, 820, 826 sternal rub, neurological assessment 657 steroids see corticosteroids stethoscope 20, 21, 21 blood pressure measurement 615 heart rate assessment 602, 603 post-anaesthetic recovery 828 stitches see sutures stockings, antiembolic see antiembolic stockings

Stockley's Drug Interactions 781

bind 994

stoma(s) body image 198 complications 199 deceased patients 417 deodorants 191, 193 diet 197, 198 measuring uid output 264 observational index 199, 200-1 plug systems 191 post-operative function 197-8 preventing odour 191, 198 sexual function and 198 siting 192-3 procedure guideline 193-4 types 189-90 see also colostomy; gastrostomy; ileostomy; urostomy stoma appliances 191 bag change, procedure guideline 195 obtaining supplies 199 one- and two-piece systems 191 post-operative period 197 pouches 191, 192 selection 191, 192, 197 size 191 stoma bridges or rods 190, 190 removal, procedure guideline 196, *196* stoma button, laryngectomy 473, *474* stoma care 189-201 discharge planning 198–9, 199 education 194-5 equipment 191-3, 193 indications 191 post-operative 197-8 pre-operative 192-5 procedure guidelines 195–6 products **193** solutions 191 stomach 579 Stomahesive products 193 stools see faeces stool softeners 177, 178, 178 stopcocks 752 storage controlled drugs 691, **691, 692** medicines 681–2 Streptococcus pyogenes 82 stress, assessment 15-16 stroke 232, 601 see also aphasia Stroke Association 128 stroke volume (SV) 599, 611 stump pain 248 wound breakdown **248**, 249 stump boards 247, 247, 248 subarachnoid analgesia see intrathecal analgesia subarachnoid space 376, 377, 377, 542 subclavian vein 863, 864 catheterization 904 subcutaneous analgesia 368 subcutaneous infusions 733-9 complications 739 equipment 734 uids (hypodermoclysis) 733 procedure guideline 734–6 medications 733–4 problem solving 739 procedure guideline 736-9 syringe pump volumes **739** monitoring 739 sites 734 subcutaneous (SC) injections 731-3 complications 733 needles 720-1, 731 procedure guideline 732–3 sites 731, 731

subcutaneous layer 332, 333, 936 subdural space 377, 542 Subjective Global Assessment (SGA) 268, 272 patient-generated (PG-SGA) 268, 272 sublingual analgesia 368 sublingual tablets **697**, 698 suction chest drainage systems 460, 461, 466 endotracheal see endotracheal suctioning equipment, CPR 495, 495, 501 post-anaesthetic recovery 828, 830 tracheostomy patients 469 suction catheters CPR 495, 495 tracheostomy 477, 477, 478 suction drains, surgical 836, 837 changing vacuum bottle, procedure guideline 839-40 vacuum failure 850 suction unit, operating theatre 820, 822 sudden cardiac death 488 suicidal ideation 118 suicide, assisted 405 summarizing 102 super cial temporal artery, pulse point 599 superior vena cava (SVC) 863, 864 CVAD catheter tip position 867–8 thrombosis 902 supine position abdominal examination 32 cardiovascular examination 28 neurological patients 233, 234 patient with articial airway 222-3 procedure guideline 213–14 sitting up from 216–17, *217* unconscious patients 222-3, 223 supplementary prescribing 679-80 supportive care *see* psychological support suppositories 183–5, 706 indications 183 methods of administration 183-4 procedure guideline 184-5 types available 184 supraclavicular lymph nodes, inspection 32 supraorbital pressure, neurological assessment suprapubic catheterization 155 SurePath 554 surgery autologous blood donation/cell salvage 306 consent for 798-9 death within 24 hours of 419 extravasation injuries 774 hypothermia risk 635-6 minimally invasive 817, 817 plastic 961-2, 962 poor technique 939 see also intraoperative care; post-operative care; pre-operative care surgical drains see drains, surgical surgical history 791 surgical pre-assessment see pre-operative assessment Surgical Safety Checklist, WHO 799, 814, 815, 816, 825 surgical scrub 59, 819-20, 820 procedure guideline 69-70 surgical site hair removal 806, 806 post-anaesthesia care 830 pre-operative marking 806 skin cleaning 820 wound complications 852-3 surgical site infections (SSI) 852 surgical team 816, *816*, 817 surgical wounds 851–3, 954–61 closure methods 851 complications 851, 852-3



		muon
dressings 825, <i>826</i> , 851	crushing or breaking 697, 699–700	surgical patients 800-4, 854-5
see also drains, surgical	storage 682	see also antiembolic stockings
Surviving Sepsis Campaign 536	tablet splitters 699, 699	thrombosis
sustained-release tablets 698	tachycardia 600	cardiopulmonary arrest 488
sutures	post-operative <b>832</b> , 835	PICC-related 902
continuous 955	transfusion reactions <b>319</b> , 321–2	VAD occlusion 865, 865, 866–7
interrupted <b>955</b> removal 960	tachypnoea 625	see also deep vein thrombosis; venous
procedure guideline 960	tamponade, cardiac 488 tampons 807	thromboembolism thyroid disorders 636
securing chest drains 455, 455, 459, <b>465</b> ,	tanpons 607 tape measure 269	thyroid function tests <b>795</b>
466	tapentadol 370	tidal volume (TV) 622, <b>623</b>
securing PICCs 901	tapeworms 572	Tieman-tipped catheters 148, 148
subcuticular 955	taps, for hand washing 59, 61	TILE mnemonic 210
suturing 954–60, <b>955</b>	Targinact 370	Tilley's forceps 469
common errors <b>956</b> competencies 954	tears 341	TIME principles, wound management <b>938</b> ,
indications 954	arti cial 714 TED stockings <i>see</i> antiembolic stockings	938–41 tissue(s)
procedure guideline 956–9, 958–9	teeth 352, 352	extravasation of vesicants into see
VADs 865	decay 353	extravasation
swabs <i>512</i> , 557–65	methods of cleaning 355, 355	factors a ecting wound healing 938, 938-9
documentation 565	Te on coated catheters 148	in Itration of solutions/medications into
ear 558, <i>558</i>	temazepam 691	<b>766,</b> 767
eye <i>see</i> eye swabbing indications 557	temperature (ambient)	oxygenation 432–4
nose 559–60, <i>560</i>	inspired gases 441 sensation, testing 664	tissue adhesive <b>955</b> T lymphocytes, inactivation in blood products
penis 560–1	storage of medicines 681–2	319–20
principles 557	wound healing and <b>939</b> , 941	toileting, assessment 14
procedure guidelines 558-65	temperature (body) 634-40	toilets, patients in isolation 80, 83
rectum 561–2	circadian variations 634, 637	tone see muscle tone
skin 562	core 634, 634, 637	tongue 352, <i>352</i>
storage and transportation 565 throat 563, <i>563</i>	de ned 634	tongue depressor 659
vaginal 564	factors a ecting 634 measurement <b>15,</b> 636–40	tooth <i>see</i> teeth toothbrushes <i>354</i> , 355
wound 564–5, 941	equipment 638	toothbrushing 357–8
swallowing 266, 266, 278	uid imbalances <b>257</b>	aids 354, 354
assessment 278	indications 636-7	patients unable to tolerate 360
swallowing di culties 277–8	methods 637	toothpaste 356
oral medications 698, <b>702</b>	problem solving 639	topical anaesthesia
see also dysphagia swallow re ex 658	procedure guideline 638–9 neurological patients 659, 663	eye drops 713 gastroscopy 580
Swedish nose 442, 442	regulation 634, 635	implanted port access 916, 917
swelling	skin 634, <i>634</i>	peripheral cannulation 879
extravasation site 770	venepuncture and 518	urinary catheterization 150–1
patient positioning and 211	see also fever; hyperthermia; hypothermia;	venepuncture 517
sympathetic nervous system 114, 599	pyrexia	see also local anaesthesia
syncope <i>see</i> fainting syphilis serology 543	temporal lobe 652, 654	topical drug administration 697, <b>697,</b> 702–4
syringe pumps/drivers 754, 754	tension pneumothorax <b>453</b> , 454, 488 terminal care 402	complications 704 dosage forms 702
advantages and disadvantages 754	see also end-of-life care	eye 712–16
ambulatory 756	testicular sperm extraction (TESE) 548	procedure guideline 703
anaesthesia 755	tetraplegia 245, <b>245</b>	topical negative pressure therapy (TNP) see
occlusion response 753	T-fasteners, removal 290–1, 291	negative pressure wound therapy
patient-controlled analgesia (PCA) 755, 755	theatre, operating see operating theatre	total body water 254, 267
siphonage 753 subcutaneous drug infusion 734, <i>739</i>	theatre gowns 806 therapeutic drug monitoring <b>685</b>	total lung capacity (TLC) 622, <b>623</b> total parenteral nutrition (TPN) see parenteral
problem solving 739	therapeutic relationships, trusting 372	nutrition
procedure guideline 736–9	thermometers 638	touch perception, testing 664
volumes 739	thermoregulation 634, 635	tourniquets 516
user errors 749	spinal cord lesions 245	peripheral cannulation 876, 881–2
syringes	thigh, blood pressure measurement	venepuncture 515–16, 519–20, 523
blood sampling from CVADs 526 CVAD rupture 865	614 Thinprep 554	towels, paper <i>see</i> paper towels toxicity, cardiopulmonary arrest 488
for injections 720, 721	thoracic nerves 655	toxicity, cardiopulifionary arrest 488 toxic shock syndrome (TSS) 807
intrathecal drug therapy 720	thoracocentesis 578–9	T-piece circuit 437, 438
nasopharyngeal sampling 575–6, <i>576</i>	thoracolumbar spinal instability	trace elements, parenteral nutrition 299, <b>301</b>
oral drug administration 700, 700	early mobilization in bed 243	trachea 229, 467, 468
pre- lled 497, 497, 720	log rolling 236, 242–3	palpation 25
subcutaneous drug infusions 734, 737 VAD occlusion 866–7	thorax see chest	tracheal dilators 469, 469
syrups 698	threadworms 561 thrills 27	tracheal suctioning <i>see</i> endotracheal suctioning
systematic reviews 3	throat swabs 563, <i>563</i>	tracheostomy 467–84
systemic vascular resistance (SVR) 611, 612	thrombocytopenia 304	competencies 468
systolic blood pressure 610, 612	thromboembolic deterrent stockings see	contraindications 468
measurement 614, <b>614</b> , <i>614</i> , 617	antiembolic stockings	documentation of care 484
tablet crushers 699, 699-700	thrombolytic agents, VAD occlusion 866–7,	dressing change 475–6
tablets 698, 698	867, 873, <b>874</b> thromboprophylaxis	procedure guideline 475–6, 476 dysphagia 278
administration via enteral feeding tube 297	patient information lea et 802	emergencies 222, 484, <b>484,</b> <i>485</i>
	r	

**(** 

**(** 

bind 995







bind 996

tracheostomy (continued) equipment 469-73 humidi cation 474 indications 467-8 location 467 moving and positioning 222–5 problem solving 224–5 procedure guidelines 222–3, 224 multidisciplinary support 473 oxygen masks 437, 474, 474 patient education 474-5 percutaneous 468 permanent 468, 468 problem solving **483–4** risk management 468 suctioning 476–9 complications 479 equipment 477, 477 indications 476 infection risk 476-7 method 477 procedure guideline 478-9 surgical 468 temporary 468, 468 see also laryngectomy tracheostomy box 469 tracheostomy tubes 469-72 changing 481-3 rst 481 problem solving 483-4 procedure guideline 481-3 changing inner cannula 479-80 procedure guideline 480 cleaning reusable 483 cu ed 470, 470-1, 471 cu ess 471 cu pressure manometer 469, 469 decannulation (removal) 471 decannulation plug (cap) 471, 472-3, 473 dislodgement 483 fenestrated 471, 471 metal 471-2, 472 occlusion 483 speaking valves 472, 473 Trachphone 474, 475 track and trigger systems 596 cardiac arrest prevention 492, 498 oxygen therapy 437 tramadol 369, 691 transactional model of communication 99, transcellular space 254 transcutaneous electrical nerve stimulation (TENS) 373, 373 transdermal analgesia 368 transdermal drug administration 704-5 procedure guideline 704–5 transdermal patches *704*, 704–5 disposal of used 705 transdermal systems, conventional 704 transfers to operating theatre 808 to PACU 827 post-cardiac arrest 501, 502 spinal instability 236 to/from operating table 820, 821, 824 see also manual handling; moving and positioning; transportation transfusion-associated circulatory overload (TACO) 304, 323 transfusion-associated graft-versus-host disease (TA-GVHD) 319-20 transfusion reactions 319, 321-3 delayed 323 febrile non-haemolytic 318, 323 initial management 322 major 322-3 observations 659 minor 321-2 oropharyngeal airway insertion 494, 495

monitoring for 318-19 pyrexia 318, 319, 321-2, 637 transfusion-related acute lung injury (TRALI) transfusion-related immunomodulation 321 transjugular liver biopsy 584 translation services 104 transmissible spongiform encephalopathies (TSEs) 55-6, 320-1 transmission-based precautions 51 see also source isolation transmission of infectious agents, modes 57 transportation controlled drugs 693 infected patients, procedure guideline 86 specimens 511, 514, **514**, 565 trapezium squeeze, neurological assessment trauma epidural analgesia 379 spinal cord injuries 235-6 tremor, apping 25, 32 Trendelenburg position CVC insertion 904, 905, 905, 906 CVC removal 910 intraoperative care 819 tricuspid valve 487 tricyclic antidepressants (TCAs) 117, 117 pain management **367** trigeminal nerve (V) **656** Trocar chest drainage tubes 456 trochlear nerve (IV) 656 Tru-Cut needle 584 tuberculosis (TB) CPR 491 pleural uid sampling 578 source isolation 80, 82, 85 sputum sampling 573 tubular reabsorption 640–1, *641* tubular secretion 641, 641 tunica adventitia 515, 862, 863 tunica intima 515, 862, 863 tunica media 515, 862, 863 tuning fork test 351 Tuohy needle 380 Turbohaler 708, 709 T wave 604, 605 twiddler's syndrome 918 two-handed technique, peripheral cannulation tympanic membrane 99, 99, 350 tympanic membrane thermometers 637, 638, 638 problem solving 639 procedure guideline 638–9 tympanometry **351** typhoid fever 82 tyramine-containing foods 685-6 ulna length, height estimation from 269, 270, ulnar artery cannulation 920 ultrasound arterial assessment 920 chest drain insertion 455 CVC insertion 904, 906, 907 liver biopsy guidance 584 vein localization 893, 893, 894, 898 umbilicus, position 31, 31 unconscious patients blood transfusion 317, 318 mouth care 355, 355 moving and positioning 221-5, 223 factors to consider 221 problem solving 224-5 procedure guidelines 222-3, 224

physiological changes 221 see also consciousness underinfusion 780 complications 750 monitoring 780 undertakers 420 Union of Liberal and Progressive Synagogues universal precautions 50 handling specimens 512-13 tracheal suctioning 476–7 see also standard precautions unlicensed medicines 680, **681** unmyelinated nerve bres 376 upper limb amputation *246*, 248 super cial veins 514, 514-15, 894 venous access 514–15, 863, *863*, 876 see also hand(s) upper motor neurons (UMNs) 235 urea, plasma (or serum) **257, 535, 811** ureterostomy, cutaneous 171 ureters 139 urethra 139, 582-3 di culty in visualizing ori ce 158 mucosal trauma/irritation, catheterized patients **157, 161** urethral catheterization see urinary catheterization urethral meatus cleaning, catheterized male patients 160 crusting, catheterized patients 161 urinals/urine bottles measuring urine output 262 patients in isolation 80 urinalysis 565, 640-6 dipstick tests see urine dipstick (reagent) tests drugs a ecting results 644 indications 642-3 methods 643-4 pre-operative 795 procedure guideline 644-5, 645 timed 644 urinary catheterization 147-60 anaesthetic lubricating gel 150-1 aseptic technique 78 bedbathing 338 competencies 147 complications 160, **161** drainage bags see urine drainage bags equipment 147–50 indications 147 intermittent self-see intermittent selfcatheterization measuring urine output 261 post-operative 853 problem solving 157–8 procedure guidelines 151–4, 156–7, 158–9 suprapubic 155 urinary catheters 147-9 antibiotic-impregnated 149 -associated infections see catheterassociated urinary tract infections bags see urine drainage bags balloon size 147 encrustations and blockages 161 intermittent self-catheterization 155-6 leakage around 161, 164 length 148 materials 148-9 removal, procedure guideline 159 selection 147 size 148 three-way (for irrigation) 147, 147, 160-2 tip design 148, 148 types 147, 147



24 December 2014 5:07 PM



partial withdrawal (PWO) 527, 866-7, 867



with urometers 261 valves 150 urinary diversions, surgical 170-2 continent 170, 171, 171-2 procedure guideline 171-2 self-catheterization 171, 171-2 incontinent 170, 171, 171 indications 170 urinary drainage bags see urine drainage bags urinary elimination 138-9, 141-72 altered 144-72 anatomy and physiology 138-9, 139 assisting normal 141–2 equipment 141, *141* procedure guidelines 142–4 moving/positioning patients and 220 urinary stulas, catheterized patients **161** urinary incontinence 144–6 penile sheaths 144-6 skin care 142 see also incontinence urinary retention catheterized patients 161 epidural/intrathecal analgesia 385, 386 post-operative 853 urinary tract 138-9, 139 urinary tract infections (UTIs) 641 catheter-associated see catheter-associated urinary tract infections complicating cystoscopy 583 dipstick tests 644 nephrostomy tube patients 167 predisposing factors 641, 642 symptoms 57 urine sampling 565-71 urinary tract obstruction 166 urine colour 641, 643 debris 643 elimination 138-9 formation 640-1, 641 leakage around catheter 161, 164 light microscopy 643-4 observations 643, 643 odour 641, **643** osmolarity **257** patients in isolation 80 specimen container 512 urine bottles see urinals/urine bottles urine dipstick (reagent) tests 643, 644, 646 factors a ecting results 643, 644 procedure guideline 644–5, *645* urine drainage bags *149*, 149–50 changing 149 emptying, procedure guideline 158 leg straps 150 nephrostomy tube, changing, procedure guideline 166-8 sizes and types 149-50, 150 with urometers 149, 150 urine output impaired catheterized patients 158, 161 nephrostomy tubes 168 post-operative 833, 853 monitoring bladder irrigation 165, 165 catheterized patients 149, 150, 261 nephrostomy tubes 166 non-catheterized patients 261-2 procedure guidelines 261-2 normal 256, 257 post-operative 853 urine pot 512 urine specimens 565–71, 642 24-hour collection 570 catheter (CSU) 568-9 equipment 512, 566

ileal conduit 569-70 indications 566 midstream (MSU) 566-8, 642 procedure guidelines 566-70 storage and transportation 570-1 timed collection 644 urine testing see urinalysis urobilinogen 643 urokinase 867, 869, 873, **874** urometers 149, 150, 261 urostomy 170, 171, *171*, 190 uid intake 198 post-operative function 197–8 pouches 191, *192*, **197** urine sampling from 569–70 see also stoma(s); urinary diversion **Urostomy Association 199** urticaria 321, 770 vaccines, storage 682 vacuum-assisted aspirates nasopharyngeal sampling 577, 577-8 via endotracheal tube 573, 574 vacuum blood collection systems blood cultures *517*, 536 sampling via CVADs 525 venepuncture 517, 517
VADs see vascular access devices vaginal drug administration 706–8 procedure guideline 706–8 vaginal speculum 551, 553 vaginal swabs high 553, 556, 564 low 564 procedure guideline 564 vagus nerve (X) 656 Valsalva manoeuvre chest drain removal 463, 464, 467 CVC insertion 904, 905 valuables, surgical patients 812 values, assessing patient's **16** valves, venous 515, 862 vancomycin 540 vaporizer 820 vascular access devices (VADs) 861–925 absent blood return 770, 771, 866-7, accidental disconnection 865 assessment tools 869, 870 blood culture specimen collection 536 catheter tip positioning 867–8, 868 cleaning insertion site 864 competencies 868, 868 complications 875, 876 consent to 868-9 damage and repair 865 decision-making tool 772-3 discharge home with in situ 874-5 dressings 864–5, 869 changing, procedure guideline 870–1 equipment 869 extension sets 751, 751 ushing (intermittent) 866, 866 patients at home 874-5 procedure guideline 872 implanted see implanted ports indications for use 864 infection prevention 864–5 infusion ow rates 752 maintaining a closed system 865 maintaining patency 865-7, 869 methods 866-7 procedure guideline 872 needleless connectors/injection caps 751, 751-2 occlusion 865-7 clot formation 865, 865, 866-7 management 866-7

precipitate formation 865, 865, 866 unblocking, procedure guideline 872-4, patient education 869-70, 875, 875 principles of care 864-8 securement devices 864-5, 869 skin care 334 types **862** see also central venous access devices; peripheral cannulas;  $speci\ c\ types\ of$ devices vascular dementia 123 vasospasm see arterial spasm; venous spasm vasovagal attack see fainting vastus lateralis injections 740, 741 VAT score 869, 870 vector transmission 57 veins anatomy 514, 514-15, 862-4 di culty locating a suitable 885 are reaction to infusions 767, 770 injuries, intravenous infusions 766 manual stabilization 520, 521, 877, 877 missed **523**, **885** palpation 515, *521* selection central cannulation 863-4, 864, 904 implanted ports 915 midline catheters 890, 893-4, 894 peripheral cannulation 863, 863, 875-6 PICCs 893-4, 894 venepuncture 514, 514-15, 518 vesicant drug administration 769 tapping 516, 520, 876–7 ultrasound localization 893, *893, 894,* 898 visual inspection 515 visualization devices 877, 877 venepuncture 514-24 aseptic technique 516 choice of vein 514, 514–15, 518 competencies 516 complications 523–4 de ned 514 equipment 516-17, 517, 518 haemostasis after 522, 523 improving venous access 515-16 indications 515 post-procedure care 522, 523 problem solving **522–3** procedure guideline 519–22, *521* risk management 516 safety of practitioner 516 skin preparation 516, 520, 521 speci c patient preparation 518 venous access blood transfusion 311 computed tomography 587 CPR 496, 500 decision-making tool 772–3 epidural/intrathecal analgesia 381 limited, problem solving **523** methods for improving 515–16, 876–7 parenteral nutrition 300 see also central venous access devices; peripheral cannulas; vascular access devices; venepuncture Venous Assessment Tool (VAT) 869, 870 venous return 613 venous spasm blood transfusion 318 intravenous infusions 752, 765 PICC removal 902 venepuncture 518, 523 venous thromboembolism (VTE) 800, 800 prophylaxis see thromboprophylaxis risk factors 800, 854







# venous thromboembolism (VTE) (continued) unconscious patients 221

see also deep vein thrombosis; pulmonary embolism

ventilated patients

moving and positioning 221, 222-5

problem solving 224-5

procedure guidelines 222-3, 224

oral care 355, **355** 

ventilation/perfusion matching 225-6, 226

ventilation

bag and mask 491, 491, 493-4, 494, 499 mechanical see mechanical ventilation mouth-to-facemask 491, 491, 493, 493

mouth-to-mouth 491

non-invasive (NIV) 446-7, 448, 449 pulmonary 432, 618-19, 619

ventilation/perfusion (V/Q) ratio 225

bene ts of CPAP 447

positioning to maximize 225-7, 226

problem solving 227

procedure guidelines 226-7

ventilator-associated pneumonia (VAP) 355

negative pressure 447 non-invasive 447

**PACU 828** 

positive pressure 447

venting needle method of powder preparation 724-5, 725

ventricular brillation (VF) 487, 601

de brillation 488, 490

drug therapy 497

ECG tracing 611 ventricular tachycardia (VT)

de brillation 488, 490

drug therapy 497

ECG tracing 611

pulseless 487

ventrogluteal intramuscular injection site 740,

Venturi-type oxygen masks 437, 437 verbal communication 101–2 verbal descriptor scales (VDS), pain 364

verbal orders, drug administration 680

verbal response, Ğlasgow Coma Scale 661, 661-2

vesicant drugs 768

antidotes 771-3

aspiration from tissues 773-4

competencies 769–70

de ned 767

extravasation 767-81

see also extravasation

informed consent 770

methods of administration 769

sequencing 769, 769

tissue damage mechanisms 767

VAD decision tool 772-3 vesicular breath sounds 24

Vessel Health Preservation (VHP) system

869

vestibular apparatus 350

vestibule, oral 352, 352

vestibulocochlear nerve (VIII) 656 vials (mainly multidose) 720, 720

equilibrium method of powder preparation

minimizing coring 724, 725 venting needle method of powder

preparation 724-5, 725

video uoroscopy, swallowing assessment 278

Vim-Silverman needle 584

vinca alkaloids 767, 768

violence 118-21

see also aggression; anger viral haemorrhagic fever 82

viral infections 54

diagnostic tests 511, 513

transfusion-transmitted 320

see also speci c infections

Virchow's triad 902

virulence 56

viruses 54

bloodborne, occupational exposure 88

identi cation 511

life cycle 54, 55

specimen handling 514

vision 342

visitors

protective isolation 86, 87, 88

see also family

visual acuity testing 658, 664

visual elds 342

testing 658

visual impairment 127, 342 Visual Infusion Phlebitis Scale (VIP) 879, 880

visual pathways 342, *342* vital capacity (VC) *622*, **623** 

vital signs

de ned 596

hand-held monitoring devices 596 neurological assessment 658-9, 663

see also blood pressure; pulse; respiratory assessment; temperature (body)

vitamin C (ascorbic acid) **644,** 937 vitamin K 275, **686** 

vitamins

dietary requirements 269

parenteral nutrition 299, 301

serum levels 268

supplements 275

vitreous humour 341

vocal cords (folds) 98, 98

impairment 125, 126-7

production 98, 98

volumetric infusion pumps 754, 754

ambulatory 756

parenteral nutrition 300

voluntary services, community care 39 vomiting 134–8 causes 134, **134** 

infection prevention and control  ${\bf 51,}\ 135$ 

nasogastric drainage tube insertion 135-8

procedure guideline 137-8

pathophysiology 134, 134 patient care, procedure guideline 135

see also nausea and vomiting

vomiting centre 134, 134 vulnerable adults

care after death 413

covert drug administration 698-9

pain assessment 363-4, 365

see also learning disabilities

walking, assisting patients with 219–20  $\,$ 

walking aids 219, 220

warfarin 455, **534, 686** warming blankets, operating theatre 825, 826

warming methods, hypothermia 640

washbowls 336

washcloths, prepackaged 336

colour coding system 90 containers (receptacles) 89, 90-1

de ned 89 waste management 89-92

equipment 59

regulations 58, 89

soiled linen 91-2 source isolation rooms 83, 84

drinking, immunocompromised patients 86

eye irrigation 343, 345

lling catheter balloons 147

hand washing 61, 70

intestinal absorption 141, 267

oral care 356

quality 58

total body 254, 267 transport and movement 254, 255

tubular reabsorption 641, 641

wound cleaning 941

see also uid(s) water bath blood warmers 311–12

water humidi cation chamber 438, 442, 448 Waterlow pressure ulcer risk assessment 950

WaterPik 355

water vapour 432

weakness, patient positioning 211, 234 wedding rings 61, 812

weighing adults 269–72

problem solving 272

procedure guideline 269–70, *271* scales 269–70

sick children 268

weight, body see bodyweight weight bearing, restrictions on 219 weight loss, percentage 267-8

wheelchairs

lower limb amputees 247, 247 patient positioning 217-18

wheeze 24

whispered voice test 351 WhisperFlo device 448

whistle-tipped catheters 148, 148 Whitacre needle 721

white blood cells count (WBC) 534, 794, 810 for transfusion 307

WHO see World Health Organization

will and testament, last 405

wind, stoma patients 198 winged infusion devices 879

blood culture samples 536, 537–8 subcutaneous infusions 734

venepuncture 516-17, 518

women see female patients wooden spatulas, cervical smears 551, 551,

work of breathing, positioning to minimize 227–8, **228**, *229*World Health Organization (WHO) 781

adverse drug reactions 686 analgesic ladder 366–7, *367* 

cervical uterine smear 551 oral assessment scale 356

Surgical Safety Checklist 799, 814, 815, 816, 825

worms, parasitic 55

worried patients 108–9, **109–10** wound(s) 936–46

acute 936

assessment 942-3, 943-4 breakdown, amputees 248, 249 chronic 936, 937

classi cation 936, 944 cleansing 941, 956

closure methods 955

colonization 941 contraction 937

debridement 938, 938-9

deceased patients 417 de ned 936

dehiscence 852 edge non-advancement 938, 941

haematoma 852

in ammation and infection 938, 941

moisture balance 938, 941





moving/positioning patients with 211, 220 open **334** re-epithelialization 937 surgical see surgical wounds suturing 954–60 swabs 564–5, 941 wound bed preparation (WBP) 938-41 TIME principles 938, 938-41 wound drains see drains, surgical wound dressings see dressings wound exudate 941 chronic excessive **939**, 941 specimen collection 557 wound healing 936–7 bacterial burden and 941 factors delaying 938, 939 haemostasis 936, 937 in ammatory phase 936–7, 937 maturation phase 937, 938 phases 936–7

by primary intention 936 proliferative phase 937, 937 by secondary intention 936 by tertiary intention 936 tissue factors a ecting **938**, 938–9 undernourished patients 268 wound infections 938, 941 amputees 249 nephrostomy tube site 166, 168 prioritizing isolation *81* suitable dressings **944** surgical site **852** wound management 935-65 choice of dressings 944 negative pressure therapy 962-5 plastic surgery 961–2, 962 pressure ulcers 952, 954 procedure guideline 945–6 TIME principles **938**, 938–41 useful websites 965

Wright peak ow meter 631 wristbands (namebands) blood transfusions 312, **318** surgical patients 799, **800**, 813 see also identi cation, patient wrong blood in tube (WBIT) 311

xerostomia see dry mouth X-rays 585-6 see also chest X-rays

Yankauer sucker 495, 495 Yates drains 836, 837 Yellow Card Scheme 680, 686

zopiclone **691**, **692** Zoroastrianism 421 Z-track technique, intramuscular injections

























